NATIONAL AERONAUTICS AND SPACE

APOLLO 11 ONBOARD VOICE TRANSCRIPTION (U)

> RECORDED ON THE COMMAND MODULE ONBOARD RECORDER DATA STORAGE EQUIPMENT (DSE)

> > August 1969

GROUP 4

DOWNGRADED AT 3 YEAR INTERVALS DECLASSIFIED AFTER 12 YEARS

NOTICE: This document may be exempt from public disclosure under the Freedom of Information Act (5 U.S.C. 552). Requests for its release to persons outside the U.S. Government should be handled under the provisions of

ws. INS-NER

XAS

NASA Policy Directive 1382.2. **AFT CENTER**

INDEXING DATA

Pa: 00.30



INTRODUCTION

This is the transcription of the Apollo 11 flightcrew communications as recorded on the command module (CM) data storage equipment (DSE), and subsequently transmitted (dumped) to Manned Space Flight Network stations. Magnetic tapes containing dumped voice and onboard-recorded ground elapsed time (GET) were forwarded to the NASA Manned Spacecraft Center, Houston, Texas. Transcription of these tapes was managed by David M. Goldenbaum, Test Division, Apollo Spacecraft Program Office, to whom questions regarding this document should be referred.

The Apollo 11 mission was flown July 16 to July 24, 1969.

Communicators in the text are identified as follows:

Command module:

CDR	Commander	Neil A. Armstrong
CMP	Command module pilot	Michael Collins
LMP	Lunar module pilot	Edwin E. Aldrin, Jr.
SC	Unidentifiable crewmember	·
MS	Multiple speakers (simult	taneous)

Mission Control Center:

CC Capsule communicator (CAP COMM)

In the text, a series of three dots (...) is used to designate those portions of the communications which could not be transcribed because of garbling. One dash (-) is used to indicate a speaker's pause or a self-interruption. Two dashes (--) are used to indicate an interruption by another speaker or a point at which a recording was abruptly terminated.



DAY 1

00 00 2	28 53	LMP	How are we doing on that time, anybody? Neil, are you sort of master of ceremonies on time, yet?
00 00 2	29 00	CDR	Well, I didn't
00 00 2	29 22	LMP	(Singing) Okay, your DRINKING WATER SUPPLY valve is ON.
00 00	29 27	CMP	How about this circuit configuration? GLYCOL RESERVOIR BYPASS valve OPEN?
00 00	29 33	CDR	(Cough) BYPASS is OPEN.
00 00	29 38	CMP	RESERVOIR OUT valve CLOSED?
00 00	29 40	CDR	OUT's CLOSED.
00 00	29 41	CMP	IN valve CLOSED?
00 00	29 42	CDR	IN's CLOSED.
00 00	29 43	CMP	ECS RADIATOR FLOW CONTROL, PRIMARY.
00 00	29 48	LMP	•••
00 00	29 51	CMP	Hey, Buzz?
00 00	29 52	LMP	Yes.
00 00	29 53	CMP	How would you like the camera?
00 00	29 55	LMP	Okay.
00 00	29 56	CMP	PRIMARY GLYCOL TO RADIATOR valve, NORMAL.
00 00	29 59	LMP	Why don't I leave the dark slide
00 00	30 01	CDR	Are we ready for that, you think? What's the time?
00 00	30 04	LMP	30 minutes
. 00 00	30 08	CDR	to NORMAL, and check the radiator.
00 00	30 13	CMP	It will take awhile, that's

00 00 30 1	.6 IMP	Okay, now, is that normal for the discharge pressure to zap down low and to do that? Do you think, Mike?
00 00 30 2	23 CMP	What's that? I'm sorry, I wasn't listening.
00 00 30 2	25 LMP	When Neil sends the GLYCOL RADIATORS to NORMAL, temporarily, it
00 00 30 3	31 CDR	It drops?
00 00 30 3	3 LMP	Yes.
00 00 30 3	4 CMP	The temperature done that?
00 00 30 3	5 CDR/LMP	No, the pressure.
00 00 30 3	6 смр	Yes, pressure - you might get a little drop in it, I don't really know, but it came back up.
00 00 30 3	8 LMP	Yes, it goes back up.
00 00 30 3	9 CMP	Alright, Buzz, here's one Hasselblad for you.
00 00 30 4	O CDR	Coming around the right-hand couch.
00 00 30 4	2 LMP	That seems okay.
00 00 30 4	4 CMP	Buzz?
00 00 30 4	5 LMP	Yes, just a second.
00 00 30 4	7 CMP	Okay. I'll just let go of it, Buzz; it will be hanging over here in the air. Coming up - it's occupying my couch.
00 00 31 0	3 LMP	Okay.
00 00 31 0	5 CMP	Just leave the dark slide with it?
00 00 31 0	8 LMP	Well, I thought about the dark slide or some- thing, and then I thought we might need it later for a magazine change; so, I left it with it.
00 00 31 2	5 CMP	Well, I know there's an orange dot on this somewhere.

00	00	32	05	LMP	That looks just a couple of degrees still above the -
00	00	32	19	CMP	Buzz, did you ever get that camera?
00	00	32	21	LMP	Yes.
00	00	32	23	CMP	Okay.
00	00	32	44	CDR	Now, look.
00	00	32	46	CMP	Yes, I guess it's 5 minutes after you do this before
00	00	32	55	IMP	It's coming down, but it's
00	00	32	56	CDR	Is it?
00	00	32	5 7	LMP	as I said before, that's -
00	00	33	06	CDR	It looks like that's about equal to the limit pressure.
00	00	33	07	CMP	Yes, they're about - they're just about the same now.
00	00	33	11	CDR	Not getting much out of the radiator.
00	00	33	18	CMP	Okay, Buzz, are you ready for 16 millimeter?
00	00	33	20	LMP	Yes. How about a bracket?
00	00	33	22	CMP	Let - Neil will give you the bracket.
00	00	33	40	CDR	And the bracket - bracket slide -
00	00	33	47	CMP	Okay, Buzz, I'm going to have to do something about your couch. You mind sliding over to mine?
00	00	33	52	LMP	No, that's fine.
00	00	33	54	CMP	Could you
00	00	33	55	LMP	Can you work on that strap?
00	00	33	56	CMP	Oh, yes, I will. Sure will. The - the one that your strut's off instrument panel.



	·
00 00 34 01 LMP	Yes
00 00 34 54 CMP	And your
00 00 35 09 CDR	That temperature's coming down a little bit now.
00 00 35 14 LMP	Yes.
00 00 35 41 LMP	Now, let's see. You got an 18 millimeter on here, right?
00 00 35 44 CMP	Yes.
00 00 35 46 LMP	So - Do I push the thing all the way up? Is that right?
00 00 35 50 CMP	Yes.
00 00 35 51 LMP	About with that white mark?
00 00 35 52 CMP	Yes, one's for the 18, and one's for the 75; I - I think just as long it looks like it's out and the window, that's the main thing.
00 00 36 40 CDR	Did you get a secondary radiator leak check?
00 00 36 43 LMP	Yes, we did that.
00 00 36 44 CDR	Okay. We're not hearing them, but we're Tananarive.
00 00 36 48 CMP	Are we on SIMPLEX A?
00 00 36 49 CDR	We're on SIMPLEX A.
00 00 36 51 LMP	We're on SIMPLEX A, but we're not due over Tanan- arive for another couple of seconds.
00 00 36 56 CDR	Okay.
00 00 36 58 CMP	What time is 36 something
00 00 37 00 LMP	Am I set up on VHF? Can you tell?
00 00 37 11 CMP	Yes, just a second. Just a second - Your MASTER is ON; your INTERCOM is ON; your VHF is ON; your PAD COMM is OFF; your S-BAND is ON; and you're in INTERCOM/PUSH-TO-TALK, so you're all squared away, except for maybe VOLUME dial.

00	00	37	29	LMP	Okay.
00	00	37	31	CDR	Now, Buzz, this item here at Canaries. LOS, 23:36; POTABLE WATER HEATER, MAIN A
00	00	37	38	LMP	Yes, I got that.
00	00	37	39	CDR	PCM BIT RATE, LOW
00	00	37	40	LMP	I got that.
00	00	37	41	CDR	You got all that, okay. Okay, when was the
00	00	37	44	LMP	And the purge check's complete, and I'm working my way down to ECS.
00	00	37	50	CDR	Okay.
00	00	37	51	CMP	I'm having a hell of a time maintaining my body position down here; I keep floating up.
00	00	37	56	LMP	Well, there's such a great tendency to - to try and put a little force want to stay there. Just forget about all that and go wherever you want.
00	00	38	11	CDR	Okay, I got the SYSTEMS TEST meter set up on 4-B and attitude
00	00	38	18	LMP	4-B, okay.
00	00	38	19	CMP	What are you reading?
00	00	38	20	CDR	I'm reading 3.50.
00	00	38	26	LMP	our attitude quantities
00	00	38	36	CC	Houston, Apollo 11.
00	00	38	41	CDR	Hello, Houston; Apollo 11.
00	00	38	46	CMP	OPTICS ZERO is OFF. I'm going to jettison the cover
00	00	38	50	CC	Apollo 11, Apollo 11; this is Houston through Tananarive. Over.

C	00	00	38	56	CDR	Hello, Houston; Apollo 11. Go ahead.
(00	00	39	03	LMP	Houston. Apollo 11, read you on VHF A SIMPLEX. How do you read? Over.
(00	00	39	09	CC	Roger, 11; this is Houston. We're reading you loud and fairly clearly. For your information, Tananarive radar shows you in a 103.0 by 103.0 orbit. Over.
C	00	00	39	24	LMP	Beautiful.
C	00	00	39	26	CC	We concur.
C	00	00	39	30	CDR	Well, we're just coming into the terminator, here
C	00	00	39	40	CMP	I jettisoned the optics; I hope they went. Did you see them go?
C	00	00	39	44	LMP	I heard a little something, but I
C	00	00	39	47	CMP	Don't want to miss that.
C	00	00	39	48	LMP	No.
C	00	00	39	55	CMP	Can't really tell here. I think I'm seeing the horizon - out there, but I'm far from being dark-adapted; it's hard to tell -
C	00	00	40	80	LMP	a double blind on this?
C	00	00	40	12	CMP	Yes. What were those Z-30 angles? 0.22, isn't it?
C	00	00	40	18	LMP	That's right, plus.
С	00	00	40	19	CMP	Sure's a big one, isn't it? Okay, well, I'm standing by to do this
О	0	00	40	28	LMP	Got A and B down.
0	00	00	40	32	CMP	IMU align. Unstow the optics handles. Anybody wants any of that claptrap out of R-1, now is the time to say it.
0	0	00	40	47	LMP	Give me that little circular job.

		·
00 00 40 52	CMP	Alright, I'll - I'll look for it, Buzz. Let me get these - optics handles. I guess I really didn't mean what I said right when I said it a little while Oh, I knew there was something messed up.
00 00 41 09	LMP	You say you had about 3-point-something volts up there?
00 00 41 12	CMP	Yes and on the
00 00 41 17	LMP	3.4?
00 00 41 19	CMP	3.45, something like that
00 00 41 20	LMP	Oh, that's - that's the minimum. 3.4, 4.1. And you can whip it over to 4-A, if
00 00 41 28	CMP	Okay, 4-A is 3.8. Okay.
00 00 41 38	LMP	No, 4-A.
00 00 41 41	CMP	4-A?
00 00 41 42	LMP	Yes.
00 00 41 43	CMP	And 3.8.
00 00 41 44	CC	Apollo 11, this is Houston. 1 minute to LOS Tananarive; AOS Carnarvon is at 52:15. Over.
00 00 41 53	CDR	Apollo 11, Roger.
00 00 41 56	LMP	52:15.
00 00 41 57	CDR	You want some of these lights down further, Mark - Mike?
00 00 42 04	CMP	Don't worry about it for the time being; I'm potting around with handholds right now, Neil
00 00 42 13	LMP	That battery compartment pressure, Mike, it ought to be less that 1.5. However, it says NA until first vent.
00 00 42 21	CMP	Okay.
00 00 42 22	LMP	It's greater than 1.5; that vent - vent -



					•
0	0 00	42	25	CMP	Well, we haven't even done it yet.
0	0 00	42	27	LMP	•••
0	0 00	42	28	CMP	Yes.
0	0 00	43	13	CDR	Man, we are in the dark, now.
0	0 00	43	25	CMP	You got any reading off that REPRESS 0_2 to be greater than $8 \dots$
0	0 00	43	37	LMP	We got - No, not quite that much. That's that crazy gage.
0	0 00	43	48	CDR	Okay, can I have the now?
0	0 00	43	53	IMP	Yes, you got it 50 degrees
0	0 00	44	06	CDR	here is your acid test.
0	0 00	44	10	CMP	Okay, what did he say 52 -
0	0 00	44	11	CDR	52 percent, about.
0	0 00	44	15	CMP	As I say, I can't see Let me know if you want me to - come back
0	0 00	44	52	CMP	It's - Menkent.
0	0 00	44	58	LMP	ball on that pad - it's maintaining about 39 degrees, Mike.
0	0 00	45	02	CMP	Yes, I noticed that. Before, it was maintaining less than that; it was abnormally low. I almost asked them about it during boost, and then I decided to heck with it. Damn, it'll be hard to see through these optics down a little bit. Okay, proceed to Menkent. There she goes - Menkent.
0	00	45	31	CMP	Menkent - God, what a star.
0	00	45	35	L M P	Nobody in their right
0	00 0	45	36	CMP	Menkent's good
0	00	45	37	LMP	nobody in their right mind would pick that one.



00 00 45 38 CMP - Menkent's a good star.

00 00 45 40 LMP Hey, I sure wish you'd get out that - that star chart.

00 00 45 45 CDR Can't see a thing, huh?

00 00 45 46 CMP No. It's in the --

00 00 45 48 CDR Did you look in the telescope?

00 00 45 49 CMP - in the sextant. Yes, but I can't see it in the telescope; in the sextant - I can't.

00 00 45 53 CDR Okay.

00 00 45 54 CMP I believe it's at the angle we have to mark on it.

00 00 46 06 LMP It's a little on the chilly side in the cabin. Would you like - -

00 00 46 08 CDR Feels comfortable to me.

00 00 46 09 LMP - - would you like it a little warmer, anybody?

00 00 46 10 CDR I don't think so; I think it's a little on the - -

00 00 46 13 LMP ...

00 00 46 16 CDR It sure doesn't look - sure doesn't feel like - Actually, it may be a little - it may be a little warm.

00 00 46 20 LMP Well, my - my feet are a little chilly; see, it's 47. Okay, 37 is --

00 00 46 26 CMP No, that's --

00 00 46 27 LMP -- is Nunki. What?

00 00 46 30 CMP Okay. Hey, Buzz?

00 00 46 31 LMP What?

00 00 46 32 CMP Did you write down any marks on 30 and on 37?

00 00 46 35 LMP I was going to mark on 37, and that's Nunki; 30 and 37?

00	00	46	39	CMP	Yes, sir.
00	00	46	43	LMP	30 -
00	00	46	45	CDR	I can see some stars. Well, maybe I
00	00	46	53	CMP	Okay, again, looking through the telescope, I'm absolutely unable to tell if it's Nunki, but I have it in the sextant - so let's mark on it.
00	00	47	18	CMP	you guys would appreciate doing this with old G&N men.
00	00	47	24	CDR	0.01.
00	00	47	26	CMP	0.01, alright Shoot, I forget, I think that's gray Gienah.
00	00	47	29	CDR	Cup of coffee around here later on when you get a little time.
00	00	47	34	LMP	You like that, Neil? You want us to record that star?
00	00	47	40	CMP	I got it, I got it; go ahead.
00	00	47	41	LMP	Let's see, what's tearing me up is we're going to ORB rate on this damn booster, and the rate is very evident.
00	00	47	48	CMP	Okay, Z torque is plus 0.152 instead of 150; I suppose that's close enough. Now then, you got those numbers written down, Buzz?
00	00	48	01	LMP	Copy.
00	00	48	02	CMP	Okay. Now I - I - If I remember right, I think you're just supposed to torque without further ado. We give them the time at which we torque. So, as soon as you got them written down, let me know and I'll proceed and you can mark the time.
00	00	48	13	L M P	I've got it.
00	00	48	14	CMP	Okay, here we go. Proceed - torque.
00	00	48	15	LMP	48:15.



		THE PARTY OF THE P
00 00 48 18	CMP	Okay, now I - I'm going to verify with the third star, and let's see what that star's going to be. Star number 34
00 00 48 34	LMP	Atria
00 00 48 35	CMP	is Atria. You might note that, Buzz, also. I think
00 00 48 39	LMP	34?
00 00 48 40	CMP	Yes, I think that's the third star; it'll say somewhere in that checklist. Proceed to Atria. Alright, if IMU is realigned, realign the GDC.
00 00 49 04	LM P	O.1 degree. Probably GDC's off a lot more than that.
00 00 49 12	CMP	Okay, and Atria is there in the sextant. Well, you know, it's not right in the middle of the sextant. Of course, I guess - I don't know what - Have you ever heard any rules on what constitutes a good third star check?
00 00 49 32	L M P	No, all you're really doing is seeing that you've got the right stars, it seems to me.
00 00 49 36	CMP	It's there, but it's not dab-smack in the middle of the sextant; it's off, I would guess - 0.02 or some crazy number like that. Alright, having done that, VERB 37, ENTER; ENTER, and I'm going OPTICS ZERO and MANUAL, and cranking up the flood-lights down here.
00 00 50 04	CMP	God, I'll tell you, the visibility through that telescope is a big disappointment.
00 00 50 10	LMP	It's
00 00 50 13	CMP	Okay, Buzz, got all that good stuff?
00 00 50 20	CDR	GDC's realigned, okay -
00 00 50 27	CMP	Reticle brightness I don't know anything about that Stow optics eyepieces, okay, that's in work.
00 00 50 35	CDR	And out there right now, Buzz?



00	00	50	46	LMP	Neil, I haven't been looking out - My eyes aren't very well adapted.
00	00	50	52	CDR	You got your light on.
00	00	50	59	CMP ·	Yes, look at those bright ones down here.
00	00	51	09	LMP	Lightning! Is that lightning out your window?
00	00	51	12	CDR	No, I haven't seen any lightning.
00	00	51	15	LMP	Hell, that must be lightning. Either that or it's the
00	00	51	19	CMP	You know, no matter how many times I put these optics eyepieces
00	00	51	23	CDR	I just saw something. Maybe it is the They said that Borman's could see it; they couldn't hear it, but they could see it alright -
00	00	51	30	LMP	Yes.
00	00	51	35	CMP	No matter how many times I put these optics eye- pieces in their box, it doesn't seem right.
00	00	51	45	CMP	0.01, God damn it! Now that's enough to piss a body off.
00	00	51	51	CDR	that time.
00	00	51	53	LMP	S-band noise.
00	00	51	57	CDR	We're about to get - 10 seconds until acquisition.
00	00	51	59	LMP	Okay.
00	00	52	02	CMP	Okay, and my optics eyepieces are stowed.
00	00	52	09	CDR	You want me to take your checklist, Mike, and kind of skim through it?
00	00	52	16	CMP	It says here, coming up on Carnarvon LOS at
00	01	04	44	CMP	Let - let me tell them about the TV

					•
00	01	04	47	CMP	Roger, Bruce. Thank you. We expect TV. We've got it all hooked up. We have not yet turned it on; we're ready to do that now.
00	01	05	02	CMP	Okay, you think we can do that?
00	Ol	05	04	LMP	That's fine with us.
00	oı	05	05	CDR	This one here?
00	Ol	05	17	LMP	Tell them that we've got nothing to do here but recheck it here for the next 20 minutes or so.
00	01	05	26	LMP	Okay. I'm ready to turn the TV on. Play with it flashlight hook it up
00	01	06	00	CDR	Want a? Mike?
00	Ol	06	01	LMP	No.
00	01	06	04	CMP	Yes, I'd love one, Neil; thank you. I just stuck it in my pocket.
00	01	06	15	CMP	Can I give you the wrapping back?
00	01	06	18	CDR	(Laughing) Now that is a problem, trying to find
00	01	06	21	CMP	It's a gooey one. Gooey when the paper doesn't want to come off, but thanks anyway.
00	01	06	54	LMP	What was you doing? (Laughter)
00	01	06	57	CMP	I don't know I almost lost it. I figured I'd really go along with the and put some of that ointment on - so slick that I rubbed my ring off (laughter).
00	01	07	08	LMP	Is that right?
00	01	07	09	CMP	Yes.
00	01	07	18	CMP	Have we got any daylight? I can't see outside at all.
00	01	07	22	CDR	Nothing yet,
00	01	07	26	LMP	How are you going to rig that up, Michael?

00 01 07 29	CMP	Well,	Buzz,	I'm	going	to	hold	it	out	that	hatch
		window	v.								

00 01 08 44	CDR	I can turn - turn it on FILL for a minute,	if you
		like. That's what we need to do. I think.	

00 01 09 21	LMP	Let's get into the Hasselblad get the re	ight
		settings on it.	

00 01 09 26 CMP Okay.

00 01 09 32 CDR Yes, that's all. That's the only one that's got a scanner converter. We've only got about 4 minutes, looks like.

					·
00	01	09	44	LMP	That must be doing something.
00	01	09	46	CMP	Yes.
00	01	09	47	CDR	How long
00	Ol	09	48	CMP	You got it on infinity for one thing; let me put it down here.
00	01	09	52	CDR	how long is it supposed to take to
00	01	09	53	CMP	?
00	Ol	09	54	CDR	No, no, it's the one with the
00	01	09	59	LMP	Okay, it's - it's working somewhat; it's just the question of not enough light in here when I get it.
00	01	10	06	CDR	Yes.
00	01	10	07	LMP	It's, I think, working okay.
00	01	10	10	CDR	We ought to be coming out into the daylight here in a little bit. Get it all shaped up?
00	01	10	22	I. M P	I think it's fine. Now the one thing I forget about this is this zoom.
00	01	10	30	CMP	Do we want to write on this what - what we're taking pictures of? 0.5 millimeter.
00	01	10	46	LMP	Who knows about zoom lenses? This lens goes from 12.5 millimeters to 75; I assume that's the same nomenclature as on a camera. Right, 75 is zoom
00	01	10	58	CDR	I would think so.
00	01	10	59	LMP	and 12.5 is wide angle. The only thing that confuses me is that it says for vehicle to vehicle - We want to be zoom on 12.5. I guess they just want to make sure you got the other vehicle in view. Probably telephoto.
00	01	11	15	CMP	Okay, well, then, I'll put the zoom on 12.5.
00	01	11	18	LMP	Okay. You didn't touch this lighting?



			CONTINUE
00 01 11	21	CMP	No, I didn't Minimum
00 01 11	29	LMP	I've got bright.
00 01 11	32	CMP	Focus, I'll put at infinity, and the f-stop for vehicle to vehicle is
00 01 11	58	CDR	Not much light in here.
00 01 12	02	CMP	f:2.8.
00 01 12	04	LMP	What?
00 01 12	09	CMP	Okay. I - I'll show what it looks like inside of the cabin.
00 01 12	27	LMP	Okay, this looks alright, I think.
00 01 12	30	CMP	Point that at Neil or point it at somebody who's in the light. Yes, we'll get it You want to see the monitor?
00 01 12	41	LMP	•••
00 01 12	43	CMP	Yes. You want to see the monitor?
00 01 12	49	CDR	Is this all ready to go; I'm going to put it back over here. It's over here under your stuff. Now, it seems to me if Buzz wants his camera to drift up, so what I ought to do is probably - Hey, Buzz.
00 01 13	02	LMP	Yes.
00 01 13	07	CDR	Hey, it seemed to stick pretty well if you stood it up on the - with the lens kind of pointing out. There are two pieces of Velcro over there.
00 01 13	14	LMP	Okay.
00 01 13	16	CDR	There are two pieces on the back of them
00 01 13	17	IMP	You think so, huh?
00 01 13	18	CDR	Yes, over, just a little up toward the
00 01 13	28	LMP	Now, It's rolling around, so I can start looking outside, upside down.

Day 1		CONFIDENTIAL	Page 17
00 01 13 53	CDR	I don't know, I think we'd almost be bette by looking at the monitor, Buzz.	r just
00 01 13 59	LMP	Yes, yes, but this way I think I'll know h know which way to move it.	ow to -
00 01 14 07	CDR	Are you going the right way for those hose looks to me like you ought to roll over th way.	
00 01 14 25	LMP	Hey, there's something. How's that window	?
00 01 14 37	CDR	When you get around there, Buzz, I'll give briefing (laughter). You just slid out of	
00 01 14 40	LMP	I was out of my	
00 01 14 57	CMP	Handkerchief or something	
00 01 14 59	LMP	Where do we have to go to get a tissue?	
00 01 15 02	CMP	All the way down to the	
00 01 15 04	CDR	How about - using a piece of cloth, like -	-
00 01 15 10	LMP	While I'm here, let me	
00 01 15 11	CMP	What - what - do you want a tissue for?	
00 01 15 14	CDR	Hey, that's a good idea. We can get rid o stuff	f that
00 01 15 16	LMP	•••	
00 01 15 17	CDR	that's a good idea; good head.	
00 01 15 22	LMP	Brilliant	
00 01 15 23	CDR	I got your checklist, Mike; you want it ba	ck?
00 01 15 27	C M P	Yes, I'll take it back, Neil - Thank you, put it here.	just
00 01 15 37	CMP	No, you got Buzz's checklist here. You ga Buzz's.	ve me
00 01 15 41	CDR	Excuse me.	



1 480		CONFIDENTIAL
00 01 15 44	CMP	I'd rather have my own.
00 01 15 47	LMP	How does the checklist look to you, Neil? You happy with it?
00 01 15 51	CDR	Yes, it looks fine to me.
00 01 15 53	LMP	Good.
00 01 15 56	CMP	I'll take your word for it, but the SPS and ECS and the EPS are now on
00 01 16 06	LMP	•••
00 01 16 07	CMP	Yes, I'll do that. Are you ready for me to hand you your light test?
00 01 16 16	LMP	No, one-handed snap I'm in the center now.
00 01 16 28	CMP	Okay, Buzz, the
00 01 16 29	LMP	Alright, I'll put yours on the left.
00 01 16 32	CMP	It doesn't matter, they're all good - far as I'm concerned, one's like another.
00 01 16 37	LMP	As a matter of fact, I'll put yours on the right.
00 01 16 38	CMP	Okay.
00 01 16 40	L M P	•••
00 01 16 43	CMP	This 16-millimeter camera, Buzz, with the 18-millimeter lens - you got it shoved all the way up toward the window. I think we can - on this bracket.
00 01 16 52	LMP	Yes.
00 01 16 53	CDR	Okay, that was correct. You - you were asking about that.
00 01 16 58	CMP	And you have 6 frames per second, and it's color; you got 15 minutes worth - 6 frames a second, f:8, infinity, 1/250th.
00 01 17 20	LMP	Okay. The only question is, how much do we want to indicate on that?

00	01	17	31	LMP	Outside of it - on the magazine?
00	01	17	36	CMP	Yes.
00	01	17	41	CDR .	How does zero g feel? Your head feel funny, any-body, or anything like that?
00	01	17	44	CMP	No, I don't know, it just feels like we're going around upside down.
00	01	17	46	LMP	I don't know - even feel that.
00	01	17	49	CDR	I feel the horizon coming up.
00	01	17	52	CMP	Oh, yes.
00	01	17	54	CDR	Buzz, are you ready to
00	01	17	55	CMP	90 degrees the wrong way
00	01	17	58	CDR	are you ready for this briefing? Buzz?
00	01	18	00	LMP	Yes, let me get this.
00	01	18	Ol	CDR	Oh! Okay.
00	01	18	04	CMP	Oh, yes, stand by for sunrise.
00	01	18	09	CDR	Say, we got the rookie with us; he hasn't seen so many of those.
00	01	18	23	CDR	(Laughter) Okay. 30 seconds.
00	01	18	30	CMP	Oh, no, there is a possibility.
00	01	18	33	CDR	We haven't got too many of them on this flight, so you might as well enjoy it while you can. Buzz, how are you doing?
00	01	18	42	LMP	Okay, go ahead and talk.
00	01	18	<i>ֈ</i> ት <i>ֈ</i> ት	CDR	Okay, I'd like to show this to you while I'm talking. It works like a camera. It has the - The f-stop control is right here, and you set it on f:22 which, of course, lets in the smallest amount of light, and that's a safety precaution. Now, later you'll probably find that you want to go away from f:22. Okay? Under zoom - Your zoom



control, can you see? The zoom is the middle one, and it's 12.5 millimeters on the middle one - See the 12.5 millimeters? That's the zoom.

00 01 19 18 LMP Yes.

00 01 19 19 CDR

Focus is on infinity. You ought to just leave that on infinity; no doubt about that. Now, the zoom, they may want you to zoom in on the horizon a little bit, or the land or whatever. I'd start out with a wide angle at 12.5, and I'd start out with this on f:22 just for protection against getting too much light in. In all likelihood, you'll have to change that a little bit.

00 01 19 46 LMP I think that - that's going to do it.

00 01 19 55 CDR Yes, that looks good. I don't see how that can miss.

00 01 19 57 CMP Jesus Christ, look at that horizon!

00 01 19 59 CDR Isn't that something?

00 01 20 00 CMP God damn, that's pretty; it's unreal.

00 01 20 08 CDR Get a picture of that.

00 01 20 10 CMP Ooh, sure, I will. I've lost a Hasselblad. ...

Has anybody seen a Hasselblad floating by? It couldn't have gone very far - big son of a gun like that.

00 01 20 40 CDR Now, what do we have - Is that all the -

00 01 20 44 CMP You had the switch down - inside. ... automatic light control features.

00 01 21 05 CMP Well, that pisses me off. Hasselblad gone. Find that mother before she or I ends the ... Everybody look for a floating Hasselblad. I see a pen floating loose down here, too. Is anybody missing a ballpoint pen?

00 01 21 17 LMP Got mine. Is it ballpoint, or is it ...?

00 01 21 23 CMP Yes, ballpoint. Here it is. I mean felt tip.

00 01 21 45	CMP	much embarrassed to say they've lost a Hassel- blad. I seem to be prone to that.
00 01 22 01	CDR	And we're about 7 minutes away, so we got about 7 minutes of practice time.
00 01 22 13	CMP	I've looked - I've looked everywhere over here for that Hasselblad, and I just don't see it.
00 01 22 21	LMP	You can go to your
00 01 22 24	CDR	It's too late for sunrise, anyway.
00 01 22 27	CMP	I know, but I'm worried about
00 01 22 28	LMP	But you want to get it before TLI.
00 01 22 30	CMP	I know it. That's what I'm worried about.
00 01 22 31	LMP	Neil, could you look around over there?
00 01 22 32	CDR	Yes, I'll look.
00 01 22 35	CMP	I don't know if we want to go through any wild contortions looking for it - Do we have to throw some other switches?
00 01 22 41	LMP	No, the switches are all thrown.
00 01 22 45	CMP	under you.
00 01 22 57	CMP	Buzz, you don't see the Hasselblad anywhere down below?
00 01 23 10	CMP	Let me go on a little expedition here. Has some-body?
00 01 23 18	LMP	I've looked already.
00 01 23 24	CMP	Ah! Here it is.
00 01 23 25	CDR	Find it?
00 01 23 26	CMP	Yes.
00 01 23 27	CDR	Beautiful.
00 01 23 28	CMP	It was floating in the aft bulkhead.

00 01 23 30	CDR	On your side?
00 01 23 34	CMP	I got a way on it - of keeping it.
00 Ol 24 17	CMP	I got a little horizon. Man, look at that!
00 01 24 21	LMP	Looks like what you have to do to this, is not hold it against the window, because it's going to pick up
00 01 24 27	CDR	How's the monitor, working okay for you? Anything I can do to help?
00 01 24 33	CMP	•••
00 01 24 46	CMP	I found a spot that really my window.
00 01 24 50	LMP	Yes, it looks like I got my
00 01 24 51	CMP	Trees and a forest down there; it looks like trees and a forest or something. Looks like snow and trees. Fantastic. I have no conception of where we're pointed or which way we're going or a crapping thing, but it's a beautiful low pressure cell out here.
00 01 25 10	LMP	Yes, go ahead and take a picture. Keep your down.
00 01 25 15	CMP	Beautiful low pressure.
00 01 25 16	LMP	Must be past Hawaii by now. 01:28 is AOS.
00 01 25 22		
00 01 25 22	CDR	Buzz, how's it going there, the monitor giving you good service?
00 01 25 25	CDR LMP	• • • • • • • • • • • • • • • • • • • •
-	LMP	good service?



00	01	26	00	CDR	I think you probably want sort of a wide angle
00	01	26	07	LMP	Yes, I think would be something
00	01	26	20	LMP	Well, if I take normal to the window, it's going to be,?
00	01	26	26	CDR	Yes, that would be pretty nice.
00	01	26	41	CDR	Getting a little of the rim there?
00	01	26	1414	CMP	To get a little more view, you have to move down - away from -
00	01	27	18	CDR	Now, how we doing checklist-wise? Let's make sure we don't screw up and forget
00	01	27	22	CMP	I'm working on the attitude reference check right now.
00	01	27	29	T W b	Now, do we need to do anything else to configure this for receiver?
00	01	27	32	CDR	No, far as I know it's all up to them.
00	01	27	50	LMP	Oh, shoot; they're going to - Let's see, they're going to have to send us up a TLI pad, TLI abort, and a P37 pad. They're all right here in this little book; don't forget to remind me of that.
00	01	28	02	CMP	Okay, that's good.
00	01	28	14	LMP	How do you think we can?
00	01	28	17	CDR	Yes, you can fold it flat; would that help you?
00	01	28	19	LMP	Yes.
00	01	28	20	CDR	That's pull - pull
00	01	28	28	CMP	See that, Buzz? You're a TV expert.
00	01	28	48	CMP	Now, the next big thing we got to do is, after the attitude reference check, is extend the docking probe. No big thing. Copy down a bunch of pads and then you got your RCS hotfire.
00	01	29	08	CMP	That booster, when that thing

					•
00	01	29	09	CC	Apollo 11, this is Houston through Guaymas. Over.
00	01	29	14	CDR	Roger, Houston. Reading you loud and clear.
00	01	29	16	CC	Reading you the same. Coming up on AOS Goldstone.
00	01	29	19	CDR	Roger.
00	01	29	21	CDR	It should be right now, Buzz.
00	01	29	27	L M P	Cecil B. De Aldrin is standing by for instructions.
00	01	29	32	CC	Houston. Roger.
00	01	29	40	CDR	Okay, and I got pads, need to extend the probe, and do an SM RCS hotfire.
00	01	29	49	CMP	That's right, that's the same way I read it. I don't know what this is, coming up.
00	01	29	53	CDR	When you - when you come up on this SECS LOGIC - and MSFN GO for pyro arm, don't forget to get an okay from them before you send the out.
00	01	30	09	LMP	Wow, I hope they get that; that's pretty.
00	01	30	11	CDR	With the sun glaring like it is, you're - you're correct on the f:22, I'm sure. It might be part of the
00	01	53	56	CC	and the launch - vehicle guidance are both looking to be in good shape. We estimate you have better than a 99-percent probability of a guidance cut-off on the launch vehicle. So, things are apparently holding in very well. For your information, MLA received approximately 1 minute of a usable TV picture; so, apparently the system is working. You're a little over a minute from LOS at Canary; AOS Tananarive is 2 hours 9 minutes and 18 seconds. Over.
00	01	54	34	CMP	Roger. We like those 99 numbers. Thank you.
00	01	54	38	CC	Roger. Out.
00	01	54	39	CDR	Okay.

					·
00	01	54	40	CMP	Now, let's see. We want to go to the suit circuit
00	01	54	44	LMP	Yes, I'll get the suit circuit if I can find that valve.
00	01	54	50	CMP	Okay, let's see, that's the EDS POWER, ON.
00	01	54	54	LMP	Oh, that thing is hard.
00	Ol	54	59	CMP	What - what do we want here
00	01	55	00	LMP	Suit's closed.
00	01	55	01	CMP	on that VERB 48?
00	Ol	55	10	CDR	Ready for EDS POWER, ON, you think?
00	01	55	13	CMP	EDS POWER, up and ON, yes.
00	01	55	17	CDR	Okay, it's ON.
00	01	55	20	CMP	EMS FUNCTION, OFF, verify.
00	01	55	22	CDR	EMS FUNCTION, OFF.
00	01	55	23	CMP	MODE, STANDBY - EMS MODE, STANDBY.
00	01	55	28	CDR	Okay, it's at STANDBY.
00	01	55	30	CMP	EMS FUNCTION, DELTA-V; set range VHF A.
00	01	55	32	CDR	Okay.
00	01	55	33	CMP	Set for 1586.8.
00	01	55	34	CDR	Okay.
00	01	55	38	CMP	Then go to NORMAL. Anybody know what we're doing with VERB 48 up there?
00	01	55	54	CMP	What are we supposed to be putting in there?
00	01	55	58	CDR	•••
00	01	56	80	LMP	I wonder what the hell that is?
00	01	56	22	CMP	Just verify you got a 3 there?



00	01	56	25	LMP	Ţ	guess	so,	that's	what	you	need.
----	----	----	----	-----	---	-------	-----	--------	------	-----	-------

00 01 57 24 CDR Yes.

^{00 01 56 56} CDR We don't want to do that.

^{00 01 56 57} LMP No.

					•
00	01	57	25	CMP	Now, let's see
00	01.	57	27	CDR	Minus 19.9.
00	01	57	29	CMP	That's alright - minus 0.1 to - can you write that one down?
00	01	57	34	CDR	It's real close.
00	01	57	37	CMP	Yes.
00	01	57	41	CDR	That's just about perfect.
00	01	57	44	LMP	Alright. EMS MODE, STANDBY.
00	01	57	48	CDR	STANDBY.
00	01	57	51	LMP	And EMS FUNCTION, DELTA-V, set. Set DELTA-V $_{\rm c}$. You got the number?
00	01	58	03	CMP	Yes. 10 4256.
00	Ol	58	10	CDR	4256? How about 4356?
00	01	58	16	LMP	That's right, 4356.
00	01	58	25	CDR	And how about ORDEAL? Does that go back, Buzz?
00	01	58	28	LMP	Yes.
00	01	58	35	CDR	I guess we got all of those -
00	01	58	49	CMP	Where did all those numbers come from?
00	01	58	54	CDR	Yes; much better.
00	01	58	57	CMP	They give us a new state vector?
00	01	59	00	CDR	Yes.
00	01	59	02	LMP	Yes, they did.
00	01	59	03	CDR	They did, yes.
00	01	59	04	CMP	No, that's VERB 66 apogee - perigee.
00	01	59	25	LMP	I'll just put a question mark here about - not show our ignorance.

					COTTIBLITIME
00	01	59	32	CMP	Well, looks like we're picking up a little. That sound reasonable? 1166?
00	01	59	40	CDR	the time, is that right?
00	01	59	41	ΓŴΙΡ	The S-IVB?
00	01	59	45	CMP	Yes, you add about 4 or 5 miles to your orbit - apogee - perigee.
00	01	59	49	CDR	Yes.
00	01	59	51	LMP	Yes, that's too much.
00	01	59	54	CDR	We're up to 6
00	02	00	00	LMP	That thing now, that may not be now; that may be at TLI.
00	02	00	18	LMP	I don't have any reason not to believe it.
00	02	00	21	CDR	No.
00	02	00	25	CMP	If it isn't any good, we'll need another one anyway, huh? So, there isn't any point in saving the other one.
00	02	00	32	CDR	Okay.
00	02	00	33	CMP	VERB 66.
00	02	00	39	CDR	Okay. 10 435.6.
00	02	00	52	LMP	10 435.6. Alright, go to EMS FUNCTION, DELTA-V.
00	02	01	00	CMP	DELTA-V.
00	02	01	01	LMP	GDC align is at - What's this "D"?
00	02	01	12	CDR	Huh?
00	02	01	13	CMP ·	That means
00	02	01	15	LMP	Oh.
00	02	01	16	CMP	Won't get them on S-band.
00	02	01	17	LMP	S what?



00	02	01	19	CMP	VHF.
00	02	01	20	LMP	Okay. A SIMPLEX, it should be on.
00	02	01	23	CMP	Set ORDEAL? Do something with it, anyway.
00	02	01	28	LMP	Let's see, ORDEAL is
00	02	01	29	CMP	What happened to that card that was here?
00	02	01	30	LMP	I already fired it.
00	02	01	32	CDR	What was that?
00	02	01	33	CMP	Um hum.
00	02	01	34	CDR	Saturn boost? This was a boost card.
00	02	01	38	LMP	Okay.
00	02	01	39	CMP	You can't have that.
00	02	01	42	LMP	You don't want that one, do you?
00	02	01	43	CMP	No.
00	02	01	44	LMP	Trade it - for a good one.
00	02	01	55	CMP	How about some IM pointing angles?
00	02	02	03	LMP	Okay, let's do one more. We're going first opportunity, you think?
00	02	02	22	CMP	Burn time is 05 plus 47.
00	02	02	24	CDR	Yes.
00	02	02	27	CMP	And emergency shutdown, Neil, is plus 10 seconds; 10 minus 40 on the DELTA- V_c , is that right?
00	02	02	32	LMP	Plus 6 seconds - plus 6.
00	02	02	39	CMP	And - no - no, I'm sure about that minus.
00	02	02	43	LMP	No, no, it's not; it's only
00	02	02	45	CMP	No, it's plus 6 seconds and V_{I} on the DSKY at G&N.

00	02	02	58	CDR	I think that's going to show up here, isn't it?
00	02	03	01	LMP	What?
00	02	03	03	CDR	TLI?
00	02	03	04	CMP	The roll?
00	02	03	05	CDR	Burn
00	02	03	06	CMP	They're in the damn flight plan; I don't think they're in the checklist.
00	02	03	27	LMP	Alright. You got ORDEAL set in some way?
00	02	03	30	CDR	ORDEAL is okay.
00	02	03	33	LMP	Well, do you want to get ahead on a few things?
00	02	03	38	CDR	Well, give me an example.
00	02	03	44	LMP	We don't need the sequence pyro arm yet, huh?
00	02	03	47	CDR	No. Don't want to do that until -
00	02	03	52	LMP	TRANS CONTROL POWER, ON?
00	02	03	54	CDR	It's ON.
00	02	03	55	LMP	ROT CONTROL POWER, NORMAL, two of them, AC/DC?
00	02	03	58	CDR	There you go.
00	02	03	59	LMP	DIRECT, two, MAIN A/MAIN B?
00	02	04	04	CDR	Okay.
00	02	04	12	LMP	LAUNCH VEHICLE indicators: GPI to S-II/S-IVB. GUIDANCE to IU.
00	02	04	24	LMP	That IU?
00	02	04	26	CDR	Yes.
00	02	04	27	CMP	Have we got pyros armed?
00	02	04	28	CDR	No.



Page	31
------	----

D	ay	1

00	02	04	29	LMP	No.
00	02	04	30	CMP	Okay.
00	02	04	33	LMP	CB, DIRECT ULLAGE, two of them, CLOSED.
00	02	04	38	CDR	Better wait awhile on that.
00	02	04	44	LMP	Okay, how about cranking the event timer to 51:00, then?
00	02	04	52	CDR	What's burn time? Ignition time? 2 what?
00	02	04	59	CMP	35, 30 minutes.
00	02	05	03	LMP	Well, that's going to be
00	02	05	80	CDR	Okay, I'll set up the event timer.
00	02	05	47	CDR	Burn time is 05:20.
00	02	06	07	CMP	DELTA-V _I - going to be
00	02	06	45	CMP	Sure you got - you got your checklist here, haven't you? Yes.
00	02	06	48	LMP	Yes, they put all this TLI crap in my checklist; even though I took it out, they put it back in.
00	02	06	52	CMP	Well, Mattingly assured me that I was going to have a circular velocity versus altitude, you know, when they get me at 100 miles on the other side?
00	02	07	02	LMP	It's not in here, either, I looked.
00	02	07	04	CMP	Where would it be? It'd be right in here -
00	02	07	06	LMP	I finally gave it to
00	02	07	16	CMP	Hey, that's - you know what the numbers are, roughly.
00	02	07	24	CDR	25 - 25 550 at a 100 miles - something like that, it changes, probably
00	02	07	31	CMP	Yes, but this was to be - What do you have on this side to give you that on the other side?

00	02	07	49	LMP	I'm running a little bit on the warm side; how are you guys along?
00	02	07	53	CDR	Probably a tad on the warm side.
00	02	07	59	ΓŴΡ	Suit and cabin pressures both look - I guess we should be cool.
00	02	80	06	CDR	Should be about 100 okay -
00	02	80	10	LMP	Water - boiling potable
00	02	80	18	CMP	Fuel cells water. It goes to potable tank first and then we - we get it.
00	02	80	24	LMP	Oh - stop there?
00	02	80	25	CMP	Yes.
00	02	08	26	CDR	Coming into the terminator.
00	02	80	46	CMP	Gee, I'm really disappointed over those optics; that telescope is horrible. Maybe it'll get better with practice - or adaptation, or what have you.
00	02	09	38	CDR	Gee, I almost went to sleep then.
00	02	09	40	CMP	Me, too; I'm taking a little rest.
00	02	09	48	LMP	It's going to be a long day.
00	02	10	03	LMP	How'd the - is this the first part of the attitude comparison check or the second part?
00	02	10	10	CDR	I haven't done the second GDC align yet; it comes up on the next page. About now, I guess.
00	02	10	25	CMP	Well, we should have Tananarive. How about going - pressing ahead with the sequence pyro arm?
00	02	10	31	CDR	Okay, let me align the GDC.
00	02	10	46	CDR	Well, they cleverly do this on - just on opposite sides of the world so you always have to pitch - run all the thumbwheels the maximum amount.

NEIDERITAL	Page 33
------------	---------

00	02 10	56	CC	Apollo 11, Apollo 11, this is Houston standing by through Tananarive. Over.
00	02 11	03	CDR	Houston, Apollo 11. Roger.
00	02 11	05	CC	Roger. Reading you loud and clear.
00	02 11	10	IMP	You get the pyro armed?
00	02 11	12	CDR	No, I haven't. Just a second, I'll be right with you.
00	02 11	24	LMP	Get 51 on the event timer?
00	02 11	34	CMP	We stopped boiling water.
00	02 11	37	LMP	That's good.
00	02 11	41	CDR	Old son of a gun.
00	02 11	46	LMP	Okay on the temperatures.
00	02 11	50	CMP	Looks like the setting on the AUTO thing is such that it just runs a little cold.
00	02 11	56	CDR	Yes, that's right. That's - that's what I think, too.
00	02 12	05	CMP	have a feeling I have a ball in here.
00	02 12	09	CDR	Okay, the GDC is - is aligned. Ready to proceed.
00	02 12	15	LMP	Okay. We've got the VERB 48 in, VERB 83, ORDEAL set, and SEQUENCE PYRO ARM.
00	02 12	26	CDR	Okay. Stand by for a blast. One's ON. Two's ON.
00	02 12	35	LMP	Houston, Apollo 11. We have the pyros armed.
00	02 12	39	CDR	Okay.
00	02 12	40	CC	This is Houston. Roger; out.
00	02 12	41	LMP	TRANS CONTROL POWER'S ON. ROT CONTROL POWER, NORMAL, two, AC/DC.
00	02 12	45	CDR	They're all up.

Day 1

00 02 12 46 LMP DIRECT? MAIN A/MAIN B.

00 02 12 49 CDR DIRECT.

00 02 12 50 LMP S-II/S-IVB.

00 02 12 52 CDR Check.

00 02 12 53 LMP GUIDANCE, IU?

00 02 12 54 CDR IU, yes.

00 02 12 55 LMP Circuit breakers, DIRECT ULLAGE, two, CLOSED.

00 02 13 01 CDR Okay.

00 02 13 02 LMP And the event timer's set.

00 02 13 06 CMP Now, why don't you - why don't you put ORDEAL on 200/LUNAR?

00 02 13 15 CDR Alright.

00 02 13 17 CMP Maybe you can start figuring out what the hell that ought to be.

00 02 13 32 CMP I guess - leave them on INERTIAL for the time being.

00 02 13 45 CDR Beyond my ability to - compute here right now.

00 02 14 10 CDR ...?

00 02 14 27 LMP You're not worried now on that thing.

00 02 14 29 CMP When the motor lights up, he's worried.

00 02 14 38 CDR ... 190, 110 degrees.

00 02 14 50 CMP Got a long way around, yet.

00 02 15 23 CC Apollo 11, this is Houston. 1 minute to LOS Tananarive; AOS at Carnarvon, 02:25:30.

00 02 15 35 LMP Roger.

00 02 15 36 CDR 02:25:30.

00 02 15 37 LMP Yes. 02:25. ...

veſ	٦
Day -	٠.

Page 35

						·
	00	02	15	58	CMP	Why did they do that? That should be up here, before 02:35.
	00	02	16	10	LM P	I don't know. It's screwed up in here anyway.
	00	02	16	29	CDR	Well, weren't they giving us two abort pads before?
	00	02	16	33	CMP	No, TLI plus 90 and TLI plus 4 hours. And now the TLI plus 4 hours is TLI plus 5 hours, P37.
	00	02	16	44	CDR	Oh, is that right?
	00	02	16	45	CMP	Yes. Got them on the same page.
	00	02	16	49	CDR	Yes, they're on the same page.
	00	02	16	50	CMP	Yes, I was expecting them to get something in.
	00	02	17	29	CMP	Going to have to break your here, I mean - your LMP handhold.
	00	02	17	35	LMP	Oh, my G&N handhold; don't do that managed to hang on to it, up there.
	00	02	17	44	CMP	Holding against the the couch.
	00	02	18	13	CMP	Well, let's see
	00	02	18	35	CMP	Think I was that slow punching the clock?
	00	02	18	39	LMP	Huh?
	00	02	18	40	CMP	I wonder if I was that slow getting everything going? I ought to have given them a second or
	00	02	18	56	LMP ·	It didn't seem to me as though there was a tremendous cue; there's no doubt that you were moving, but to say exactly what the precise time was when you started to move, I think you'd call it whenever the thing started vibrating.
	00	02	19	12	CMP	Yes, I didn't know when the hell we were airborne; I just took his word for it. It was sure shaking, rattling, and rolling, son of a bitch!
1	00	02	19	46	IMP	Wake me up at TLI, somebody.
	00	02	19	50	CDR	Another 15 minutes, just time to sleep.

Page	36

Day 1

						CONFIDENTIAL
(00	02	19	52	CMP	You need to get out the alarm clock.
(00	02	20	06	CDR	I don't know, I think I'll just put my window guard up.
(00	02	20	12	C₩Þ	Yes.
(00	02	20	32	CMP	Whopseedoo, we picked up an S-band. No noise.
(00	02	20	45	CDR	What's VERB 85 going to tell me - if I call that up, Mike?
(00	02	20	50	CMP	It tells you range - range rate in C, which is the angle between your - optics line of sight and the horizon, depending on what
(00	02	21	03	CDR	What's that little bump in the somebody?
(00	02	21	06	CMP	That's me; I - I'm thrashing around over here a little bit.
(00	02	21	08	LMP	I - if you wonder, I stuffed my launch checklist and - in the little gap between the -
(00	02	21	19	CMP	You don't have a launch checklist.
(00	02	21	22	LMP	My cue card.
(00	02	21	23	CMP	Oh.
(00	02	21	24	LMP	In between the - the Y-Y strut and the wall over here, to keep it from bouncing around.
(00	02	21	31	CMP	Oh.
(00	02	21	32	LMP	•••
(00	02	21	34	CMP	Yes, that says 58-1/2 degrees, huh?
(00	02	21	40	CDR	Yes.
C	00	02	21	42	CMP	57-1/2 isn't that something like that? Now wait a minute.
(00	02	21	50	CDR	Yes, 57-1/2 degrees.
C	00	02	21	52	CMP	I guess they're about on the horizon anyway. Yes, okay.



00	02	21	55	CDR	Huh?
00	02	21	56	CMP	Buzz, I put 39.5 volts over here; that's a reminder on the battery check - real good on the wall. Okay, Neil, now TLI - I'm going to write on the wall here TLI - nominal is 05 plus 47; and 6 seconds later, it's 05 plus 53. And you want me to let you know when that is; I'll yell "cut-off" at that time.
00	02	22	27	CDR	Okay.
00	02	22	38	CMP	Now, we want to get what that time's going to be up there. Is that alright, Neil?
00	02	22	43	CDR	Yes, that's right. 05:53, I want it yelled.
00	02	22	45	CMP	Okay. I'll yell "cut-off," huh?
00	02	22	57	CDR	Yes, I guess. And I'll cut off if the G&N says
00	02	23	04	CMP	Agreed.
00	02	23	05	CDR	we're overburned.
00	02	23	06	LMP	That's right.
00	02	23	39	CMP	You got that TRANSLUNAR switched to INJECT, huh?
00	02	23	41	CDR .	Yes, to INJECT.
00	02	23	47	LMP	EDS POWER, you got ON?
00	02	23	49	CDR	EDS POWER is ON.
00	02	23	53	LMP	PYROs are ARMED?
00	02	23	55	CDR	PYROs are - four breakers are in, and switches are up.
00	02	24	06	LMP	Okay, on this thing here, we should be reading 02:41:01, shutdown, and
00	02	24	14	CDR	Add 6 seconds to it?
00	02	24	15	LMP	Yes. At 07, cut-off.
00	02	24	48	LMP	BLOCK, BLOCK. SPACECRAFT CONTROL to SCS?

00 02 45 12 CDR

					COMPLETINE
00	02	24 5	3 (CDR	It is.
00	02	24 5	57]	LMP	Tank pressures looking alright?
00	02	25 0)2 (CDR	Tank pressures are looking good.
00	02	43 1	.8 (CC	Apollo 11, this is Houston. Slightly less than 1 minute to ignition, and everything is GO.
00	02	43 4	12 (CDR	Okay, 59:25 - and this light will go off at 42 -
00	02	43 5	3 (CMP	Time is based on tracking data; let me know when you start it up.
00	02	43 5	54 1	LMP	Okay.
00	02	43 5	9 (CDR	When you feel it, that's when it is.
00	02	44 O)1 I	LMP	Okay, this light is out - know any of it any more.
00	02	44 O	9 (CDR	Okay, we're operate - 59:59.
00	02	44 1	.6 і	LMP	There we go; thrust.
00	02	44 1	.8 0	CDR.	IGNITION. Call it at 15.
00	02	44 2	2 (CMP	Okay.
00	02	44 2	6 (CDR	Whew!
00	02	44 2	?7 (cc	We confirm ignition, and the thrust is GO.
00	02	44 3	3 0	DR	Pressures look good.
00	02	44 3	7 (CMP	Flashes out window number 5.
00	02	44 3	8 M	4S	•••
00	02	դդ դ	0 0	CMP	I'm not sure whether that's - it could be lightning, or it could be something to do with the engine -
00	02	44 5	9 0	CMP	Continual flashes
00	02	45 0	9 I	MP	About 2 degrees off in the pitch



Yes, wouldn't worry too much about that.

Page	39

ved	٦
Day	

						THE TOTAL
(00	02	45	14	CC	Apollo 11, this is Houston. At 1 minute, trajectory and guidance look good, and the stage is good. Over
(00	02	45	21	CDR	Apollo 11. Roger.
(00	02	45	50	CŴP	Don't look out window 1. If you're - if it looks like what I see out window 5, you don't want to look at it (laughter).
ı	00	02	45	55	CDR	I don't see anything.
	00	02	45	56	LMP	Why?
	00	02	45	57	CMP	These flashes out here
	00	02	45	58	CDR	Oh, I see a little flashing out there, yes.
	00	02	46	03	CMP	You see that? Buzz is usually looking - just watch window 5 for a second. See it?
	00	02	46	10	LMP	Yes, yes. Damn, everything's - just kind of sparks flying out there.
	00	02	46	14	CMP	Yes, that's - Oopsedo.
	00	02	46	16	CDR	Man, that really
	00	02	46	18	CMP	That's PU shift?
	00	02	46	19	CDR	I don't know, but it sure put a little blip in there at 2 minutes; I think it increased in thrust.
	00	02	46	24	CMP	Think it's the PU shift?
	00	02	46	26	CC	Apollo 11, this is Houston. Thrust is good; everything's still looking good.
	00	02	46	32	CMP	That's about like a pitch change rather than an acceleration increase. Did it feel that way to you?
	00	02	46	38	CDR	Okay. We got a lighted horizon at 2-1/2 minutes. Pretty horizon.
	00	02	46	48	LMP	A fairly smooth ride, you know; it's just a little tiny bit rattly, but nothing like Stafford's - H-dot looks great. Don't bet you could do any better.

•		CONIDLINIAE
00 02 46 58	CMP	I'm sure I couldn't. I'd do worse because I'd be a - a full degree off from where it is right now.
00 02 47 14	LMP	Don't sweat that. 3 minutes.
00 02 47 16	CWP	3 minutes. What we got, about one g, Neil?
00 02 47 24	LMP	Pressures are good
00 02 47 25	CMP	Yes, we've got 3 feet per second
00 02 47 26	CDR	Just under one g.
00 02 47 27	LMP	Mike, we're within 3 feet per second on the card H-dot.
00 02 47 32	CMP	Fantastic. And it's shaking everything a little bit.
00 02 47 34	LMP	Shaking at 3 minutes.
00 02 47 35	CDR	Okay.
00 02 47 36	LMP	I hope that camera doesn't fall on your face.
00 02 47 38	CMP	I checked it; it's locked in there pretty well. Won't hurt this visor -
00 02 47 43	CDR	03:30 coming up - Should be 5.5, and it is 5.5.
00 02 47 53	CMP	Nice ride.
00 02 47 54	CC	Apollo 11, this is Houston. At 3-1/2 minutes, you're still looking good. Your predicted cut-off is right on the nominal.
00 02 48 04	CDR	Roger. Apollo 11's GO.
00 02 48 07	CMP	I see a bright star out there, must be Venus. Forgot to memorize John Mayer's views out the window well enough to say that's Venus or not, but it's sure bright.
00 02 48 17	LMP	What would you do about it?
00 02 48 18	CMP	Nothing.
00 02 48 19	CDR	4 minutes -



Page	41
rage	41

_	-
11077	- 1
Day.	_

				•
00	02 1	₊ 8 20	CMP	Tell you what - that's Venus.
00	02 1	+8 22	LMP	10 feet per second off on H-dot -
00	02 1	+8 25	CMP	, that's about where it is.
00	02 1	+ 8 27	LMP	Here comes the old sun.
00	02 1	48 29	CMP	Gee, that's going to be bright.
00	02 1	48 31	CDR	Glad I got my card up.
00	02 1	48 32	CMP	I'm glad you had - you do too, Neil; that was a good idea, a hell of a good idea. I can't see - well, my tapes are I can't see very much.
00	02	48 42	CDR	Coming up on 04:30. How you look, Buzz?
00	02 1	48 49	LMP	Looks good. Oh, about 14 feet per second right now. The altitude's very good. We ought to get a real good 5-minute cut at the
00	02	49 12	LMP	You guys agree with my mark; we'll be 5 minutes?
00	02	49 14	CMP	Okay.
00	02	49 15	CDR	Just a second.
00	02	49 16	CMP	5 minutes.
00	02	49 17	LMP	MARK.
00	02	49 18	CC	Apollo 11, this is Houston. You are GO at 5 minutes.
00	02	49 21	CDR	Roger. We're GO.
00	02	49 23	LMP	Okay, we're just a little bit low on time.
00	02	49 25	CMP	Right on it.
00	02	49 27	CDR	yaw.
00	02	49 33	CMP	do that?
00	02	49 34	CDR	Yes, we better do that.
00	02	49 37	CMP	5 - 5 seconds -





00	02	49	40	LMP	What kind of g we pulling?
00	02	49	42	CDR	We got a 1.2 or 3 - 1.3, maybe.
00	02	49	46	CMP	Gee, feels a lot more than that already.
00	02	49	51	L M P	Okay, 6 - okay, about 5 seconds to nominal.
00	02	50	03	CMP/LMP	Here we go -
00	02	50	06	CDR	We have cut-off.
00	02	50	09	LMP	3.3 on the DELTA
00	02	50	12	CDR	The DELTA- V_c on the EMS: 3.3.
00	02	50	14.	CMP	Beautiful. EMS FUNCTION, OFF.
00	02	50	17	CDR	OFF.
00	02	50	19	CMP	SECS PYRO ARM, two, SAFE.
00	02	50	22	CDR	I got out - I got out of kilter here; let's go back and let Buzz pick up on it. You're just a little bit ahead of yourself on the checklist.
00	02	50	29	CMP	Okay.
00	02	50	30	CDR	Okay, Houston, you read 11?
00	02	50	35	CMP	Buzz, forget I read anything in the checklist.
00	02	50	38	LMP ⁴	Yes
00	02	50	39	CDR	Not getting any answer -
00	02	50	41	CMP	Okay, let's go to IU ACCEPT here. Now,
00	02	50	56	CMP	Why don't you try to get up high
00	02	50	59	CDR	SCS TVC SERVO POWER 1, OFF.
00	02	51	00	LMP	Okay.
00	02	51	01	CDR	You want to get Houston on the radio if you can?
00	02	51	02	LMP	Yes.



					•
00	02	51	03	CDR	PCM BIT RATE, LOW.
00	02	51	04	CMP	PCM BIT RATE is LOW
00	03	16	27	IMP	two, ARMED.
00	03	16	28	CMP	Two, ARMED.
00	03	16	29	LMP	CMC MODE, AUTO.
00	03	16	30	CMP	AUTO.
00	03	16	31	LMP	Start the digital event timer.
00	03	16	33	CMP	Okay, start.
00	03	16	36	LMP	And we're going to translate plus X and hold.
00	03	16	37	CMP	Yes.
00	03	16	38	LMP	CM/LAUNCH VEHICLE SEP pushbutton?
00	03	16	39	CMP	Yes.
00	03	16	40	LMP	Watch the tank pressure and the engine light.
00	03	16	43	CMP	Are you on tank pressures? You are.
00	03	16	47	LMP	And you're going to go to 100.8?
00	03	16	49	CMP	Yes.
00	03	16	53	LMP	You want to -
00	03	16	54	CMP	Here we go.
00	03	16	55	CDR	Okay, Houston; we're about to SEP.
00	03	16	58	СМР	Thrusting -
00	03	16	59	cc	This is Houston. We copy.
00	03	17	00	CDR	SEP.
00	03	17	03	LMP	Look at that trash.
00	03	17	05	CDR	SEP complete.



00	03	17	07	LMP	Got DELTA-V?
00	03	17	80	CMP	Okay, got 0.7; I'm going to stop there and
00	03	17	11	IMP	go to RELEASE; DELTA-V indicator minus 100.8 -
00	03	17	14	CMP	Okay.
00	03	17	15	LMP	SERVICE MODULE RCS PROPELLANT, verify eight of them gray.
00	03	17	18	CMP	Okay, you got problems there. Get the there you go.
00	03	17	22	CDR	I'll get them.
00	03	17	23	LMP	Okay, okay.
00	03	17	26	CMP	What else? Did
00	03	17	27	LMP	CM
00	03	17	28	CDR	PRIMARY and SECONDARY PROPELLANT B went barber pole at SEP.
00	03	17	36	CC	That was SECONDARY PROPELLANT on quad - quad Bravo?
00	03	17	41	CDR	Quad Bravo, yes; both the PRIMARY and SECONDARY talkbacks went barber pole.
00	03	17	45	CMP	, three, OPEN.
00	03 :	17	47	LMP	Okay, your
00	03	17	50	CC	Roger; we copy.
00	03 :	17	51	IMP	This is the one that 0.5, right? Is it - Mike, you key a VERB 62?
00	03	17	57	CMP	Yes.
00	03	17 :	58	LMP	PROCEED and you're pitching?
00	03	18 (00	CDR	She's pitching.
00	03]	18 (02	CMP	Trying - to turn itself off again; look at this.
00	03 1	18 (05	CDR	Is it holding it this time?

00 03 18 06	CMP	Watch, it'll probably go back to RATE COMMAND.
00 03 18 10	CDR	That slows it down?
00 03 18 11	CMP	keeps pitching.
00 03 18 15	LMP	Your MAN ATT, PITCH, to ACCEL COMMAND?
00 03 18 19	CDR	It went to RATE - Okay, I see a SLA panel going out.
00 03 18 23	LMP	Okay, you got to get a pitch rate in there -
00 03 18 30	CDR	See that SLA panel?
00 03 18 35	LM P	Is it flying - yet?
00 03 18 37	CMP	It's alright. She's darn well unbelievable - something.
00 03 18 47	CDR	I see it
00 03 18 50	LMP	Do I need some circuit breaker in to get
00 03 18 52	CDR	I see another - No, that's alright.
00 03 18 54	LMP	to get this camera going? Mike?
00 03 18 57	CMP	No, you need the power on over there, though.
00 03 19 00	LMP	I turned it on.
00 03 19 01	CDR	I got it beautiful.
00 03 19 02	CMP	You sure you have the right power switch on?
00 03 19 03	CDR	Boy, that's
00 03 19 04	LMP	Yes.
00 03 19 05	CMP	You got him?
00 03 19 06	CDR	Yes, Mike.
00 03 19 06	LMP	No, I don't.
00 03 19 07	CMP	To the right over here.
00 03 19 08	CDR	Can you see him?



Page	46
rage	46

CON	EIDENIT	I & I
CON	FIDENT	MT

Day 1

		COLLIDERATION
00 03 19 09	LMP	No, I don't see
00 03 19 10	CDR	He's a little bit to our right.
00 03 19 11	LMP	Okay, I see him.
00 03 19 12	CDR	We need about a 5-degree right, and we need to stop our
00 03 19 16	C M P	Okay. We'll stop here.
00 03 19 18	CDR	and we're pretty far away from him, too.
00 03 19 25	CMP	Okay, watch it, we should be stopping here.
00 03 19 40	LMP	How long do we want to run this film?
00 03 19 46	CDR	How does he look, Mike?
00 03 19 47	CMP	He's - he's fine.
00 03 19 52	CDR	Okay, you got 100.4 now.
00 03 19 54	CMP	Yes, I know; those numbers don't mean anything. They were 99-something when we turned around; don't ask me why. I thrusted toward him quite a bit, and I don't know why those numbers were screwed up, but they were.
00 03 20 13	CDR	Buzz, how does he look to you; looks like he's getting closer to me.
00 03 20 15	CMP	get the BMAG?
00 03 20 18	IMP	Okay.
00 03 20 19	CDR	Yes, it looks like he's drifting down just a tad, and he's supposed to be.
00 03 20 22	C M P	How are our eight gray talkbacks; they still good?
00 03 20 29	CDR	Very good.
00 03 20 43	CMP	Flies like a spacecraft instead of a simulator. Hope that's good.
00 03 20 52	CDR	Sure beautiful. I hope you got some pictures, Buzz.

00	03	20	55	LMP	I got the 16 millimeter going
00	03	20	56	CDR	Is it going?
00	03	20	57	LMP	16 frames at f:8
00	03	20	58	CDR	Good.
00	03	21	01	LMP	70, 1/250th,
00	03	21	03	CDR	Beautiful.
00	03	21	05	LMP	It really looks nice, doesn't it?
00	03	21	80	CMP	Hey, we're closing in a leisurely fashion.
00	03	21	12	LMP	Hey, how long does this?
00	03	21	16	CMP	It's on the - it's printed
00	03	21	18	CDR	Yes.
00	03	21	19	CMP	yes, it's six frames at 15; I suggest toward the end you probably goose it up a little bit.
00	03	21	23	LMP	You want to get the whole thing?
00	03	21	24	CDR	I don't care tell by looking at
00	03	21	32	LMP	The thing is, with this sitting there, I can't get much with the Hasselblad. That window's no good, I'm afraid.
00	03	21	46	CDR	Can I hold something for you?
00	03	21	49	LMP	Take a couple of
00	03	21	54	CMP	Yes, you might look - if you're looking for something to do, you might just look over my panel l and 8 and all that and make sure all the switches are - to your liking.
00	03	22	05	CDR	I'll do it.
00	03	22	06	LMP	•••
00	03	22	15	CDR	Be sure that your RCS is working anyway.





00 03	3 22	23	LMP	How far out are you, Mike?
00 03	3 22	25	CMP	I'm still quite a ways. That's definitely a SLA panel - there's no doubt about that. Sure looks like panel. That stuff's hitting from the S-IVB from us. Gees, look it - that one thing just hit the - gyro package on the S-band antenna.
00 03	3 22	46	LMP	Yes, things occasionally come scooting out.
00 03	3 22	52	CMP	•••
00 03	3 22	53	LMP	And, occasionally, you know, a little piece of something hits the - what do you call that - covering? The whole IM quivers every so often. All - all the surface of it, Neil, you know, just kind of shakes like that.
00 03	3 23	12	CDR	Yes?
00 03	3 23	13	LMP	Just in one spot; it's not being hit. I hope it doesn't come in
00 03	3 23	17	CMP	Stand by; we're getting pretty close.
00 03	3 23	20	CDR	Just from the APS firing, you think?
00 03	3 23	25	CMP	Stand by; we're closing.
00 03	3 24	40	LMP	Okay
00 03	3 24	41	CDR	We don't have too much
00 03	3 24	43	LMP	BMAG MODE, three - You should stabilize and align CM - BMAG MODE, three, to ATT 1/RATE 2?
00 03	3 24	49	CMP	Okay.
00 03	3 24	50	LMP	And we're - translated plus X. That CAPTURE PROBE, EXTEND/RELEASE, you've done that; CMC MODE, FREE?
00 03	3 24	54	CDR	Yes, sir.
00 03	3 24	55	CMP	Yes.
00 03	3 24	5 7	LMP	Allow probe to damp spacecraft oscillations?
00 03	3 24	58	CDR	We did that.



00	03	24	59	LMP	Yes, you've done that. DOCKING PROBE, RETRACT, PRIMARY 1?
00	03	25	01	CMP	We did that.
00	03	25	03	ĽŴP	Alright, after dock
00	03	25	20	LMP	EXTEND/RELEASE, to OFF?
00	03	25	21	CDR	DOCKING PROBE, EXTEND/RELEASE, to OFF, I did that. DOCKING PROBE, RETRACT, to OFF.
00	03	25	27	LMP	Okay, DOCKING PROBE, RETRACT, two of them, OFF?
00	03	25	30	CDR	No, no, wait a minute. It says "DOCKING PROBE, EXTEND/RELEASE, to OFF," huh?
00	03	25	34	IMP	Yes.
00	03	25	35	CDR	Okay.
00	03	25	36	LMP	Alright, let's go. DOCKING PROBE, RETRACT, two of them, OFF?
00	03	25	38	CDR/CMP	Yes, they're OFF.
00	03	25	40	LMP	Alright. Circuit breakers: DOCKING PROBE, two, OPEN.
00	03	25	45	CDR	DOCKING PROBE, two, OPEN.
00	03	25	47	LMP	Okay, PCM BIT RATE is LOW. Postdocking: it says RATE, HIGH; ATT DEADBAND, MAX.
00	03	25	56	CMP	RATE, HIGH; ATT DEADBAND, MAX.
00	03	25	58	I M P	COAS POWER, OFF.
00	03	25	59	CMP	COAS POWER, OFF.
00	03	26	01	CDR	get this to stop
00	03	26	05	LMP	Yes, that wasn't the smoothest docking I've ever done.
00	03	26	80	CDR	Well, it felt good from here.



					·
00	03	26	10	LMP	I mean the - I mean the whole - I mean the gas consumption would be a lot more than I would have guessed, you know? I thought I could about equal the simulator in and I didn't - I bet you I used - I hate to quote a number, but I've been down around 30-some pounds in the simulator, and I'll bet this was 50, 60 pounds, something like that. Hate to quote a number.
00	03	26	31	CMP	How do the - Speaking of that, how do the service module RCS quantities look?
00	03	26	35	CDR	Well, Buzz is fooling around with that - Let me just
00	03	26	38	LMP	They - they're all 90 except B, which is above 90.
00	03	26	42	CDR	Should be. Can't ever tell on 3 -
00	03	26	46	LMP	No, C and D are 3, anyway.
00	03	26	52	CDR	Okay -
00	03	26	55	CMP	Well, I got to go in there and dick
00	03	26	57	LMP	I'm not sure that we're getting
00	03	27	00	CDR	Well, Buzz is getting COMM right now.
00	03	27	02	CMP	Yes, let Buzz do his high-gain thing, and I'll get ready to go dick with the tunnel.
00	03	27	18	LMP	Sure is squiggly, isn't it? It really wanders all over, doesn't it?
00	03	27	33	CMP	Neil, where do you put this guy - usually?
00	03	27	35	CDR	I - clip it to that - clip up there beside the COAS - you see
00	03	27	38	CMP	Okay.
00	03	27	39	CDR	see those clips up there, one of those. It's got a snap right here that's pretty good.
00	03	27	48	CMP	I think I can get it now
00	03	28	10	CMP	Okay, Buzz, how am I doing on the checklist?



00	03	28	18	LMP	Well, I'm trying to
00	03	28	19	CDR	You're at the high gain
00	03	28	20	LMP ·	you're at postdocking; I'm trying to get the high gain going - and I'm having a little trouble trouble.
00	03	28	29	CDR	That's MANUAL -
00	03	28	33	CMP	Whatever you do, take some pictures.
00	03	28	35	CDR	That should be on wide beam or?
00	03	28	38	LMP	Wide.
00	03	28	40	CDR	Okay.
00	03	28	42	LMP	Hey, if you're through there, give me that VERB 64.
00	03	28	47	CMP	What? Okay.
00	03	28	48	CDR	I'm amazed how it just wanders around for a given setting; you notice that?
00	03	28	55	CMP	There - it sounds like we got it now. There's your VERB 64.
00	03	28	58	CDR	We got signal strength.
00	03	29	00	CMP	Okay. You have to really be on MANUAL for those things to be indicating correctly.
00	03	29	05	CDR	He was but
00	03	29	06	CMP	Okay.
00	03	29	07	CDR	this one was just kind of wandering around there - with no
00	03	29	13	LMP	As soon as I went down to HIGH GAIN was when the signal strength came up.
00	03	29	16	CMP	Okay, man.
00	03	29	21	cc	Apollo 11

DAY 4

03 03 39 38 CC	•••
03 03 40 17 CMP	Optics are up?
03 03 40 19 CDR	Yes.
03 03 40 25 LMP	Okay, 41:23; 1 minute to LOS. Mark that.
03 03 40 33 CC	Apollo 11, this is Houston
03 03 40 40 CDR	Roger. Everything looks okay up here.
03 03 40 48 LMP	How much time have we got, Mike?
03 03 40 51 CMP	9 minutes.
03 03 41 13 LMP	Well, let's let them look at the main bus ties coming on, alright?
03 03 41 17 CMP	Sure.
03 03 41 19 LMP	What time is it?
03 03 41 20 CMP	8-1/2 minutes.
03 03 41 23 LMP	How soon are we going to
03 03 41 24 CDR	take 2.
03 03 41 25 LMP	l second early. Okay. MAIN BUS TIES
03 03 41 28 CDR	Okay.
03 03 41 29 CMP	I'm going to turn my S-BAND VOLUME down, so you can
03 03 41 33 CDR	DOWN VOICE BACKUP.
03 03 41 39 LMP	MAIN BUS TIE A coming ON. Have you got TVC GIMBAL DRIVE - PITCH and YAW, to AUTO, huh?
03 03 41 46 CMP	TVC GIMBAL DRIVE, PITCH and YAW, to AUTO.
03 03 41 55 LMP	Okay, TVC

03	03 1	+1 5	57	CMP	He's not going to have the sun in your eyes - I mean, on this thing, why don't we?
03	03 1	12 (00	LMP	Is that right?
03	03	42 (01	cpr	Now, you may have the sun in your eyes coming around the corner; now, you've got your patch ready in case you want it?
03	03	42 (05	CMP	Got it right here.
03	03	42 (08	LMP	Okay, TVC SERVO POWER 1, to AC 1.
03	03	42	11	CMP	TVC SERVO POWER 1, to AC 1.
03	03	42	15	LMP	2 to AC 2.
03	03	42	16	CDR	Look the other way.
03	03	42	18	CMP	2 to AC 2.
03	03	42	20	IMP	TRANSLATIONAL CONTROL POWER, ON.
03	03	42	24	CMP	TRANSLATIONAL CONTROL POWER is ON.
03	03	42	27	LMP	ROTATION CONTROL POWER, NORMAL, number 2, to AC.
03	03	42	33	CMP	Okay, stand by. ROTATIONAL CONTROL POWER is NORMAL, number 2, to AC.
03	03	42	47	LMP	ROTATION HAND CONTROLLER, number 2, ARMED.
03	03	43	01	CMP	ROTATIONAL HAND CONTROLLER, number 2, is ARMED.
03	03	43	07	LMP	It's going to have to get up pretty high to Alright, time check.
03	03	43	14	CDR	Okay, we've got 6-1/2.
03	3 03	43	21	CMP	MARK it -
03	3 03	43	22	CMP	6-1/2.
. 03	3 03	1414	05	LMP	10-minutes difference whether we, huh? That's a lot of time.
03	3 03	1414	10	CMP	Yes.



03 03 44 16	LMP	Now, what do we do?	Turn up - Where did the noise
		come from?	•

03 03 44 51 CMP 5 minutes to
$$T_{ig}$$
.



03 03 45	09 CM	IP	clockwise - that's verified. Alright, secondary TVC check; GIMBAL MOTORS, PITCH 2, YAW 2, ON.
03 03 45	18 CI	R	PITCH 2, MARK.
03 03 45	19 CM	(P	Got it.
03 03 45	20 CI)R	YAW 2, MARK.
03 03 45	22 CM	I P	Got it.
03 03 45	23 CI	OR	Okay.
03 03 45	24 CM	I P	Set GPI trim.
03 03 45	25 CI	OR	Plus
03 03 45	26 CM	I P	Okay, it's set.
03 03 45	27 CI	OR	1.0, minus 0.2.
03 03 45	31 CN	(IP	Yes, it's set. Verify MTVC.
03 03 45	38 CI	OR	Verified.
03 03 45	41 CN	M P	THC, NEUTRAL.
03 03 45	43 CI	OR	NEUTRAL.
03 03 45	45 CN	(IP	Verify GPI return to zero, zero.
03 03 45	47 CI	OR	Verified.
03 03 45	48 CM	(IP	ROT CONTROL POWER, NORMAL, number 2, to AC/DC.
03 03 45	52 CI	OR	AC/DC.
03 03 45	54 CI	MP	SPACECRAFT CONTROL, CMC, verify.
03 03 45	55 CI	DR	CMC.
03 03 45	57 CI	MIP	Okay. Now you got an option of trimming or by-passing.
03 03 46	Ol CI	DR	Let's bypass.

03 03 46 02	CMP	Alright. BMAG MODE, three, to ATT 1/RATE 2.
03 03 46 06	CDR	Okay, we're going to - Did you say after ENTER?
03 03 46 08	CMP	Before ENTER.
03 03 46 10	CDR	Okay, ATT 1/RATE 2; BMAG's in shape.
03 03 46 13	CMP	ENTER.
03 03 46 15	CDR	ENTER.
03 03 46 17	CMP	Verify SPACECRAFT CONTROL, CMC.
03 03 46 20	CDR	CMC.
03 03 46 22	CMP	Accept this with a PROCEED.
03 03 46 24	CDR	PROCEED. You ready to go?
03 03 46 26	CMP	Yes. Up, down, zero. Up, down, zero OFF and the OFF.
03 03 46 46	CDR	3 minutes. 3
03 03 46 48	CMP	ROTATIONAL CONTROL POWER, DIRECT, two of them, to MAIN A/MAIN B.
03 03 46 52	CDR	ROTATIONAL CONTROL POWER, DIRECT, MAIN A/MAIN B.
03 03 46 56	CMP	Okay. SPS HELIUM VALVES, verified AUTO, barber pole; LIMIT CYCLE, OFF.
03 03 47 00	CDR	Okay.
03 03 47 03	CMP	FDAI scale, 50/15.
03 03 47 05	CDR	Alright.
03 03 47 07	CMP	Stand by for 2 minutes; then we'll have DELTA-V THRUST B, ON, okay?
03 03 47 11	CDR	That's right. Guess we want to turn it on at 2 minutes - Want to wait awhile?
03 03 47 19	CMP	You already asked them that and they said turn it



on at 2 minutes.

03 03 47	21	CDR	I never saw any lights, so they never saw a signal so everything looks good. Put it on 2 minutes and be ready to turn it off.
03 03 47	27	CMP	Okay. I'll be ready. Coming up on 2 minutes.
03 03 47	50	CMP	MARK -
03 03 47	52	CMP	Go on, nothing happened.
03 03 47	56	LMP	TRANSLATION CONTROLLER, ARMED.
03 03 47	59	CMP	Okay.
03 03 48	00	LMP	ROTATION CONTROLLER, ARMED.
03 03 48	02	CMP	Okay.
03 03 48	03	LMP	TAPE RECORDER RESET it
03 03 48	04	MS	•••
03 03 48	21	CMP	Tape recorder's running, right?
03 03 48	22	LMP	Tape recorder is running. You verify the EMS set up to 81, is it, huh?
03 03 48	30	CMP	Yes, I got to go to horizontal at 35.
03 03 48	31	MS	•••
03 03 48	32	LMP	35, 30 seconds, yes.
03 03 48	37	CMP	I'll proceed on the 99.
03 03 48	39	LMP	Alright. 60 -
03 03 48	59	CMP	You're going to watch the - go gray
03 03 49	00	LMP	Right.
03 03 49	02	CMP	and the ball valve.
03 03 49	03	LMP	Right.
03 03 49	14	CDR	35 seconds; DSKY's blank, EMS MODE, NORMAL. Okay.

03 03 49 26	CMP	Yes, the moon is there, boy - in all its splendor.
03 03 49 30	CDR	Man, it's a
03 03 49 32	CMP	Plaster of paris gray to me.
03 03 49 34	IMP	Man, look at it.
03 03 49 35	CDR	Don't look at it; here we come up
03 03 49 36	CMP	Okay.
03 03 49 37	CDR	to T _{ig} .
03 03 49 42	LMP	8 seconds.
03 03 49 45	CMP	99 –
03 03 49 46	CDR/CMP	PROCEED.
03 03 49 48	CMP	Stand by for Tig.
03 03 49 50	CMP	Got B mode
03 03 49 51	CDR	Burning; we're looking good.
03 03 49 54	CMP	A, here comes B - B, I mean, THRUST A -
03 03 49 56	CMP	MARK.
03 03 49 57	LMP	Got them.
03 03 49 58	CMP	Got them both? Okay, now what's your - read your chamber pressure?
03 03 50 00	LMP	It's good. 95, 95.
03 03 50 03	CDR	PUGS is oscillating around. Okay, we're steering.
03 03 50 15	LMP	95 seconds in, it says go DECREASE, and we're
03 03 50 21	CMP	You're in pretty good; your gimbals are working a little bit more busily than I would have guessed, but everything's looking good.
03 03 50 34	CDR	EMS and G&N CALS together.



		·
03 03 50 36	LMP	Okay.
03 03 50 38	CMP	Pitch trim is up at 1.5 degrees, cycling about that, which is a little bit off the SIM value. Yaw trim is cycling about zero. Chamber pressure
03 03 50 49	LMP	•••
03 03 50 50	CMP	is 95.
03 03 50 51	LMP	Right, going INCREASE.
03 03 50 54	CMP	Yes, you're into - a minute into it. Yes.
03 03 50 56	CDR	Well, it's still below zero, I just
03 03 50 59	CMP	I'll bet you we're never going to catch up. Let's do it and see what happens.
03 03 51 09	CDR	Okay, that should be gray -
03 03 51 13	CMP	g feels sort of pleasant, doesn't it? We're measuring just a shadow over zero g on the g-meter.
03 03 51 19	LMP	Tank pressures are good.
03 03 51 20	CMP	Okay. The chamber pressure is holding steady as a rock. It's holding - it's building up a little bit, actually; it's up around 96 now. Gimbals are sure a little bit busier than I would have guessed.
03 03 51 36	CDR	That's a little more chamber pressure than they were predicting.
03 03 51 42	CMP	Yes, they're all plus 95.
03 03 51 44	CDR	We may
03 03 51 45	CMP	Shut down a little early.
03 03 51 46	CDR	shut down a little early.
03 03 51 48	LMP	What do you think about this crazy g-scale?
03 03 51 56	CDR	All your look okay over there, Buzz?

03	03 !	51 58	LMP	Man, I'm not going to look at them.
03	03 !	52 00	CDR	Alright, probably a good rule.
03	03 !	52 15	CMP	How about that? It's running a couple up.
03	03 !	52 16	CDR	35 more seconds, and we'll be out of mode 2.
03	03 !	52 29	LMP	Well, it's more than just
03	03 !	52 31	CMP	Chamber pressure continuing; it's up to about 97 - 98 percent.
03	03 !	52 35	LMP	more than just gray.
03	03 !	52 36	CMP	Yes, there's a little pinging in there. That might have jammed; keep your arms off the cockpit, all day to look at that thing.
03	03 !	52 42	LMP	Look at that thing; that's just where I want it. What do you think about that? A tad low. We're not going to - match it creep up. Okay? Pressure is on INCREASE
03	03	53 04	CDR	Tank pressures are still good.
03	03 !	5 3 05	LMP	at the beginning.
03	03	53 07	CMP	Chamber pressure
03	03	53 08	LMP	Take a look at this.
.03	03	53 09	CMP	is holding. Wandering off a little bit in roll; that's to be expected. Coming back.
03	03 !	53 22	LMP	Okay
03	03	5 3 23	CDR	We're well into mode 3.
03	03	5 3 24	LMP	it's going to be about 3 seconds early - cut- off.
03	03	5 3 30	CMP	Alright, cut-off nominal at 06:02; expect cut-off around 6 minutes even then, huh?
03	03	53 36	LMP	•••



03 03 53 42	CMP	Okay, the rates. We're all three axes are about 0.1 degree per second. APS is punting back and forth.
03 03 53 52	CDR	I'm predicting 05:58.
03 03 53 55	CMP	Okay.
03 03 53 56	CDR	4 seconds early.
03 03 53 58	CMP	Right now.
03 03 53 59	CDR	May be - might be 5 by the time I get my
03 03 54 05	CMP	Okay, she's steering like a champ; chamber pressure sneaking up to 100.
03 03 54 10	CDR	Look at the
03 03 54 11	CMP	, didn't recognize it
03 03 54 23	CMP	Pitch trim is holding a little over 2; it's oscillating between 2 and 2.4, roughly. Yaw trim is oscillating between minus 0.5 and zero. It's just sort of aimlessly wandering back and forth between those values. Rates are still wandering; they're deadbanding the rates in all three axes; they're plus or minus 0.1 a degree.
03 03 54 53	CDR	We're now predicting 5 seconds early, 05:57.
03 03 54 57	CMP	Chamber pressure is 100 psi even.
03 03 55 11	CMP	Ball number 1 and ball number 2 both right on value. Roll zero, pitch 225, roughly, and yaw 348; and hold.
03 03 55 29	LMP	Okay, going to get the DELTA-V switches OFF right at shutdown?
03 03 55 34	CMP	Shutdown, I'll get both DELTA-V THRUST, NORMAL switches, OFF.
03 03 55 38	CDR	10 seconds.
03 03 55 40	CMP	Okay. 9, 8, 7, 6, 5, 4, 3,
03 03 55 48	MS	•••



- 03 03 55 49 CDR SHUTDOWN.
- 03 03 55 50 CMP Okay, now.
- 03 03 55 51 LMP Ball valves closed -
- 03 03 55 52 CMP 50 seconds.
- 03 03 55 53 LMP -- barber poles --
- 03 03 55 54 CMP Okay.
- 03 03 55 55 LMP All four. Standing by for the gimbal motors.
- 03 03 55 56 CMP Alright. PITCH 1 OFF.
- 03 03 55 57 LMP Got it.
- 03 03 55 58 CMP YAW 1, OFF.
- 03 03 55 59 LMP Got it.
- 03 03 56 00 CMP PITCH 2, OFF.
- 03 03 56 02 LMP Got it.
- 03 03 56 03 CMP YAW 2, OFF.
- 03 03 56 04 LMP Got it.
- 03 03 56 05 CMP Okay. TVC SERVO POWER 1 and 2, OFF.
- 03 03 56 08 LMP 1, OFF; 2, OFF.
- 03 03 56 10 CMP MAIN BUS TIE is OFF.
- 03 03 56 11 LMP Okay.
- 03 03 56 12 CMP 1, OFF; 2, OFF.
- 03 03 56 14 LMP Man, man!
- 03 03 56 15 CMP Alright.
- 03 03 56 16 CDR Understand.
- 03 03 56 17 LMP Look at the residuals. PROCEED.

<u>CONFIDENTIAL</u>

03 03 56 20	CMP	PROCEED? Copy them down; we're not going to trim them.
03 03 56 22	MS	•••
03 03 56 23	CMP	minus 1, minus 1, plus 1. Jesus!
03 03 56 27	LMP	Got them.
03 03 56 29	CMP	I take back any bad things I ever said about M.I.T which I never have.
03 03 56 34	CDR	Okay, will you just leave them, now? They vary around.
03 03 56 35	LMP	Alright, get the EMS, too.
03 03 56 37	CMP	Okay, EMS says minus 6.8.
03 03 56 39	IMP	Got it. You got them on the switches?
03 03 56 43	CMP	Minus 6.8 to the DELTA-V to B.
03 03 56 45	CDR	flight plan.
03 03 56 47	LMP	Alright, no nulling residuals. EMS FUNCTION to OFF, we got that?
03 03 56 51	CMP	l minute - Neil's got it. We got it, minus 6.8. Okay, stand by on OFF on EMS. What else you got, Buzz, in the way of a checklist?
03 03 57 02	LMP	The EMS MODE, STANDBY?
03 03 57 04	CMP	STANDBY.
03 03 57 05	LMP	BMAG MODE, three, to RATE 2?
03 03 57 06	CMP	Three to RATE 2.
03 03 57 07	IMP	ATT DEADBAND, MAX?
03 03 57 08	CMP	ATT DEADBAND, MAX.
03 03 57 09	LMP	PCM BIT RATE, LOW?
03 03 57 13	LMP	ROTATION CONTROL POWER, DIRECT, two of them, OFF?



03 (03	57	14	CMP	DIRECT,	two,	is	OFF.
------	----	----	----	-----	---------	------	----	------

03 03 57 48 CMP What goes in this
$$VG_y$$
 column?

03 03 57 53 LMP That was the - that's the
$$VG_X$$
 residual at - before you spin.

^{03 03 58 26} LMP -- it really looked gray.



^{03 03 58 19} CDR Yes.

^{03 03 58 20} CMP Sure is.

^{03 03 58 21} CDR Looks tan to me.

^{03 03 58 23} LMP But when I first saw it, at the other sun angle - -

^{03 03 58 24} CDR Yes?

^{03 03 58 25} CMP It looked gray.

P	age	65

Day	lį.
Day	Į,

					-
03	03	58	27	CDR	Yes.
03	03	58	28	CMP	More - more sun angle you get
03	03	58	29	LMP	It got more - more brown - with increasing sun angle.
03	03	58	35	CMP	Okay.
03	03	58	36	LMP	It's a long ways off.
03	03	58	37	CDR	Alright, let's - Okay, now we've got some things to do -
03	03	58	43	LMP	Okay, let's do them.
03	03	58	48	CDR	We got to do a VERB 66.
03	03	58	51	LMP	Hey, wait a minute - alright.
03	03	58	53	CMP	Buzz will want to do a VERB 82; now, I don't know what comes first here.
03	03	58	55	LMP	Yes, VERB 82.
03	03	59	80	CMP	Well, I don't know if we're 60 miles or not, but at least we haven't hit that mother.
03	03	59	11	LMP	Look at that! Look at that! 169.6 by 60.9.
03	03	59	15	CMP	Beautiful, beautiful, beautiful!
03	03	59	17	LMP	What - what'd it say
03	03	59	18	CMP	You want to write that down or something?
03	03	59	19	LMP	- - 60.2.
03	03	59	20	CMP	Write it down just for the hell of it. 170 by 60, like gangbusters.
03	03	59	28	LMP	We only missed by a couple of tenths of a mile.
03	03	59	36	CMP	Hello, Moon; how's the old back side?
03	03	59	41	LMP	Well, it's
03	03	59	42	CDR	VERB 66, alright?

03 03 59 43	LMP	VERB 66.
03 03 59 47	CDR	We won't need that other vector ever again.
03 03 59 49	LMP ·	Now, we're - PCM, LOW, and we want to turn the TAPE RECORDER, OFF?
03 03 59 52	CMP	Yes, why - I don't care.
03 03 59 53	LMP	Okay.
03 03 59 54	CMP	Why don't you go PCM, LOW, and don't worry about the tape recorder; it's got 2 hours.
03 03 59 57	LMP	Okay.
03 03 59 58	CDR	Okay, we'll look at service module RCS - and SCS -
03 04 00 07	CMP	I want to look at the DAP again and enter a VERB 48, ENTER.
03 04 00 14	LMP	What was our?
03 04 00 16	CDR	1500.
03 04 00 24	CMP	Okay.
03 04 00 26	LMP	You got all your things logged now?
03 04 00 30	CMP	Yes, sir, I'm all logged.
03 04 00 31	LMP '	Okay.
03 04 00 34	CDR	Now, it says what we do is roll 180 and pitch down 70.
03 04 00 39	LMP	That do it? Alrighty, let's go to SCS and do it.
03 04 00 45	CDR	And -
03 04 00 53	LMP	Don't waste all the gas, now.
03 04 00 55	CMP	When I get around there, I'll pitch down 70, huh? What are we pitching down for, what, what

-CONFIDENTIAL

03 04 01 01 CDR We're going to - what we're - -

	03	04	01	02	CMP	I don't even know what we're doing.
1	03	04	01	04	CMP/LMP	(Laughter)
	03	04	01	05	CDR ·	Well, we're going to roll over and pitch down so we're looking out the front windows, down at the
	03	04	01	10	CMP	Oh, yes, okay.
	03	04	01	11	CDR	Okay?
	03	04	01	12	CMP	We can pitch down picture
	03	04	01	13	LMP	
	03	04	01	14	CMP	can we take a picture
	03	04	01	15	LMP	pitch attitude.
	03	04	01	16	CMP	Yes.
	03	04	01	17	CDR	Now, we're going to have high gain, and then we're
	03	04	ᅁ	18	CMP	How would you
1	03	04	01	19	CDR	going to be able to
ł	03	04	01	20	CMP	like it with the
ı	03	04	01	21	CDR	look at the moon ahead of us, coming out the window right now.
1	03	04	Ol	22	CMP	Can we see the earth horizon from here?
•	03	04	Ol	23	LMP	Well, we
	03	04	01	24	CDR	We should be able to
•	03	04	01	25	LMP	precise. What was the time we got on it, Neil?
(03	04	01	28	CDR	Yes, we can
(03	04	01	29	LMP	Neil?
(03	04	01	31	CDR	What's that?

					•
03	04	01	32	LMP	What was the time we got on it?
03	04	01	34	CDR	Burn time?
03	04	Ol	38	LMP	No, no
03	04	Ol	39	CDR	Burn time or what?
03	014	01	41	CMP	We want the big camera, huh? Big lens or small one?
03	04	Ol	46	CDR	Oh, it doesn't really matter.
03	04	ᅁ	48	LMP	80 millimeter will probably be as good for
03	04	01	50	CMP	For the earth coming up?
03	04	Ol	51	CDR	No, for the earth
03	04	01	52	LMP	No, for the earth coming up, we want 250. Might take some
03	04	01	54	CDR	not sure we can get the earth coming up
03	04	01	55	LMP	might take some - some luck to get that, but
03	04	Ol	59	CMP	Here, you want -
03	04	02	03	CDR	Tape recorder still running?
03	04	02	04	LMP	Yes.
03	04	02	06	CMP	It doesn't matter, we've got 2 hours on that tape, and they don't care if you run out. As long as you're on BIT RATE, LOW.
Q 3	04	02	18	LMP	Okay, infinity, at f:ll - and 1/250th, huh?
03	04	02	28	CMP	Okay, let me get my - let me get my gouge out here. I got my gouge
03	04	02	30	CDR	You might want to back off a half stop to get the earth -
03	04	02	33	CMP	Are you - you black and white or color?
03	04	02	35	LMP	Color.



03	04	02	37	CMP	Alrighty.
03	04	02	38	IMP	Moon, 5.6; earth, 11; terminator, 1.8
03	04	02	ታ ታ	CDR	You think it's on your - your spotmeter reading for the earth?
03	04	02	54	CMP	Which way are you maneuvering now, friend?
03	04	02	58	LMP	5.6 at - 5.6 at 1/250th is probably
03	04	03	01	CMP	Are you rolling?
03	04	03	02	CDR	Rolling?
03	04	03	03	CMP	You are, aren't you?
03	04	03	04	CDR	I'm rolling right.
03	04	03	07	CMP	Boy, they rate some rough country over there.
03	04	03	09	CDR	You might get it coming sideways here; stand by in case it does. What's the AOS time?
03	04	03	15	LMP	It was 15 with the burn. 15:23, something like that.
03	04	03	23	CMP	Just be with you in 10 seconds, Neil; I just want to get my
03	04	03	27	LMP	We ought to be able to get it
03	04	03	28	CMP	book put back together here.
03	04	03	29	LMP	a couple of good shots.
03	04	03	33	CMP	The earth's going to be over here?
03	04	03	35	CDR	AOS, 76:15. That's exact
03	04	03	38	LMP	Can you verify that you got the state vectors transferred with the VERB 83?
03	04	03	41	CDR	I'll do that.
03	04	03	47	<u>LM</u> P	Now, what else we got?

03 04 05 13 LMP

		•
03 04 03 49	CDR	Coming up there.
03 04 03 53	LMP	Eyeballing and chattering. We got the burn status report? That's all?
03 04 04 02	CMP	Ready to go.
03 04 04 05	LMP	Okay, that looks good. Give me a VERB - 64.
03 04 04 12	CDR	What happened?
03 04 04 27	LMP	Ought to wash this window over here
03 04 04 28	CDR	You have a map so we can look at
03 04 04 30	LMP	Anybody got a
03 04 04 31	CMP	Yes, it
03 04 04 32	LMP	anybody got a Kleenex?
03 04 04 33	CDR	Yes, I think I've got one. Here you go.
03 04 04 40	CMP	Here's one; it's a little moist, though.
03 04 04 43	LMP	•••
03 04 04 49	CMP	Well, one more burn.
03 04 04 53	LMP	Two more.
03 04 04 57	CDR	You got two more.
03 04 04 59	LMP	Yes, got a few more.
03 04 05 05	CMP	Look at those craters in a row. You see them right - going right out there?
03 04 05 07	CDR	•••
03 04 05 08	CMP	Look at that line of them.
03 04 05 10	CDR	•••

•	03	04	05	15	CMP	Something really peppered that one. There's a lot less variation in color than I would have thought, you know, looking down?
	03	04	05	26	LMP	Yes, but when you look down, you say it's brownish color?
(03	04	05	29	CMP	Sure.
,	03	04	05	32	LMP	Oh, golly, let me have that camera back. There's a huge, magnificent crater over here. I wish we had the other lens on, but God, that's a big beauty. You want to look at that guy, Neil?
	03	04	05	43	CDR	Yes, I see him.
	03	04	05	45	LMP	He's coming your way.
	03	04	05	48	CDR	That dark spot.
	03	04	05	50	LMP	Oh, let me - here, let me
	03	04	05	53	CMP.	Well, there's no doubt that this is a little smaller than the earth
	03	04	05	5 7	LMP	Look at that one.
	03	04	05	58	CMP	would you look at that curvature?
	03	04	06	01	LMP	Where is that dark spot?
	03	04	06	02	CDR	The dark spot's right up here. You want to get the other lens on?
	03	04	06	06	LMP	Yes.
	03	04	06	07	CMP	Don't you want to get the earth coming up? It's going to be 9 minutes.
	03	04	06	11	LMP	Yes, let's take some pictures here, first.
	03	04	06	15	CMP	Well, don't miss that first one.
	03	04	06	16	LMP	See how am I doing. Yes, you're right.
	03	04	06	21	CDR	We'll need - we need to catch it about 10.
	03	04	06	27	CMP	Shoot, you're going to have plenty of passes.



03 04 06 30	LMP	Yes, right.
03 04 06 33	CMP	Plenty of earthrises, I guess.
03 04 06 37	CDR	Yes, we are.
03 04 06 38	CMP	Are we about there?
03 04 06 40	CDR	Boy, look at that crater. You can probably see him right there.
03 04 06 44	CMP	Yes, that's what I was talking about just a minute ago. It's kind of hard to believe that that's volcanic and formed by some faulting, isn't it? I don't believe that - but it's such a perfect straight line.
03 04 07 05	CMP	Hope none of those meteors come by right now.
03 04 07 18	CMP	Let me look through the sextant, Neil.
03 04 07 41	CMP	Well, where's the freaking earth going to be now? I'm confused.
03 04 07 46	LMP	In plane, I hope.
03 04 07 50	CDR	How are you doing on your roll there?
03 04 07 50 03 04 07 52		How are you doing on your roll there? Well, we got about another 60 degrees to go. When's AOS?
		Well, we got about another 60 degrees to go.
03 04 07 52	LMP	Well, we got about another 60 degrees to go. When's AOS?
03 04 07 52	LMP	Well, we got about another 60 degrees to go. When's AOS? 15 - we're 7 minutes away.
03 04 07 52 03 04 08 00 03 04 08 03	LMP CDR LMP	Well, we got about another 60 degrees to go. When's AOS? 15 - we're 7 minutes away. Okay.
03 04 07 52 03 04 08 00 03 04 08 03 03 04 08 37	LMP CDR LMP CDR	Well, we got about another 60 degrees to go. When's AOS? 15 - we're 7 minutes away. Okay. What a spectacular view!
03 04 07 52 03 04 08 00 03 04 08 03 03 04 08 37 03 04 08 48	LMP CDR LMP CDR CMP	Well, we got about another 60 degrees to go. When's AOS? 15 - we're 7 minutes away. Okay. What a spectacular view! God, look at that moon! Fantastic. Look back there behind us, sure looks like a gigantic crater; look at the mountains go-



03 04 11 59 LMP



huge! It is enormous! It's so big I can't even get it in the window. You want to look at that? That's the biggest one you ever seen in your life. Neil? God, look at this central mountain peak.

03 04 10 23	MS	•••
03 04 10 24	CMP	Isn't that a huge one?
03 04 10 26	CDR	Look at the Did you get some pictures of that?
03 04 10 29	CMP	Yes, I just took one. Can take another one here when he gets around a little better. It's fantastic!
03 04 10 35	CDR	That's kind of a foggy window.
03 04 10 37	CMP	That's a horrible window. It's too bad we have to shoot through this one, but - Oh, boy, you could spend a lifetime just geologizing that one crater alone, you know that?
03 04 10 51	CDR	You could.
03 04 10 53	CMP	That's not how I'd like to spend my lifetime, but - picture that. Beautiful!
03 04 11 01	LMP	Yes, there's a big mother over here, too.
03 04 11 07	CMP	Come on now, Buzz, don't refer to them as big mothers; give them some scientific name.
03 04 11 17	LMP	It sure looks like a lot of them have slumped down.
03 04 11 20	CMP	A slumping big mother. Well, you see those every once in a while.
03 04 11 26	LMP	Most of them are slumping. The bigger they are, the more they slump - that's a truism, isn't it?
03 04 11 41	LMP	That is, the older they get.
03 04 11 50	CDR	Well, we're at 180 degrees, and now we're going to want to stop that and start a slow pitchdown. We want to go



horizon.

We're not going to see the earth come up over the

03 04 1	.2 02	CDR	about 70 degrees.
03 04 1	2 03	CMP	It says pitchdown or pitchup?
03 04 1	.2 04	CDR	Pitchdown, so we're looking forward.
03 04 1	.2 06	CMP	Pitchdown, so we're looking forward, alright. I wonder what kind of a rate we ought to
03 04 1	.2 11	LMP	We got 4 minutes to get down.
03 04 1	.2 13	CMP	Alright.
03 04 1	.2 14	LMP	Never make it. There's a couple of new craters.
03 04 1	.2 25	CDR	There's a good view of that -
03 04 1	.2 29	LMP	Look warm down there, Neil?
03 04 1	.2 32	CDR	I sure can't tell.
03 04 1	.2 35	LMP	Looks hotter than hell to me. Boy, look at the size of that one.
03 04 1	.2 47	CMP	Golly! Whoo! Get another picture of that big fellow.
03 04 1	2 51	CDR	Yes. I'm going to take one out here of him.
03 04 1	2 59	LMP	I've got an Easter egg coming up, gentlemen.
03 04 1	L3 02	CDR	That's good. Gosh, it's lo'clock already.
03 04 3	L3 07	LMP	Hey, you know, we got a TV show at -
03 04 3	L3 14	MS	•••
03 04 3	L 3 15	CMP	Huh?
03 04 1	13 16	CDR	The next REV around, that is.
03 04 1	13 18	LMP	Before LOI 2.
03 04 1	L3 20	CDR	Yes.
03 04 1	L3 24	CMP	Could you give me a gimbal angle to pitch to?

03	04	13	26	CDR	What are you going to do on that one?
03	04	13	29	CMP	Oh, I guess - get 10 pictures of the moon.
03	04	13	36	LMP	What did you want, Mike?
03	04	13	39	CMP	A gimbal angle to pitch to - if it's pitchdown 70 - why, let's see, from 226, that's 70, that's 296?
03	04	13	54	LMP	Yes, you were at 2 -
03	04	13	58	CMP	296, I would guess. How many minutes we got - to AOS?
03	04	14	80	CDR	About another minute and a half.
03	04	14	09	IMP	(Coughing)
03	04	14	17	CMP	I rolled to slow - doubt that we'll make it. Oh, look what I got
03	04	14	32	CMP	Golly damn! A geologist up here would just go crazy.
03	04	14	40	IMP	You want the flight plan?
03	04	14	43	CDR	Yes, please.
03	04	14	57	CMP	Okay, we shouldn't take any more pictures on this roll until earth comes, I don't think; this is
03	04	15	01	CDR	About out?
03	04	15	02	CMP	just about out and it's on our last color roll, so we'll switch to black and white as soon as we get to earth.
03	04	15	07	CDR	We might make it in time.
03	04	15	09	CMP	Yes.
03	04	15	13	LMP	There it is, it's coming up!
03	04	15	15	CMP	What?
03	04	15	16	LMP	The earth. See it?



03	04	15	17	CMP	Yes. Beautiful.
03	04	15	21	LMP	It's halfway up.
03	04	15	23	CDR	We ought to have AOS now.
03	04	15	25	CMP	You got your
03	04	15	26	LMP	Right over the LM.
03	04	15	28	CDR	Are you set up?
03	04	15	30	LMP	Just about to be cut off by the LM. Boy, does that ever look beautiful in the sextant.
03	04	15	36	CMP	Have you got
03	04	15	37	CDR	Okay, how about MSFN -
03	04	15	39	CMP/LMP	You got them.
03	04	15	42	CDR	We're in OMNI
03 (04	15	45	LMP	DOWN VOICE BACKUP.
03 (04 :	15	46	CDR	Bravo.
03 (04 :	15	48	CC	Apollo 11, Apollo 11, this is Houston. Do you read? Over.
03 (04 :	15 !	52	LMP	Yes, we sure do, Houston. The LOI 1 burn just nominal as all getout, and everything's looking good.
03 (04	16 (00	CC	Apollo 11, Apollo 11
03 (05	41 :	15	CMP	That's why I'm trying to get it out.
03 (05	42	16	CDR	No alignment this REV, huh?
03 (05	43 (02	LMP	Mike, I guess the name of the game is to go back to - B OMNI?
03 (05 1	43]	LO	CMP	Huh?
03 (05 1	43]	L2	LMP	Go back to B in OMNI?



03 05 43 17	CMP	Well, let's see - when we come over the hill next time, we're supposed to have them on the high gain, I think.
03 05 43 25	CDR	Not sure of that.
03 05 43 29	CMP	•••
03 05 43 31	LMP	Did you use this thing?
03 05 43 33	CDR	No.
03 05 43 34	LMP	Well, let's get rid of it then; I can't see a crapping
03 05 44 26	LMP	77:44 - okay, - LOS is right on schedule.
03 05 44 35	CMP	77:50, we'll be at the prime meridian; now, I can set that map up so it'll tell us where we are.
03 05 44 43	CDR	Okay.
03 05 44 45	LMP	We - we're ahead on this eat period - we're behind on the last eat period or something. We got a
03 05 45 15	CMP	I think, Buzz, if you put - put the HIGH GAIN to MANUAL and go pitch 20 - yaw 360 - pitch minus 20, I guess
03 05 45 26	LMP	Minus 20; yes, that would be better.
03 05 45 28	CMP	and yaw 360
03 05 45 29	LMP	That's okay assuming I'm at the right attitude, but I ain't going to be at the right attitude - not without wasting a lot of gas. Put -
03 05 45 36	CMP	That's fine, but -
03 05 45 42	CDR	If you did, it would be very interesting that way.
03 05 45 46	LMP	Yes. Oh, crap.
03 05 45 55	CDR	We get HIGH GAIN and we get TV at the same time
03 05 45 58	CMP	Well, I better start maneuvering then; doggone it, I've been yawed out of plane somehow. Let's see,

we're pitched	down - we wa	nt to pitch	back up -
pitched down,	doggone it.	ACCEL COMM	AND, pitch
down.			

03 05 46 17	CDR	Okay, well - are we going to unlock the camera
		store and get all that claptrap put together?

03 05 48 19	CMP	Oh, shit; this pitch here is no good; 32, huh?
		Pitch 315 I want to be at, huh? Alright. They
		keep - all they do is they say ORB rate and that
		little attitude right there and right there applies
		to the rest of this page, all of that page, and
		over to this mage.

03 05 48 46 CDR Okav. so that's the one we'll d	03	05 48 46	CDR	Okav.	SO	that's	the	one	we'll	do
---	----	----------	-----	-------	----	--------	-----	-----	-------	----

റദ	05 48	50	CMP	Okav.	that 's	the	WAV	T t m	rolling.

U3	05 48	51	CDB	And we	.177	toko	the -	we'll	horra	HTCH	CATN	
U.S.	U7 40	וכו	CHUR	ANO WE		LHKE	1. TIP -	w ⇔	TIM.VP	חווזח	LTAIN	

^{03 05 48 54} CMP Yes.

03 05 48 55	CDR	and we'll get the camera out of the center
		window, if that looks reasonable.

03 05 49 02 CMP Okay.

03 05 40 06 CDR We'll have to g	ive them nictures of the moon.
---------------------------------	--------------------------------

03 05 49 07 CMP ... I've been plotting on them ... 50:05.

03 05 49 14 CDR We'll have a gouge as to where we are.

03	05	49	22	CMP	55 -
03	05	50	35	LMP	Outside, huh? Alright, the switch is set for outside.
03	05	50	41	CMP	Could I have that map that y'all were looking at before, that lunar map? Thank you.
03	05	51	03	CDR	Hmm - here comes the moon.
03	05	51	16	LMP	Really beautiful.
03	05	51	29	CDR	Hey, you
03	05	51	30	CMP	I wonder where we are.
03	05	51	31	CDR	we're going to stop here pretty soon, right?
03	05	51	33	CMP	Yes, at 315.
03	05	51	41	sc	(Whistling)
03	05	51	56	CMP	Man, that's really -
03	05	51	58	CDR	It really looks gray to me now.
03	05	52	07	CDR	?
03	05	52	10	LMP	right down toward the ground here.
03	06	22	10	CDR	and you could be busy getting up supplies if you
03	06	22	16	CMP	About a minute from AOS.
03	06	22	19	TWD	Okay, let's get out of this; let me get VERB 62. Okay, Mike?
03	06	22	22	CMP	Oh, I really need these, Buzz; I really need these goddam
03	06	22	26	LMP	Well, we're not going to have much of a TV unless we get high gain.
03	06	22	30	ĊMP	Alright.
03	06	22	32	IMP	I'll give it back to you

		COMIDENTIAL
03 06 22 50	CDR	You got yourself some rates going about like what you want?
03 06 22 55	LMP	You got - you got high gain right now, I mean the angles, right now.
03 06 23 00	CMP	And we're 23 - we're 30 seconds from AOS, so those angles should be okay. You reading them?
03 06 23 08	CDR	Minus 30 pitch
03 06 23 10	CMP	Yes.
03 06 23 11	CDR	150 yaw, okay.
03 06 23 12	LMP	No, that's not 150 - that's 15. Isn't it?
03 06 23 14	CDR	Just a second. Yes, minus - I'm sorry, minus 31 and plus 15. Right. You got it?
03 06 23 27	CMP	Yes.
03 06 23 34	CDR	I don't know what f-stop I ought to be at - Well - See what it's doing, Mike?
03 06 23 42	CMP	•••
03 06 23 44	CDR	The flicker I don't know about, the white dot is
03 06 23 47	LMP	Yes, the flicker
03 06 23 48	CDR	the flicker is what I'm - Nothing I can
03 06 23 50	CMP	Okay, we got it solid.
03 06 23 52	CDR	nothing you can do about the flicker.
03 06 23 55	CMP	Got it solid on AUTO.
03 06 24 07	LMP	Houston, Apollo 11. Are you picking up our signal okay?
03 07 48 01	CMP	Another 5 minutes, Neil babe.
03 07 48 05	CDR	Okay.

03	07	48	20	LMP	This pitch angle is quite a bit off nominal; 196 instead of 212.
03	07	48	24	CMP	Umm.
03	07	48	26	LMP	16 degrees.
03	07	48	28	CMP	Yes, Shaffer screwed up - got to get his eccentric orbit.
03	07	49	21	CMP	We is there.
03	07	49	27	CDR	Okay, I think I got Denebola in sight; let me look at the - Sure enough, I do. And it's good enough in the telescope; let me check it through the sextant. It's even in the sextant.
03	07	49	41	CMP	Beautiful! Fantastic!
03	07	49	44	LMP	Let's burn.
03	07	49	45	CDR	That's MANUAL and ZERO - ZERO and MANUAL.
03	07	49	51	CMP	We done paid our debt to society; we done made a star check. 79:50 -
03	07	49	58	CDR	It used to be that you couldn't get control on LOI 2; that any burn, any attitude you made was safer than the regular attitude, but that isn't true any more.
03	07	50	07	LMP	Yes.
03	07	50	09	CMP	Okay, we got the OPTICS, ZERO?
03	07	50	14	LMP	Yes, I'm sure it is.
03	07	50	16	CMP	And we're not going to do any VERB 41, NOUN 91, any of that stuff
03	07	50	20	LMP	No
03	07	50	21	CMP	so you can - enter on this one.
03	07	50	26	CDR	Okay. OPTICS, ZERO, ZERO, huh?
03	07	50	29	CMP	No!

03 07 52 07 LMP

CONFIDENTIAL

03 07 50 31	CDR	Supposed to be 0.7.
03 07 50 32	CMP	Oh.
03 07 50 33	CDR	Okay?
03 07 50 35	CMP	VERB 37, ENTER; 40, ENTER.
03 07 50 46	CMP	How does that look?
03 07 50 48	CDR	Looks beautiful. You enter on it, huh?
03 07 50 51	CMP	No. Leave it there.
03 07 50 52	CDR	Alright.
03 07 50 56	CMP	Align spacecraft roll, GDC ALIGN.
03 07 51 06	CDR	Yes, here we go doesn't look bad.
03 07 51 10	CMP	No, I just got through aligning it a little while ago.
03 07 51 42	CMP	Okay, GDC's aligned.
03 07 51 46	CDR	Okay.
03 07 51 48	LMP	Check the circuit breakers.
03 07 51 50	CMP	Alright. I got
03 07 51 54	LMP	SCS circuit breakers.
03 07 51 56	CMP	SCS; they're all in.
03 07 51 58	LMP	SPS, 12, closed.
03 07 52 00	CMIP	SPS, 12 of them.
03 07 52 02	LMP	ATT DEADBAND, MINIMUM.
03 07 52 04	CMP	MINIMUM.
03 07 52 05	LMP	RATE, LOW?
03 07 52 06	CMP	RATE, LOW.

* CONFIDENTIAL

LIMIT CYCLE, ON?

03	07	52	08	CMP	ON.
03	07	52	11	LMP	MAN ATT, three, to RATE COMMAND.
03	07	52	14	CMP	Okay, MANUAL ATTITUDE, three, RATE COMMAND. And - sunrise.
03	07	52	23	LMP	Sunrise's going to be 52:10 - and I missed
03	07	52	31	LMP	MAN ATT, three, to RATE COMMAND, you got that?
03	07	52	33	CMP	Three, RATE COMMAND.
03	07	52	34	LMP	BMAG MODE, three of them, to RATE 2.
03	07	52	35	CMP	Three to RATE 2.
03	07	52	36	LMP	ROT CONTROL POWER, DIRECT, two of them, OFF.
03	07	52	38	CMP	OFF - OFF.
03	07	52	41	LMP	SCS TVC, two, to RATE COMMAND.
03	07	52	44	CMP	Two to RATE COMMAND.
03	07	52	45	LMP	TVC GIMBAL DRIVE, PITCH and YAW, AUTO.
03	07	52	49	CMP	PITCH and YAW, AUTO.
03	07	52	52	LMP	Okay, what time do you have?
03	07	52	54	CMP	Okay, we've got - 18 minutes, roughly.
03	07	53	04	LMP	That TVC gimbal drive's taking up the power?
03	07	53	09	CMP	TVC
03	07	53	10	LMP	Putting out?
03	07	53	11	CMP	SERVO POWER?
03	07	53	12	LMP	No. The TVC GIMBAL DRIVE, PITCH and YAW, to AUTO. That didn't do anything, did it?
03	3 07	53	19	CMP	No. No, that didn't do a thing; servo power's what takes it.
03	3 07	53	28	CDR	You know not to leave them on too long.
~ •					



- 03 07 53 42 LMP 19 seconds to ullage; two jets.
- 03 07 53 45 CMP Okay, 19 seconds, two jets.
- 03 07 53 50 LMP A valves only.
- 03 07 53 52 CMP Okay.
- 03 07 54 06 LMP What did you get out of P30 as far as h_a and h_p ?
- 03 07 54 10 CDR I got the right numbers.
- 03 07 54 12 LMP 65.7, 53.7?
- 03 07 54 16 CDR You got these?
- 03 07 54 23 LMP Yes. 65.6, 54.6. ... should get those up.
- 03 07 54 29 CDR ...
- 03 07 56 21 LMP Now, let's see, we can take off the 16-millimeter magazines and the 70-millimeter magazines.
- 03 07 56 44 CMP I've got your stopwatch.
- 03 07 57 46 CDR Okay, burn time is -
- 03 07 57 49 CMP Light the motor.
- 03 07 57 50 CDR -- 17 and 1 second overburn, almost ... minutes.
- 03 07 57 57 CMP Do it right here.
- 03 07 58 07 LMP When's T_{ig}?
- 03 07 58 09 CMP 11.
- 03 07 58 10 CDR 80:11:36.
- 03 07 58 22 CMP 17 seconds 17 plus 1, huh?
- 03 07 58 49 LMP Those little fluorescent things on there must be from the heat and transfer.
- 03 07 58 54 CDR Where are they? On the command module?
- 03 07 58 56 LMP No.

03 07 58 57	CDR	On the LM?
03 07 58 58	LMP	No.
03 07 58 59	CDR ·	I don't know, but the command module's got about
03 07 59 01	LMP	Little fluorescent - circles?
03 07 59 04	CDR	There's one of them.
03 07 59 07	LMP	There's some in a lot of failures.
03 07 59 10	CMP	The only thing is all the engineering that went into those damn things, too. There's a lot of time and money down the pipe.
03 07 59 15	LMP	I mean, this big monstrosity out here, it fails -
03 07 59 17	CDR	Hey, we're coming up - You can see the horizon -
03 07 59 38	CMP	See if that looks pretty good - through the sextant and see if that doesn't come up.
03 07 59 47	CMP	Zap.
03 07 59 56	LMP	Sure has been back here.
-5 -1 // /-		
03 08 00 05	CMP	Poor old LM is contaminated; it's got urine particles all over it; and, the way the light's shining here, they look yellow. You know, those little - I guess it probably is a little - solid now, the - everything else has boiled off and it's left a little solid.
		particles all over it; and, the way the light's shining here, they look yellow. You know, those little - I guess it probably is a little - solid now, the - everything else has boiled off and it's
03 08 00 05		particles all over it; and, the way the light's shining here, they look yellow. You know, those little - I guess it probably is a little - solid now, the - everything else has boiled off and it's left a little solid.
03 08 00 05	CDR	particles all over it; and, the way the light's shining here, they look yellow. You know, those little - I guess it probably is a little - solid now, the - everything else has boiled off and it's left a little solid, huh?
03 08 00 05 03 08 00 23 03 08 00 26	CDR LMP	particles all over it; and, the way the light's shining here, they look yellow. You know, those little - I guess it probably is a little - solid now, the - everything else has boiled off and it's left a little solid, huh? solid urine particles are
03 08 00 05 03 08 00 23 03 08 00 26 03 08 00 29	CDR LMP CDR	particles all over it; and, the way the light's shining here, they look yellow. You know, those little - I guess it probably is a little - solid now, the - everything else has boiled off and it's left a little solid. , huh? solid urine particles are I guess. Wait until the back contam - forward contamination

					. . ▼
03	80	00	58	CMP	You're not - you've got plenty of black and white film, don't you?
03	80	01	01	CDR	Yes, plenty of black and white film.
03	80	01	04	LMP ·	terminator, 4.
03	80	01	07	CMP	Use as much as you want of anything you want. 80 millimeter, 250, it's all good.
03	80	01	20	CMP	We got 20 minutes until T _{ig} . Oh, excuse me, 10 minutes - 10 minutes until T _{ig} , excuse me. A little over 10 - 80:11
03	08	01	31	LMP	Give me a call at about 7 minutes to go.
03	80	01	35	CMP	Okay, right now -
03	80	01	36	CMP	MARK it.
03	08	01	41	LMP	Yes, siree; that there is rough - rough terrain.
03	80	01	54	LMP	I've got kind of an idea that I'm going to be getting a picture of that
03	80	02	44	LMP	all those characters back there.
03	80	03	16	CMP	8 minutes until T _{ig} .
03	80	03	48	LMP	Boy, there's a crater right in the side of the wall.
03	80	03	54	CMP	It's a much bigger crater, and I'll be damned if it doesn't look like it just went in sideways.
03	08	04	02	CDR	Okay, 7 minutes. Okay?
03	80	04	13	LMP	going to do it -
03	08	04	18	CMP	Buzz, you want to read us that checklist; we'll use my panel chart. Which checklist would you like?
03	08	04	32	LMP	Alright, MAIN BUS TIES coming ON.
03	08	04	34	CMP	Okay. 7 minutes -
03	08	04	37	CMP	MARK.

- 03 08 04 40 CMP AC's ON DC's ON.
- 03 08 04 46 LMP TVC SERVO POWER, number 1, AC 1.
- 03 08 04 48 CMP AC 1.
- 03 08 04 50 LMP TVC 2, AC 2.
- 03 08 04 51 CMP AC 2.
- 03 08 04 52 LMP TRANS CONTROL POWER, ON.
- 03 08 04 54 CMP TRANSLATION CONTROL POWER.
- 03 08 04 56 LMP ROTATION CONTROL POWER, NORMAL, number 2, to AC.
- 03 08 04 58 CMP AC.
- 03 08 04 59 LMP ROTATIONAL HAND CONTROLLER, number 2, ARMED.
- 03 08 05 01 CMP Number 2, ARMED.
- 03 08 05 16 IMP Oh, I see those current current ... went down on the fuel cells. ... right down here.
- 03 08 05 24 CMP The batteries are carrying the -
- 03 08 05 34 CDR 6 minutes.
- 03 08 05 52 CMP About ready for a gimbal motor or two?
- 03 08 05 55 LMP Alright. Let's try PITCH 1, YAW 1.
- 03 08 05 58 CMP Here comes PITCH 1 -
- 03 08 05 59 CMP MARK it.
- 03 08 06 00 LMP Got it.
- 03 08 06 01 CMP YAW 1 -
- 03 08 06 02 CMP MARK it.
- 03 08 06 03 LMP Got it.
- 03 08 06 04 CMP Okay.



					•
03	80	06	05	LMP	TRANSLATION CONTROLLER, clockwise.
03	80	06	06	CMP	Clockwise.
03	80	06	07	LMP	Verify no MTVC.
03	08	06	11	CMP	Verified.
03	08	06	12	LMP	Alright.
03	08	06	14	CMP	GIMBAL MOTORS, PITCH 2 and YAW 2, ON. PITCH 2 -
03	08	06	17	CMP	MARK it.
03	08	06	18	LMP	Got it.
03	08	06	19	CMP	YAW 2 -
03	08	06	20	CMP	MARK it.
03	08	06	21	LMP	Got it.
03	08	06	23	CMP	Set GPI trim.
03	08	06	26	CMP	Okay, what numbers do we use?
03	08	06	31	CDR	166 - and let me see - and minus 0.81.
03	08	06	43	CMP	Plus 166 and minus 0.81?
03	08	06	47	CDR	Yes.
03	08	06	48	CMP	Verify MTVC. Okay, there's trim set -
03	08	06	53	CDR	See if we nulled residuals and all that
03	08	06	55	CMP	MTVC is verified.
03	08	06	58	CDR	time on it - what? Okay.
03	08	07	01	LMP	Alright, TRANSLATION CONTROLLER, NEUTRAL.
03	08	07	04	CMP	NEUTRAL.
03	80	07	06	LMP	Verify GPI returns to zero, zero.
03	08	07	08	CMP	Verified.

03	80	07	09	LMP	ROT CONTROL POWER, number 2 - ROT CONTROL POWER, NORMAL, number 2, to AC/DC.
03	08	07	14	CMP	AC/DC.
03	80	07	15	LMP	SPACECRAFT CONTROL, CMC, verify.
03	80	07	17	CMP	CMC verified. How are the needles, Buzz? Showing up good?
03	08	07	21	LMP .	No, we don't need it yet. Alright, EMAG MODE, three of them, to ATT 1/RATE 2.
03	80	07	24	CMP	ATT 1/RATE 2.
03	08	07	26	LMP	ENTER.
03	08	07	28	CMP	ENTER.
03	80	07	29	LMP	You got a 204?
03	08	07	30	CMP	Yes.
03	08	07	31	LMP	SPACECRAFT CONTROL, CMC and AUTO, huh?
03	08	07	33	CMP	Yes.
03	08	07	34	LMP	Alright.
03	08	07	35	CMP	And we got 4 minutes until Tig.
03	80	07	38	CDR	Okay, go. Up - down - zero. It really shakes. Up - down - zero.
03	80	07	48	CMP	Which way's it shaking, can you tell? Pitch and yaw?
03	80	07	54	CDR	I don't know; it goes up more on the yaw needle than the pitch needle, but I'm not sure that's indicative of anything except needle sensitivity.
03	80	80	01	CMP	Okay, did it go to?
03	80	80	02	CDR	Yes, it did OFF and the OFF.
03	80	.08	12	LMP	ROTATION CONTROL POWER, DIRECT, two of them, to MAIN A/MAIN B.



03 08 08 17	CMP	MAIN A/MAIN B.
03 08 08 20	LMP	SPS HELIUM VALUES, verified AUTO; LIMIT CYCLE, OFF
03 08 08 26	CMP	LIMIT CYCLE, OFF.
03 08 08 27	LMP	FDAI SCALE, 50/15.
03 08 08 28	CMP	Okay.
03 08 08 30	LMP	At 2 minutes, A is coming on - DELTA-V THRUST, A.
03 08 08 33	CMP	Okay. And that's all we use is A. 3 minutes to go.
03 08 08 46	LMP	I like the neat way he's got his - safety belt on should be about in the right place.
03 08 09 05	CDR	belt for transposition and docking
03 08 09 11	. CMP	Okay, coming up on 2 minutes; I'll get DELTA-V THRUST, NORMAL, A, ON, and that's the only bank we'll use.
03 08 09 38	CMP	DELTA-V THRUST, NORMAL, A, is ON.
03 08 09 41	LMP	TRANSLATION CONTROL, ARMED.
03 08 09 42	CMP	ARMED.
03 08 09 44	LMP	ROTATION CONTROL, ARMED?
03 08 09 45	CMP	ARMED.
03 08 09 48	LMP	TAPE RECORDER - COMMAND RESET.
03 08 10 01	LMP	BIT RATE, FORWARD.
03 08 10 05	5 CMP	Okay, 19 seconds ullage this time.
03 08 10 55	6 CMP	Okay, stand by for
03 08 11 03	s MS	•••
03 08 11 07	' LMP	EMS MODE to NORMAL?
03 08 11 08	3 CMP	EMS MODE, NORMAL. Stand by for ullage



03 08 11 17 LMP 20, 19 -

03 08 11 19 CMP Ullage.

03 08 11 21 LMP You got the ullage?

03 08 11 22 CMP Yes.

03 08 11 23 LMP Okay. ...?

03 08 11 27 CMP Yes. Whoops -

03 08 11 29 LMP You want this ...? Alright.

03 08 11 32 CMP ... and THRUST B.

03 08 11 37 LMP A?

03 08 11 39 CMP A, open.

03 08 11 44 CDR She's holding - she's holding - ... looks good.

03 08 11 50 CMP She's all over.

03 08 11 51 CDR Okay, stand by for shutdown -

03 08 11 53 CDR SHUTDOWN.

03 08 11 54 IMP Shutdown, two valves, closed; two, barber pole.

O3 08 11 56 CDR Okay, DELTA-V THRUST, NORMAL, A, is OFF; stand by for the GIMBAL MOTORS, OFF.

03 08 12 00 CMP PITCH 1, OFF -

03 08 12 01 CMP MARK.

03 08 12 02 LMP Got it.

03 08 12 03 CMP YAW 1, OFF -

03 08 12 04 CMP MARK.

03 08 12 05 LMP Got it.

03 08 12 06 CMP PITCH 2, OFF -

03 08 12 07 CMP MARK.

03	80	12	80	LMP	Got	it.

03 08 12 59 CMP Three to RATE 2.

03 08 13 01 CMP MAX.

^{03 08 12 47} CMP Okay, we're - we're in DAP control.

^{03 08 12 55} CDR Yes - ...

^{03 08 12 57} CMP Okay.

					COMPLITIAL
03	08	13	02	LMP	PCM BIT RATE going to LOW. ROT CONTROL POWER, DIRECT, two of them, OFF.
03	08	13	04	CMP	OFF.
03	08	13	05	Γ W Β	Circuit breakers, PITCH 1, YAW 1, PITCH 2, YAW 2, OPEN? Proceed and go to VERB 82. No!
03	08	13	21	CMP	Why not?
03	80	13	22	LMP	That isn't what it says - it says and go to POO
03	.08	13	25	CDR	You get this -
03	80	13	28	LMP	I want to get the circuit breakers -
03	80	13	32	CMP	Up to, and I want to get AVERAGE g off, there we go, it's in POO - VERB 82.
03	80	13	42	LMP	All those listening to the tape, please report that - we need a change in the checklist.
03	80	13	47	CDR	66.1 by 54.4; now you can't beat that.
03	08	13	51	LMP	No, this is about
03	80	13	52	CMP	That's right downtown.
03	80	13	55	LMP	this is 65.7
03	08	13	57	CMP	By 5 ¹ 4 point
03	80	14	00	LMP	We're more elliptic now, huh?
03	80	14	05	CMP	That's about as close as you're going to get.
03	08	14	07	LMP	Yes, I bet we never get circular.
03	80	14	10	CDR	Hey, have you got any more circuit breakers - I mean any more switches for me?
03	80	14	14	LMP	No. When everybody likes this one, why don't you try VERB 83 or a VERB 66 or a - suit yourself. See how much you put in.
03	08	14	33	CMP	158.



03 08 15 45 CDR

CONFIDENTIAL

03 08	14 36	LMP	15.8, huh?
03 08	14 37	CDR	158.
03 08	14 40	LMP	Or 158, that's about right. Okay.
03 08	14 43	CMP	Everybody happy with that?
03 08	14 44	LMP	That's reasonable.
03 08	14 46	CMP	VERB 66; want to have a vote on VERB 66?
03 08	14 49	CDR	No!
03 08	14 50	CMP	Everybody in favor of VERB 66 raise their right arm.
03 08	14 51	LMP	Yes, yes.
03 08	14 57	LMP	Okay, check it again Well, let's see; we didn't gain any on the old PUGS that time; we're still 0.2 behind.
03 08	15 14	CDR	Oh, I suspect you're right; we probably never will
03 08	15 17	LMP	No. We should have wrapped that thing up during
03 08	15 24	CDR	Check the increase that time?
03 08	15 26	<u>LM</u> P	Huh?
03 08	15 27	CDR	Did you check the increase that time?
03 08	15 29	LMP	If it increased, it's going to stay increased from now on.
03 08	15 33	CDR	Okay.
03 08	15 34	LMP	But I waited for it to start an upward trend on the first burn.
03 08	15 37	CDR	Understand; that's alright.
03 08	15 41	CMP	Alright - back to the flight plan.



... 33, as I remember it - the right number - -

P	age	Q5
	موج	7/

Dav	4



03 08 15 52	LMP	
03 08 15 56	CMP	Yes, roll 180, pitch down 81, ORB rate. God damn, here comes the draft again.
03 08 16 11	CDR	Okay, we're supposed to start charging battery A.
03 08 16 18	CMP	Charge battery A, huh?
03 08 16 22	CDR	Let's see what we have; SPS monitor check
03 08 16 30	CMP	Two breakers out there; two breakers out there - BAT B, BAT B. BAT A, you say - Neil?
03 08 16 42	CDR	BAT A, yes - if you please. Charging BAT A, then on to
03 08 16 48	LMP	Then roll 180, and then we'll talk about this pitchdown, alright?
03 08 16 52	CDR	Then you might as well go to your - 293 INERTIAL, I guess.
03 08 17 05	CMP	Man, that's a gas waster. Soon as I get around here, I'll start it. We'll pass through ORB rate at some point. Takes forever and a day to get around here.
03 08 17 31	LMP	It's going to be a long time before that battery gets back up to 39-1/2 volts.
03 08 17 45	LMP	We done plumb tuckered that one out.
03 08 17 49	CDR	LOI 1 could've got to it, I imagine.
03 08 17 52	CMP	Yes.
03 08 18 14	LMP	Are you going to maintain ORB rate?
03 08 18 17	CMP	Yes, I guess so. It's going to be sort of a pass-through ORB rate kind of thing because, see if I whip - do it in a hurry, why I got to pitch down 80 degrees, stop the pitch, or stop almost all of it, except for the ORB rate amount. That's going to waste a hell of a lot of gas.
03 08 18 32	LMP	Do we have to do anything - to the 0 ₂ to pressurize

the LM?

P	age	96

Day 4

		<u> </u>
03 08 18 39	CDR	No, we haven't - small enough - DELTA-P -
03 08 18 46	LMP	That's 0.9.
03 08 18 48	CDR	0.9?
03 08 18 49	LMP .	Yes.
03 08 18 50	CMP	Yes, we have to build up pressure a little bit.
03 08 18 55	CDR	Build up that cabin pressure just a little bit, and I'll start the DIRECT O2 valve, OPEN.
03 08 18 57	LMP	It says observe the lunar surface.
03 08 19 02	CMP	That's what it says you ought to supposed to be doing.
03 08 19 14	LMP	It's brown; it's brown.
03 08 19 17	CMP	Brown all around. There's no doubt which way that - little crater hit.
03 08 19 42	LMP	Here's that same one going by again, Neil, remember? That bright job?
03 08 19 51	CDR	Yes.
03 08 20 03	LMP	Man, there's white stuff all over - and it's black right around the rim.
03 08 20 10	CMP	Hey, well, I'm - while this thing's rolling over, I'm going to take a pee; I'm going to go pee.
03 08 20 16	CDR	180, if you don't mind.
03 08 20 18	LMP	That's a spectacular crater.
03 08 20 23	CDR	Did you shoot some pictures while you were over there?
03 08 20 25	CMP	No, it's just going by - we'd better get it later; there will be better times. If the damn antenna isn't in the way -
03 08 20 42	CMP	Boy, there must be nothing more desolate than to be inside some of these small craters, these

CONFIDENTIAL

conical ones.



03 08 20 50	CDR	People that live in there probably never get out.
03 08 20 54	CMP	Yes, I think you're right. Boy, you can really see the slumping, though. Most of the - You can see where it's all gathered down in the bottom in the corner; you know, on the edge - where a lot of the white stuff has dribbled on down - and evidently it gets covered over after a while with a - a darker layer. There's always a certain amount of the white stuff right in the edges. Pretty characteristic of all of these - white conical ones.
03 08 21 50	CMP	Yes, you know, you can change the color of what you're looking at by moving your head to a different spot in the window - and looking in a different direction.
03 08 22 25	LMP	And that must be big right down there.
03 08 22 45	CMP	I haven't heard any woo-woo's.
03 08 22 49	CDR	Is there something we should be woo-wooing about?
03 08 22 56	CMP	Wait until we get the VHF on, then we'll hear the woo-wooing.
03 08 22 59	CDR	Okay.
03 08 23 18	LMP	Man, I sure hate to say it based on looking through this monocular, but there's a white spot that's just like a crater - looks like an awful lot under these small fresh ones in the bottom of this rather old crater, but right in the center of it, it looks like instead of there being a crater, looks like it's a rock My eyes deceiving me.
03 08 23 51	CMP	How's our roll doing, Neil?
03 08 23 53	CDR	Oh, you got about 30 degrees to go.
03 08 23 55	CMP	Oh, boy!
03 08 23 56	CDR	Okay.
03 08 23 58	LMP	How far you going to roll?



COMPIDENTIAL

					·
03	80	24	00	CMP	Over and over.
03	80	24	30	CDR	Got that DIRECT 02, didn't you?
03	08	24	33	CMP	Yes, just a tiny bit.
03	80	24	34	CDR	Okay.
03	08	24	42	CMP	It'd be kind of interesting to see some of this dump go on straight from polar orbit. Wonder how long it's going to take before it impacts?
03	08	24	53	CDR	It obviously - is not really in polar orbit if it's going off - going off that way. Yes, it's inclined to the small angle.
03	08	25	03	CMP	Sure looks like it.
03	08	25	04	CDR	It's going straight out there through. That's real funny.
03	80	25	13	LMP	Son of a gun, that one's got a little - little curve on it.
03	80	25	23	CMP	Would you believe that, Neil? One went out and curved around like that. Can you explain that?
03	08	25	32	CDR	I guess it just glanced off another particle or something.
03	08	25	35	CMP	Oh, no, no, no, no; if it's curved.
03	08	25	40	CDR	It had a little bubble in it that came to the surface and went kapoom and
03	80	25	43	LMP	No
03	80	25	44	CMP	There's atmospheric drag up here.
03	08	25	47	CDR	departed it with a little DELTA-V.
03	08	25	49	LMP	I think what's really happening is - we're rolling and - it's changing the angle that I'm looking out the window.
03	80	25	55	CMP	Let's see, I want to pitch down 80 degrees to 293, down 293, I believe that, I wonder what rate would be reasonable -



03	80	26	10	CDR	Okay, it's about 7 minutes until AOS.
03	80	26	17	CMP	Down 80 degrees in 7 minutes, that's - let's see, about 10 degrees per minute, 10 degrees per minute is -
03	80	26	31	CDR	floating up here -
03	80	26	33	CMP	61
03	80	26	38	LMP	Well, Mike probably let him out.
03	80	26	45	CMP	Okay, that ought to almost get it there and, damn, I don't want to see any more than that.
03	08	26	58	LMP	You can open the battery pad.
03	08	27	11	CMP	That ought to be enough.
03	80	27	31	LMP	•••
03	08	28	02	CMP	Alright, where are we? We're pitching down. Gee, it's too bad we can't stop right here and observe the earth come up. You know, we ought to get that picture one time.
03	80	28	20	CDR	We probably can do it. You could stop it right here if you wanted to spend the gas.
03	80	28	25	CMP	Yes. That's the only trouble, the doggone gas. What are you on?
03	08	28	42	CMP	A picture looking out over the LM as well.
03	08	28	45	CDR	Yes.
03	80	28	46	LM P	Shouldn't be a bad picture. Why don't we stop it?
03	08	28	48	CMP	Okay.
03	80	28	56	CDR	We ought to be able to get high gain from this attitude, shouldn't we?
03	08	29	10	CDR	Think we ought to get the long lens on, Mike?
03	80	29	12	CMP	Yes, we ought to get the 250 - we ought to do it at 250.

03 08 29 14	CDR	You've got 4 minutes; that's plenty. Now, we're going to want to
03 08 29 22	CMP .	Are we at a good enough attitude? I hope so. We are out this window, babe, but we're not out that one. If the earth is right there, that's where it's coming up, huh? Better be.
03 08 29 34	CDR	You want color?
03 08 29 35	CMP	Ah
03 08 29 37	CDR	We better have color.
03 08 29 38	CMP	Yes, we want color.
03 08 29 49	LMP	I got a clean window over here so don't sweat that one too much.
03 08 29 53	CMP	250 - hand me your camera, Neil, and I'll change it.
03 08 29 59	CDR	Who's got the Hasselblad?
03 08 30 07	LMP	Probably over there on the shelf.
03 08 30 09	CDR	We got it. First quad is in - back is
03 08 30 14	LMP	That wall of that crater looks pasty through the sextant. Great big chunks of white stuff that just slumped down.
03 08 30 29	CDR	Did you get? If you get too far over here, we may have to watch our pitch angle. We're good right now.
03 08 30 40	LMP	•••
03 08 30 41	CDR	ORB rate -
03 08 30 45	CMP	No, we're not ORB rate.
03 08 30 48	CDR	The earth's going to be coming ORB rate at us.
03 08 30 53	CMP	•••
03 08 31 01	CDR	Okay. Let's see, I've got to pitch up a tad then

03 08 31 06	CMP	Okay, I've still got f:8 and
03 08 31 10	CDR	250th at f:8, I think we can do it, and infinity.
03 08 31 16	CMP	I don't know; what's the matter with where you had it?
03 08 31 19	CDR	Oh, son of a gun! (Laughter) We're going back-wards. Oh, well.
03 08 31 28	LMP	Oh dear. Dumbkopf!
03 08 31 32	CMP	That's it, I think, there, Neil - so pitch down.
03 08 31 36	LMP	Prior planning prevents poor performance.
03 08 31 38	CDR	Thank you. Is that right, Buzz?
03 08 31 40	CMP	All that - Where'd you ever hear that one, Buzz?
03 08 31 45	LMP	I can't think.
03 08 32 12	LMP	Oh, that's a bright one; I got to get that one
03 08 32 16	CMP	No lie!
03 08 32 25	CDR	150 - you don't want to take too many on this.
03 08 32 30	CMP	No. Might as well put the other one back on.
03 08 32 35	CDR	Well, you might save that for some earth shots.
03 08 32 49	LMP	Wow!
03 08 32 53	CDR	•••
03 08 32 55	CMP	You got it, huh?
03 08 33 04	LMP	I think it focused the second one a little bit better. I think it's beautiful. Just fabulous. Not really sure what you're looking at - but there's some mighty big fresh rocks down in that crater.
03 08 33 37	LMP	The walls actually look pockmarked. Sure enough, and they're not filled in. Pockmarked and it looks like somebody's painted white paint vertically down the edges and then it's been eaten away.

03	80	34	15	LMP	that one into the LM.
03	08	34	38	CMP	Here is the earth. Hey, I got the view over here.
03	08	34	1414	LMP .	I guess I'd better get the high gain off, hadn't I?
03	08	34	49	CDR	Did it just come up?
03	80	34	50	CMP	Yes.
03	08	34	53	LMP	We need that
03	80	34	56	CMP	Do we still got high gain?
03	80	34	58	CDR	Yes.
03	80	35	01	CMP	It's says minus 67 and zero.
03	80	35	06	LMP	Minus 67 and zero.
03	08	35	09	CMP	And zero.
03	08	35	10	LMP	Okay, MANUAL - and - AUTO - medium. There we go. Can't make up his mind between zero and - 360. Okay, we got them.
03	80	35	30	CDR	Okay.
03	08	35	31	CC	Apollo 11, Houston
03	80	35	35	CDR	Do you want to talk to them?
03	80	35	39	CDR	Roger, Houston. Burn status report follows: DELTA-T zero; burn time, 17; angle through the
					pad values, DELTA-VG _X was plus 0.3; VG _Y , minus 0.0;
					VG_Z minus 0.1; DELTA- V_c , minus 5.2; fuel, 362; OX, 364; unbalance, plus 50, and a postburn NOUN 94, 66.1 by
03	09	40	25	LMP	Well, they look like they were made to go - That's - that's it, isn't it? Weren't they made to put here so you stow them by putting them on here instead of the way we do it?

03 09 40 40 CDR ...

03	09	40	50	CMP	Then we only have to decide what - what's supposed to go here.
03	09	40	55	LMP	I two of them.
03	09	41	01	CMP	Both of those - those things are in here.
03	09	41	05	CDR	worry about nothing goes in there
03	09	41	22	cc	Hello, Apollo 11, Houston. We've played back the LOI 2 burn. It looks really good to us. The systems were all good. We got an orbit on the limited amount of tracking at 65.4 by a 53.9. Over.
03	09	41	39	CDR	Sounds good, Houston.
03	09	41	41	LMP	I need that film now.
03	09	41	44	CDR	Okay.
03	09	41	46	LMP	•••
03	09	41	58	CDR	Okay, want to get film. It's a long trip to the film container.
03	09	42	32	CMP	You want something?
03	09	42	33	CDR	Oh, shoot. I'm going to have trouble getting in there.
03	09	43	39	CMP	How's it going, Neil? You getting any?
03	09	43	41	CDR	•••
03	09	43	59	CDR	Well - Buzz, the 70-millimeter container's only got one black and white and one color in it - Isn't it supposed to
03	09	44	16	CMP	That's - that's not - that's mine.
03	09	44	19	LMP	You've got the wrong one.
03	09	44	20	CMP	No, that's not the right one.
03	09	44	23	CDR	The one
03	09	44	24	CMP	The one you want, Neil, is way over here in - R-13.

03	09	44 3	32	LMP	No, it's not in there; it was on my girth shelf.
03	09	44 3	34	CMP	Okay.
03	09	44 3	35	CDR .	Oh, okay, there it is. Did you get that one put back?
03	09	44 3	39	CMP	No, but I will.
03	09	1414 14	+l	CDR	Okay, appreciate it. I had it in my mind that - our
03	09	1414 1	+ 7	CMP	You want to do something to the polarizing filter, Neil?
03	09	44 5	59	CDR	Uh
03	09	45 C	00	CMP	I'll stick it up there on the ceiling. There's a
03	09	45 ()2	CDR	not really.
03	09	45 (03	CMP	we got room for it up there.
03	09	45 2	29	CMP	You want the 16-millimeter while you're down here, Neil?
03	09	45 3	31	CDR	Yes.
03	09	45 3	32	CMP	The 16-millimeter bag as well?
03	09	45 3	33	CDR	Yes, I'll take that one, too.
03	09	45 3	36	LMP	Okay.
03	09	45 5	59	CMP	Well, that - damn stuff won't stick. Haven't got a piece of Velcro on there yet.
03	09	46 3	10	CDR	You're not
03	09	47 3	34	CMP	Man, can't you stop some of that racket up there?
03	09	47 3	38	LMP	Huh?
03	09	47 5	52	CMP	That's the S-band - you turn your volumes down.
03	09	48 (o6	SC	(Coughing)



		_
03 09 48 17	CMP	Is that better on the S-band?
03 09 48 19	CDR	Yes.
03 09 48 20	LMP	Yes.
03 09 48 21	CMP	Okay.
03 09 48 50	sc	(Sneeze)
03 09 48 51	LMP	There's one that's got mission rules in it - but I can't place - at the moment, put my hands on it
03 09 50 10	LMP	It's a NO-GO - GO/NO-GO - the one one I'm looking for. Hey, that's beautiful.
03 09 50 28	CDR	Like this?
03 09 50 31	LMP	Yes.
03 09 50 33	CDR	That's the one we made the changes in, right?
03 09 50 37	LMP	Right.
03 09 50 40	CDR	It may be up in the - in the command module, huh? Have you got another clip?
03 09 50 49	LMP	For the window?
03 09 50 51	CDR	I thought we might just stick my - activation checklist right - right there, and we'll be all ready coming in.
03 09 50 56	LMP	Right here?
03 09 50 57	CDR	Yes
03 09 51 02	LMP	We may be ending up with one more than we're authorized - one, two, three, four, five. Yes, one of these will be changed over to - As a matter of fact, I stole one from Mike - but one of them we'll change over to the
03 09 51 18	CDR	I'll go check around up here.
03 09 51 20	LMP	Oh, wait a minute, here it is. I got it.

03	09	51	24	CDR	I don't think the
03	09	51	25	LMP	This other one got changed.
03	09	51	28	CDR .	No, it didn't.
03	09	51	31	LMP	You want to do that?
03	09	51	32	CDR	Yes, I can do that.
03	09	51	50	LMP	And in the meantime - Let's see, where'd the film go?
03	09	52	19	LMP	Now, the thing that would be nice to find out is if - how well - go - the 80-millimeter - with the film pack on it - in color.
03	09	53	20	LMP	You do put these in with this dark slide in, don't you? Is that right?
03	09	53	24	CDR	Which one you got? 60? 60 you do, and the 80 you
03	09	53	40	LMP	•••
03	09	53	42	CDR	Yes, dark slide in.
03	09	53	55	CDR	It'll lock it the other way. That - that side - it'll pull it closed.
03	09	53	59	LMP	Alright for telling me.
03	09	54	10	LMP	Boy, that thing goes all over, doesn't it? Maybe we ought to - do these the other way around.
03	09	55	33	LMP	Neil, we got two magazines, two color, A one of them is R and the other is S.
03	09	55	42	CDR	Yes.
03	09	55	43	LMP	I'm going to put the R in the reserve camera.
03	09	55	46	CDR	Okay.
03	09	55	47	LMP	And the S in the surface camera.
03	09	55	48	CDR	Good idea.



03	09	55	49	LMP	Even though we're going to use them the other way.
03	09	56	33	CDR	Do you want to try it out in there?
03	09	56	36	LMP ·	I guess we could open the window here, just as well.
03	09	56	59	LMP	The window's all - frosted over.
03	09	5 7	04	CDR	Is it?
03	09	57	06	LMP	Well, I hate to stick my finger on it; I'm not sure which side it's on.
03	09	57	09	CDR	We'll have to - have to turn the heaters on tomorrow.
03	09	57	16	LMP	No, I think when the sun gets on them, it'll them. Yes, the one on your side is
03	09	58	80	CDR	The black and white is magazine 2.
03	10	02	05	LMP	I don't guess there's any need to tape that up now.
03	10	02	18	LMP	We're on the back side now, right?
03	10	02	20	CDR	Yes, just come into - we're just coming into sun- light.
03	10	02	22	LMP	And we don't get the - contrast
03	10	02	31	CDR	What's the mission time, Mike?
03	10	02	35	CMP	Just a second. About 82 hours even.
03	10	02	39	CDR/CMP	•••
03	10	02	40	CMP	82:02.
03	10	02	42	LMP	Okay, when do you get your tracking?
03	10	02	44	CMP	In a little while.
03	10	02	47	LMP	About what time?
03	10	02	52	CMP	About another half hour.
03	10	02	56	LMP	Before 83 hours?



Page	108

1APT	CIDE	N ITI A	
CON	FILL	:/\///	١L
			_

Day 4

100		CONFIDENDAL DEV 4
03 10 03 00	6 CDR	Wasn't like this yesterday - must be because the sun was on it.
03 10 03 2	4 LMP	Boy, look at that big mother coming up there. Looks like we're heading for over the horizon.
03 10 04 23	2 LMP	I don't think there's any place except in the - in here, that it says anything about 16-millimeter footage -
03 10 04 33	3 CDR	In the card, right?
03 10 04 3	5 LMP	No, I'm thinking about for the descent. Here we are; 16 millimeter, HC-EX, f:4, 500, infinity, 6 frames per second. Okay.
03 10 05 1	+ CDR	You got the flight plan handy, Mike?
03 10 05 16	6 CMP	Yes, I have; just a second.
03 10 05 19	O CDR	I don't want it up here; I just want you to - when you get a chance, to read off the items that are on there, make sure we got them.
03 10 05 26	S CMP	It says perform housekeeping chores, stow helmets, stowage bags; unstow mirror, checklist, and disposal assembly. Stow interim stowage assembly, unstow and configure for use 16 millimeter, HC-EX, f:4, 500, infinity, 6 frames per second. That's all it says - on that page. That's where we are now. The next thing is an hour from now when we transfer to LM power and activate the COMM.
03 10 06 01	LMP	12 feet per second - half an hour.
03 10 06 15	5 CMP	Did you say something about taking pictures right now?
03 10 06 18	CDR	No, no; stop the camera.
03 10 06 21	CMP	Yes, I know, I don't think it'd take a very good picture right now.
03 10 06 29	LMP	One thing, when you get way up here, you can - see a lot more of that secondary strut.
03 10 06 39	CMP	No, that thing - that's holding up those damn baffles.

		· · · · · · · · · · · · · · · · · · ·
03 10 06 51	LMP	Well, if we could get a towel, we could get us a couple of fair-to-middling pictures out of here.
03 10 06 59	CDR	Alright. You want one?
03 10 07 01	L M P	Yes. Maybe - Some of it will come off, anyway.
03 10 09 05	LMP	Hand me a towel when you get a chance.
03 10 09 14	CDR	left window
03 10 09 49	CDR	This one's getting pretty well cleared off over here on the left.
03 10 10 03	LMP	You want the COAS in the forward window for undocking, huh? And you don't want the filter attached? I stuck it up here.
03 10 11 03	LMP	All that'll do is warm it up.
03 10 11 42	LMP	When do we have AOS?
03 10 11 50	CDR	Well, we - we should have AOS in - oh - 16 - 18 - in about another 20 minutes.
03 10 12 44	LMP	Alright, then, I think - the way we're sitting, why, we're going to be able to get a picture - of the earth coming right up there. What do you think about that?
03 10 14 07	CMP	Unique feature - photography (laughter) on the top of it.
03 10 14 34	LMP	What have you been using, 5.6 at 1/250th?
03 10 14 52	CMP	Yes
03 10 15 10	LMP	What do you know, it works!
03 10 15 18	CDR	I could sure get the stop watch, huh?
03 10 15 22	LMP	Yes, you have the exact time to AOS - because I don't have my watch - set up for that.
03 10 15 29	CDR	•••
03 10 15 30	LMP	•••

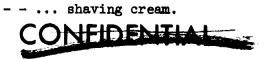


		·
03 10 15 32	CMP	I'm just fooling around; what do you need - AOS time? AOS is going to be - well, let's see - 82:30 - about 15 minutes from now.
03 10 15 50	LMP .	Okay. I'll get another good picture of what comes along. Well, hell, I guess we might as well load the other camera and make sure it works, too, huh?
03 10 16 00	CDR	Adjust the - chronometer and put the cables in it, huh?
03 10 16 05	LMP	Yes.
03 10 16 06	CMP	Well, look, if we load this one - if I put the film on this one, and take a picture or two, well, I'll have to take it back off again; that's the only trouble. I won't have to, but it doesn't stow as neatly. If you don't mind doing - powered descent with the camera in there, I think that's probably alright. Well, wait a minute, I bet I could put this one loaded where the other one goes -
03 10 16 47	CDR	Where have you hid the shaving cream, Mike?
03 10 18 12	CDR	No wonder
03 10 18 20	CMP	Uh,
03 10 18 25	CDR	that's the reason
03 10 18 26	CMP	No, I don't think you know; I don't think you know; I don't see how you know.
03 10 18 30	LMP	Hey, Neil, you see any need for keeping this thing?
03 10 18 33	CDR	What's that?
03 10 18 34	LMP	In the LM, this cover for the camera. Think about that for a while - I got it loaded, and I don't see any need to ever change it. If it works now - I guess if it quits before we actually went EVA, why there might be some reason to. 5.6 at 250th, huh?
03 10 20 01	LMP	Now, a few pictures of that and one of earthrise

and - and then we'll stow it.

03 10 25 03 CDR

03 10 21	45	LMP	Well, I can't do anything until we transfer to LM power.
03 10 22	10	CDR	Do you know where the shaving cream is?
03 10 22	13	CMP	Shaving cream?
03 10 22	17	CDR	Yes.
03 10 22	18	CMP	Yes, I sure do; it's
03 10 22	19	LMP	In the penlight.
03 10 22	21	CMP	in the penlight compartment, huh?
03 10 22	53	LMP	How about this thing; you see any need to - to keep that in the LM?
03 10 23	07	LMP	Neil, what did you do with the camera back sight?
03 10 23	12	CDR	I haven't had it.
03 10 23	13	LMP	Okay. What do you think about that?
03 10 23	16	CDR	I can't think of any reason why we might use it.
03 10 23	18	LMP	Well, there's a COAS - dust cover that I think fits in the same category, don't you? The thing that you got to move out to put the COAS in?
03 10 24	05	CMP	He's shaving.
03 10 24	36	CMP	I'm through with the flight plan, Neil, if you want it.
03 10 24	41	CDR	•••
03 10 24	56	CDR	razor?
03 10 24	58	CMP	The razor should be in there with the shaving cream, isn't it?
03 10 25	01	CDR	No
03 10 25	02	CMP	It wasn't?



Page 112

Day 4

03 10 25 04	CMP	The razor wasn't in there?
03 10 25 06	CDR	The razor's in here, and I think the shaving cream

was when I pulled it out, but - -

03 10 25 11 LMP. How much time to AOS, Mike?

03 10 25 15 CMP 82:30 - about 5 minutes.

03 10 28 42 LMP Don't know what I'm doing with VHF B on.

03 10 28 52 LMP Hey, Mike?

03 10 28 53 CMP Yes.

03 10 28 57 LMP You got VHF B available?

03 10 28 59 CMP What? Say again?

03 10 29 05 LMP I don't know. According to this lousy thing, I'm powering up VHF B - T/R.

03 10 29 11 CMP Not right now, not for another half hour or so.

03 10 29 13 LMP No, I know, but - Are you going to have your VHF on?

03 10 29 21 CMP If I'm going to record your data, I am.

03 10 29 30 LMP Well, it doesn't say doodly squat about recording data.

03 10 30 30 LMP ... coming up now.

03 10 31 54 CDR Did you get them?

03 10 31 56 LMP No, sure didn't.

03 10 32 05 CDR Yes.

03 10 32 07 LMP But I can't see ... - I see the earth, but it's a lousy picture.

03 10 32 27 CMP Could you wait just 1? I'm right in the middle of the event-timer setting.

03 10 32 41 CMP Okay, Houston. We'll be doing P22 in just a couple of minutes here.

03 10 3	2 46	LMP	You want to come in, Neil? Going in?
03 10 3	3 59	LM P	Want back up?
03 10 3	4 00	CDR	No.
03 10 3	4 01	LMP	Here's your shaving cream.
03 10 3	4 03	CMP	My only problem is I'm going to come over here and grab a switch and arm this hand controller.
03 10 3	4 07	CDR	Alright. I'll be out of your way.
03 10 3	4 08	CMP	Okeydoke. I'll tell you what you could do, if you're not doing anything else, is - supposed to take five marks 30 seconds apart. When I take the first one, you can take a hack and see
03 10 3	4 26	CDR	Okay.
03 10 3	4 27	CMP	whether I'm spaced properly or not, you know what I mean?
03 10 3	4 28	CDR	Yes.
03 10 3	4 29	CMP	Coach me along on when to take mark number 2, mark number 3, 4, 5.
03 10 3	4 51	CMP	And could you give me a hack on the MDC mission timer? It's going up to 35 minutes. Ready -
03 10 3	5 00	CMP	MARK it.
03 10 3	5 05	CDR	35 minutes.
03 10 3	5 06	CMP	Okay, that's good. That program alarm is normal; it will reach that when the trunnion gets down below 50 degrees.
03 10 3	5 21	CDR	Okay.
03 10 3	5 23	CMP	All I'm doing is waiting for - the time; everything else is done.
03 10 35	5 46	CDR	You holding inertial, Mike?
03 10 35	5 47	CMP	Yes.



Page 114		Day 4
03 10 35 50	LMP	No wonder the earth isn't moving.
03 10 36 06	CMP	Ho-hum, ho-hum. I only got set up for this thing about an hour early (laughter). Better late than never; better early than late.
03 10 37 04	CMP	should be coming over the horizon here pretty soon.
03 10 37 08	LMP	What should be?
03 10 37 14	CMP	Old A-1. Old A-1.
03 10 37 20	CMP	Now, we'll see if you can find something that looks like A-1.
03 10 37 23	LMP	I got the earth down by the strut.
03 10 37 56	LMP	The problem with this window is, Neil, I think it's too cold in here.
03 10 37 59	CMIP	Neil, I'm going to get up here and get pitch - MANUAL ATTITUDE PITCH to ACCEL COMMAND. Those hand controllers are armed, so beware.
03 10 38 02	CDR	Okay.
03 10 41 25	CMP	If I'd known you were going to be here, I'd of incorporated you into the procedures.
03 10 41 30	CDR	Keep looking through the periscope, then.
03 10 41 32	CMP	What I need is - 0.3 to 0.5 on this thing, closer to 3. I'd get it, but you
03 10 41 40	CDR	I'll watch.
03 10 41 41	CMP	just as a doublecheck
03 10 41 42	CDR	I'll watch.
03 10 42 11	CMP	The preflight
03 10 42 55	CDR	That is working.
03 10 42 56	CMP	Okay, fine.
03 10 43 31	CMP	Okay, MARK it -

03 10 4	32	CMP	Number 1.	They're	30-second	marks.
---------	----	-----	-----------	---------	-----------	--------

03 10 45 43	CMP	•••
03 10 45 50	CDR	Check.
03 10 45 51	CMP	Checklist says - You're going to go blind doing this 06 71 - confirm 7000; 06 89 confirm 320 7000
03 10 46 08	CDR	Just leave it; keep pitching?
03 10 46 10	CMP	Yes. But I don't know why we're getting that thrust rate there, maybe the getting unhappy -
03 10 46 16	CDR	look at that roll and stuff that yaw
03 10 46 21	CMP	Yes. It's just like the simulator, remember that?
03 10 46 24	CDR	Yes.
03 10 46 26	CMP	It's
03 10 46 27	CDR	We're yawing pretty good. 0.4, I'd say
03 10 46 31	CMP	We're going to have to check that out
03 10 46 34	CDR	towards gimbal lock.
03 10 46 35	CMP	Toward gimbal lock?
03 10 46 37	CDR	It's only gone 10 degrees towards gimbal lock.
03 10 46 40	CMP	Well, that's a pretty good error. I don't know why in the hell it does that.
03 10 46 48	CMP	Would you like to control the? I'd say we're going to keep pitching for quite a while.
03 10 46 59	CMP	Houston, Apollo 11.
03 10 47 05	CMP	Roger. Are you copying NOUN 129 on your downlink? If you've had enough time, I'll proceed.
03 10 47 35	CMP	Look, what gimbal angle was that when - on the pitch - when that activity started, just out of curiosity?
03 10 47 40	CDR	Oh, must have been around - 210.



03 10 47 50	CMP	Just like the simulator.
03 10 48 00	CMP	Okay, now, the flight plan says where we want to stop, that says so right here - pitch 229 is where we want to stop.
03 10 48 07	CDR	Okay, we've gone by that, however, quite a ways.
03 10 48 10	CMP	I'm sorry, let's stop, then.
03 10 48 12	LMP	Is that local vertical?
03 10 48 14	CMP	No.
03 10 48 21	CDR	Okay. And after those pictures, lunar surface.
03 10 48 26	CMP	You want to go back to 229 or what?
03 10 48 29	CDR	Let me see the flight plan just a second. Yes.
03 10 48 41	CMP	Might as well just - just let it stop itself, Neil.
03 10 48 47	CDR	I've got to - look at the
03 10 48 50	CMP	Yes, go ahead.
03 10 48 52	CDR	the like - gangbusters?
03 10 48 57	CMP	225 is
03 10 49 12	CMP	MARK -
03 10 49 13	CMP	02009.
03 10 49 23	CMP	MARK -
03 10 49 24	CMP	22590. Minus 00177.
03 10 50 00	CMP	Okay. So much for that.
03 10 50 28	LMP	A beautiful view out here, Neil.
03 10 50 34	CDR	•••
03 10 50 51	LMP	What's the GET?



03 10 50 55 CMP It's 82:51.

03 10 54 00 CMP

CONFIDENTIAL

		- 4
03 10 51 35	CMP	There's Mount Marilyn.
03 10 51 36	CDR	Yes.
03 10 51 55	CMP	Okay, we didn't waste any gas by doing what we did, but what we wasted gas by was that goddamn DAP activity; I don't understand that. Just like the simulator.
03 10 52 09	CDR	Sure enough.
03 10 52 13	CMP	You got a good view there, Neil?
03 10 52 15	CDR	Yes, I sure do.
03 10 52 18	CMP	Houston, Apollo 11.
03 10 52 25	CMP	All that procedure for P22 seemed to work very well. The only thing that was a little odd is that there was some DAP thruster activity. I had pitch in ACCEL COMMAND, and roll and yaw in RATE COMMAND, and somehow roll and yaw got excited, and DAP went into a flurry of thruster firing. We've noticed the same thing in the CMS and had just written it off as a CMS peculiarity.
03 10 53 02	CMP	Okay.
03 10 53 34	CMP	Well, one P22 out of the way. Ho, ho, ho!
03 10 53 40	CDR	What were the results?
03 10 53 42	CMP	Well
03 10 53 43	CDR	Or could you tell?
03 10 53 44	CMP	they're sort of inconclusive because I marked - see, they gave me -
03 10 53 52		That's in work, Houston. Hey, how about holding this for just a little bit?
03 10 53 55	CDR	Yes, let's hold this attitude a little bit; I want to look at the



Boy, that's beautiful out there, isn't it?



03 10	54 01	. CDR	TPI approach. Man, this is really something; you ought to look at this. You want to watch our approach into the landing site; you got to watch right through this window. We're coming over - we just passed Mount Marilyn. We're coming up on Maskelyne series here - straight out ahead, coming into the landing area.
03 10	54 21	CMP	Houston, we're holding inertial a little while to study the approach to the landing zone.
03 10	54 39	CDR	See the monocular -
03 10	54 41	ÇMP	I don't either,
03 10	54 44	CDR	Is there one?
03 10	54 50	LMP	Well, a crater
03 10	54 51	. CMP	There go Sidewinder and Diamondback. God, if you ever saw checkpoints in your life, those are it.
03 10	54 56	CDR	But we don't get to see them.
03 10	54 58	CMP	You don't?
03 10	54 59	CDR	No, we roll over right here at this little - well, you see Boot Hill coming up right here?
03 10	55 06	CMIP	Yes, yes, yes.
03 10	55 07	CDR	And just beyond it that's - that crater right on track there, the big one?
03 10	55 11	CMP	That's Mount Marilyn? Past Boot Hill?
03 10	55 13	3 LMP	No, Duke Hill.
03 10	55 14	CMP	Duke Hill?
03 10	55 15	I.MP	No, I'm sorry that's
03 10	55 17	CDR	Duke Island, Duke Island.
03 10	55 20	CMP	Oh God, look at that Moltke; he's my favorite Look at that son of a bitch. You see all those roads - triangular roads leading right past him?



03 10 55 29	CDR	Yes.
03 10 55 30	CMP	That's US 1, I guess, huh?
03 10 55 31	CDR	Yes.
03 10 55 33	CMP	There's crater 130 over there although I can't quite see - see 129, but I can't quite see 130.
03 10 56 12	CMP	Can you see, Neil?
03 10 56 20	CDR	I'm not sure.
03 10 56 25	LMP	I think I can see it, for sure. Yes, I got it beautiful - I can - I got the whole landing site here.
03 10 56 35	CDR	That far?
03 10 56 40	LMP	The one that's shorter there?
03 10 56 49	LMP	Houston, this is Apollo LM in the Eagle - Apollo 11 in the Eagle, and I got a beautiful view of the whole landing area.
03 10 57 08	LMP	Roger. I can see the entire landing area from the position I'm in looking out the left window in the LM.
03 10 57 20	CMP	•••
03 10 57 26	IMP	That's right.
03 10 58 05	LMP	Boy, that sure is eerie looking.
03 10 58 06	CDR	Isn't that something?
03 10 58 08	MS	•••
03 10 58 10	CMP	enough of a shot down there, but you can't find

03 10 58 28 CDR That's spectacular out there - Looks like you're flying right into the side of a mountain, doesn't it?

lousy sun angle.

a single spot on the surface that doesn't look ... l-degree sun angle, that's - that's just a

03 10 58 32 CMP

• •		-		•	_	•						
03	10	58	34	LMP	I	missed	taking	a.	picture	of	it,	•

Yes, sure does.

03 10 58 49 CMP Well, that was good ... Shall we go to maneuver, I mean to sleep attitude - anybody object to doing that?

03 10 58 59 CDR That'd be alright.

03 10 59 05 LMP Okay, I'm ready for you cats to transfer to LM power. What time GET you got?

03 10 59 13 CMP 80 - -

03 10 59 15 CDR Get the ..., Buzz.

03 10 59 17 CMP - 83 hours. You ready to do it?

03 10 59 20 LMP ...

03 10 59 22 CMP You ready to do it?

03 10 59 23 LMP Stand by. Yes, go ahead and do it.

03 10 59 32 CMP Okay.

03 10 59 33 LMP You got 83 hours right now, huh?

03 10 59 35 CMP Yes, 83 hours, and we're on LM power.

03 11 00 26 LMP Glycol pump.

03 11 00 28 CMP Houston, Apollo 11. How do you read on high gain? Over.

03 11 00 37 CMP Okay. You want wide beam, for some reason?

03 11 00 39 LMP Will you cut my SUIT POWER and AUDIO, OFF, please?

03 11 00 43 CMP Yes.

03 11 00 51 LMP Okay, fine.

03 11 00 53 CDR Okay, going OFF now.

03 11 00 54 CMP We're starting our maneuver to sleep attitude; roll 82, pitch 229, yaw zero.



Page 122 CONFIDENTIAL

03 11 01 11	CMP	About ready to maneuver?
03 11 01 14	LMP	Go ahead.
03 11 01 16	CMP	Okay.
03 11 02 52	CDR	Yes?
03 11 03 08	CDR	You're past step 4?
03 11 03 41	CDR	Houston, 11.
03 11 03 45	CDR	What's the page?
03 11 03 48	CDR	Okay. We're on page - activation 12, 13, at step 4, verify descent talkbacks - gray, and they're barber pole.
03 11 04 20	CDR	Stand by. We've got it. We've just had - one circuit breaker out of position. We have them gray now.
03 11 05 18	CMP	Watch that.
03 11 05 20	CDR	Don't we want it dark?
03 11 05 24	CMP	I thought the lights were going out. Man, that voltage is really falling off.
03 11 05 43	LMP	Hey, Mike.
03 11 05 44	CMP	Yes.
03 11 05 45	LMP	VHF circuit breaker
03 11 05 50	CMP	I can't hear you, Buzz.
03 11 05 52	CDR	He says, "Why don't you turn on VHF B, just for kicks."
03 11 05 55	CMP	Alright, I'll do it. You going to send me some data?
03 11 06 00	LMP	Yes, I'll get right to it.
03 11 06 02	CMP	Huh?

03 11 06 03	LMP	I'll get right to it.
03 11 06 04	CMP	Alright.
03 11 06 07	LMP	Soon as I get some COMM first.
03 11 06 09	CMP	Yes, because when I - because when I record your data, I'm on SIMPLEX A.
03 11 06 17	LMP	Yes, well, that's when you're talking at the same time.
03 11 06 20	CMP	Yes, okay. You want me just to turn up B now?
03 11 06 22	CDR	There's signal strength.
03 11 06 50	LMP	Hello, Houston, hello, Houston; this is Apollo 11, Eagle. Over.
03 11 07 22	CDR	A lot of static - on the command module S-band.
03 11 07 27	CMP	Well, we - we should still have him.
03 11 07 39	CDR	Houston, Apollo 11. Radio check on S-band.
03 11 08 04	CDR	I'm not getting them on -
03 11 08 08	CMP	Well, we're almost at sleep attitude; just stand by 1, and, as soon as we get there, I'll find out where they are. I'm going to dick with the DAP right now.
03 11 09 16	CDR	I've got nothing but static.
03 11 09 31	CMP	Houston, Apollo 11. Over.
03 11 09 52	LMP	Hey, Mike, you transmitting on B?
03 11 10 00	CDR	Mike, what are you transmitting on up there?
03 11 10 04	CMP	Say again.
03 11 10 06	CDR	What are you transmitting on up there?
03 11 10 08	CMP	I'm transmitting right now on OMNI A, but I'm about to get new high-gain angles; just 1 second. Okay, we're there.

03 11 10 16 CDR	How come I - he do	on't hear you on INTERCOM?
-----------------	--------------------	----------------------------

03 11 10 21 CMP You should hear - -

03 11 10 22 LMP Houston, Apollo 11; Apollo 11, Eagle. Over.

03 11 10 33 LMP Roger. I read you about 4 by 4. Could you give me a short count, please?

03 11 10 37 CDR Gees, I don't hear him.

03 11 10 43 CDR We don't read them, Buzz.

03 11 10 46 CMP He's - he's on LM S-band, Neil, apparently.

03 11 10 49 CDR Oh.

03 11 10 50 CMP Yes.

03 11 10 53 LMP Roger. Are you copying my LOW BIT RATE? Over.

03 11 11 07 LMP Roger. I'm all ready to switch to HIGH BIT RATE, if that's okay with you.

03 11 11 21 LMP Standing by.

03 11 11 31 LMP Houston, Eagle. Go ahead with the camera checkout. I'm still on low taps, and I assume there's no problem doing that. Over.

03 11 11 53 CMP Houston, Columbia. How do you read on the high gain?

03 11 12 01 CMP Blap.

03 11 12 07 CDR Did you hear him answer?

03 11 12 09 CMP No.

03 11 12 10 CDR I didn't either. Buzz is reading him, though.

03 11 13 04 CMP Houston, Columbia. How do you read on the high gain? Over.

03 11 13 18 CMP Hey, how about asking them if they can hear me calling?

03 11 13 22	LMP	I don't believe they can hear you, Mike.	sleep
		attitude.	_

03 11 43 24	CMP	Armstrong says it's the hatch and - if we leave the probe and drogue there, we'll save us some time
		tomorrow; I don't know if it's tolerable sleeping
		or not. I think what previous crews have been
		doing is reinstalling all that claptrap up in there.

^{03 11 43 40} CDR Yes.

^{03 11 44 35} CMP You can try it. If we could find a place to put our legs back in there, it'll be alright.



^{03 11 43 42} CMP But -

^{03 11 43 50} CMP What?

^{03 11 44 15} CDR I don't think that would be too horrible sleeping down there.

^{03 11 44 28} CDR It's for sure it's not going anywhere; this one's bolted down two places - and this one is - -

		-
03 11 45 13	CMP	See - it's going to be hard to get into that - sampler there.
03 11 45 19	CDR	No - no, that's alright. That's the place for it.
03 11 46 30	CDR	(Sneeze)
03 11 46 34	CMP	Okay, lights went out - except for all those radio- active ones in there.
03 11 47 12	LMP	Well, COMM's good. Son of a bitch might work.
03 11 47 21	CMP	Sure it'll work. Anything in a pretty cockpit like that is bound to work.
03 11 47 38	CMP	Well, I propose leaving the probe and drogue in here overnight. Save all - doing all that claptrap in the morning.
03 11 47 48	CDR	It's okay with me.
03 11 47 49	LMP	Fine.
03 11 47 50	CMP	You through in the LM?
03 11 47 54	LMP	How's that going to affect
03 11 47 57	CMP	Sleeping!
03 11 47 58	LMP	sleeping?
03 11 47 59	CMP	I'll be glad to sleep over there, alright? I don't think it'll affect that; I'd rather sleep, I'd rather sleep with the probe and drogue than have to dick with it in the morning.
03 11 48 06	LMP	Alright, that's fine; I can have it there. I don't know how I'd get out, but - (laughter).
03 11 48 13	CDR	•••
03 11 48 15	CMP	That's, alright.
03 11 48 25	LMP	Hey, you don't want to bring this one back? You on a weight-saving kick for the command module?
03 11 48 35	CDR	You want it?



03 11 48 37	LMP	Sure, you
03 11 48 38	CDR	There's room for the Hasselblad.
03 11 48 39	LMP	you got stowage space?
03 11 48 42	CDR	You can have it if you want it.
03 11 48 45	LMP	You got a place to fix things that rattle around?
03 11 48 50	CMP	Sure. Like hatches? if you'll take time to get out of the hallway.
03 11 49 01	LMP	Let's get some music.
03 11 49 03	CMP	Get out of my damn hallway, Aldrin, so I can put my hatch in and then we can all
03 11 49 06	LMP	How about these tapes?
03 11 49 09	CMP	Okay.
03 11 49 37	LMP	Okay, 95:50 IVT to the LM. What time is it now?
03 11 49 44	CMP	83:53.
03 11 49 50	LMP	I figure that as being 12 hours. About time for a Lomotil, huh? Well, not quite.
03 11 50 37	IMP	How about the systems stuff - to put the machine to bed.
03 11 51 01	CMP	You go to REACQ and NARROW?
03 11 51 02	CDR	Yes.
03 11 51 05	CMP	So I guess the COMM's pretty well taken care of?
03 11 51 08	CDR	Yes.
03 11 51 09	CMP	Have you got the waste water dump?
03 11 51 10	CDR	No, I haven't done that, but I will.
03 11 51 12	CMP	Let's see, I imagine we want to go out of VOICE? Or not?
03 11 51 17	CDR	Very, very

Page 1	.28
--------	-----

Day 4

03	11	51	18	LMP	The	whole	bit	they	said.
----	----	----	----	-----	-----	-------	-----	------	-------

^{03 11 52 33} LMP Okay.

03 11 52 37	CDR	Waste water dump, we'll wait until 84 hours; they
		may have the vent modeled or some crazy thing like
		that, so I want to be at the right time.

^{03 11 52 45} LMP Alright.

^{03 11 52 16} CMP (Cough)

^{03 11 52 31} CMP No.

^{03 11 52 47} CMP Well, let's see, normal lunar configuration. Well, it is DOWN VOICE BACKUP.

^{03 11 52 52} LMP Yes.

PCM/ANALOG, RECORD, FORWARD, NORMAL, NORMAL - that's okay, LOW - PRIMARY, REACQ, and NARROW. Well, COMM's set.

		well, COMM's Set.
03 11 53 56	LMP	Good.
03 11 53 57	CDR	I got to vacuum up some water and dump the waste water tank, and we're about set.
03 11 54 05	CMP	Hey, I got a fuel cell - 0 ₂
03 11 54 09	CDR	Hey, our water's about all gone.
03 11 54 10	CMP	Did they say anything about the 02 purge?
03 11 54 13	CDR	Must have gone into the LM.
03 11 54 14	CMP	Yes, I think it did; it went on the windows. They didn't say anything about it, huh?
03 11 54 17	LMP	No.
03 11 54 18	CMP	Well, I guess we'll do it then. Anybody get my - Well, heck, I guess we're really not through with them yet, are we?
03 11 54 36	CDR	I updated the LOS time in your -
03 11 54 39	CMP	Yes. I think I'll wait until we get them back again before doing the purge. Okay? Because, I don't know, maybe they want all that stuff done on the back side.
03 11 55 11	LMP	Well, I propose to give myself a little bit of a - a bath, but not to put that damn LCG on tonight. You never did ask them about the - about the, huh? I sure haven't found them.
03 11 55 40	CMP	I think we ought to do that.
03 11 56 00	CMP	Neil, you still got that tissue dispenser, the empty one?
03 11 56 06	CMP	Thank you.
03 11 56 27	LMP	What's baseline altitude? the altitude -



descent altitude settings?

03 11 57 01	LMP	That's the - that's the last meal we eat before
		descent, huh?

03 12 00 03	LMP	I think they all started out at even thousands	s.
		They had them each different so they could tell which was which.	11

^{03 12 01 30} LMP -- during the maneuvers.



03 12 01	55 CDR	•••
03 12 01	58 CMP	novel and earn a million dollars.
03 12 02	19 CMP	Amazing how quickly you adapt - Why, it doesn't seem weird at all to me to look out there and see the moon going by, you know?
03 12 02	25 SC	(Laughter)
03 12 02	27 LMP	Oh, that is weird - that crazy moon out there again, huh? Funny-looking thing.
03 12 03	12 CMP	Buzz, this crazy bracket goes right here. It's probably right the hell in your way, isn't it?
03 12 03	17 LMP	No, no.
03 12 03	18 CMP	Not in your way?
03 12 03	19 LMP	No, I can survive with that.
03 12 03	21 CMP	Alright, let me put it up there; it'll be one less thing to do in the morning. It's in backwards, but I don't think -
03 12 03	33 CMP	Well, if I don't need this thing anymore, I think I'll stow that one away. Systems are yours to-morrow?
03 12 03	44 CDR	Yes.
03 12 03	45 CMP	I don't know as we've got much to do; there's a purge.
03 12 03 9	50 CDR	Is it 84 hours yet? Yes, it is; I'm going to dump the waste water.
03 12 04	36 CMP	You dumping?
03 12 04 3	37 CDR	Yes.
03 12 04	42 LMP	(Cough) Boy, it's a dusty vehicle in here. Man! But that view approaching the landing site is just fantastic right out - right smack out the window, you know that?





03 12 04 52	CDR	Yes.
03 12 04 53	LMP	Except there's such a big shadow being cast by everything
03 12 05 01	CMP	l or 2 degrees, Neil?
03 12 05 02	LMP	that I really couldn't
03 12 05 04	CDR	I think
03 12 05 05	LMP	I could identify the Cat's Paw and I could identify the pair of craters right at the end, but I couldn't really make out the backward V nor the three little curved ones on one side
03 12 05 17	CMP	I didn't see the backwards either.
03 12 05 18	LMP	but I could see the area where it all was, you know, and
03 12 05 19	CMP	Yes, yes.
03 12 05 21	LMP	it didn't go any farther back that this, and it didn't really go any farther forward than that it really didn't. You know, it was rougher than a cob (laughter).
03 12 05 27	CMP	Rougher than a cob, but I didn't see
03 12 05 31	LMP	Well, when you compare it with the surrounding areas, why it's - it's pretty reasonable.
03 12 07 21	CDR	You want this somewhere?
03 12 07 23	CMP	•••
03 12 07 42	CDR	If you don't mind, I'll put it on this big piece of Velcro over here by the fuel cell.
03 12 07 52	CMP	Yes, that's a good place for it.
03 12 09 46	LMP	Anybody for a barf bag?
03 12 11 08	LMP	Can you think of any use for a slide rule in the LM, Neil?





03 12 11 19	LMP	Huh?
03 12 11 27	CDR	I can't think of any use for two of them.
03 12 11 31	LMP	Okay.
03 12 15 24	LMP	That COMM was so good I don't think I'd need those damn things
03 12 16 29	CMP	Anybody say anything about terminating battery current?
03 12 16 33	LMP	No.
03 12 16 45	CMP	You remember anything about that, Neil?
03 12 16 48	CDR	No.
03 12 18 12	CMP	Somebody's blue towels? Did I dislodge those by mistake or did you have those?
03 12 18 18	CDR	No, don't believe I had them.
03 12 18 20	LMP	I had them out, kind of floating around back here.
03 12 18 38	LMP	Everything I think you could dislodge, they forgot to put Velcro on the damn thing.
03 12 19 31	CMP	Could you - maybe reach back and - hand me that wrench right quick?
03 12 19 40	CDR	Yes, I sure could. Sure could
03 12 19 54	CMP	You want me to swap one?
03 12 20 00	CDR	No, I think I'lll keep one for tonight.
03 12 20 03	CMP	Okay.
03 12 20 26	CDR	Thank you.
03 12 20 27	CMP	You're welcome.
03 12 21 56	CMP	You like this?
03 12 21 58	CDR	Not much.



plus 15. Over.

03 13 40 02

03 13 40 05 CC

CDR

It may be? There's no doubt about it!

Apollo 11, Houston. We have LOS coming up in 2 minutes now, and AOS will be at 86 plus 28

Oh, I'll take a couple small ones.



03 13 40 17	CDR	We'll see you on the other side.
03 13 40 45	LMP	Anybody have one?

03 13 40 47 CDR I'll have a little one.

03 13 40 48 LMP Okay. Here you are.

03 13 41 28 CMP Yes.

03 13 41 29 CDR Okay.

03 13 41 47 CMP I guess what I'm doing I should do with the paper towels.

03 13 42 56 CDR Everybody through with the water?

03 13 43 00 LMP Yes, go ahead.

03 13 44 08 LMP Ever find your box?

03 13 44 11 CMP No. Gosh, you remember when they told us about - about putting buttons on the seat of these pants?

03 13 44 27 CDR No, I don't remember.

03 13 44 33 LMP Yes, they were working out - this elaborate scheme.

03 13 44 38 CMP Yes, ... had a choice between ... and Velcro.

03 13 44 52 CDR What's its use? I mean, don't keep me hanging in suspense.

03 13 44 55 CMP Well, whatever I tell them, they didn't give me.

03 13 44 57 CDR Shouldn't have anything.

03 13 44 59 LMP Nothing in it.

03 13 45 01 CDR Good grief, man!

03 13 45 02 CMP They tell me you got to use Velcro on there.

Maybe on the other side.

03 13 45 08 CDR Use -

03 13 45 12 CMP I got a - pair of jockey shorts. Now cut - cut the lights off - lights off.

_	
Page	l 3h
TOME	ں ب

Day 4

		· **
03 13 45 28	CMP	Very good, very good.
03 13 48 14	CMP	How'd you sleep last night, Buzz, up on top?
03 13 51 59	LMP	You open up the outer one, and you put the inner one in there and squeeze it and it breaks, then you got to take the and insert it and mush it all up - to get that stuff evenly distributed through it.
03 13 52 25	LMP	Why don't you guys sleep underneath tonight? I'll sleep top deck.
03 13 52 34	CDR	Oh, you're going to sleep downstairs tonight, aren't you?
03 13 52 36	LMP	Yes, that's right; I remember
03 13 52 40	CMP	Unless you'd rather sleep up top, Buzz; I like - you guys ought to get a good night's sleep, going in that damn LM - How about - which would you prefer? Is that probe and drogue going to be in your way over there?
03 13 52 51	LMP	No, I don't think so.
03 13 52 54	CMP	Well, take your druthers, whichever you prefer.
03 13 55 57	LMP	Anybody goes right up here?
03 13 56 01	CDR	I've just been kind of looking around for it myself.
03 13 57 16	CMP	, Buzz?
03 14 01 11	LMP	•••
03 14 01 15	CDR	What?
03 14 01 17	LMP	I you.
03 14 01 18	CDR	Oh.
03 14 01 19	LMP	?
03 14 01 20	CDR	Yes, yes.
03 14 01 50	LMP	Yes, I



03 14 02 08	CMP	Well, I thought today went pretty well. If tomorrow and the next day are like today, we'll be safe.
03 14 08 12	CDR	You got a crater coming up, Buzz? Right through here. I don't know if you can see it or not. If not, let me get a picture of it because it's really - got big on the bottom of it. It don't look good.
03 14 08 29	CMP	It's out this way.
03 14 08 30	CDR	Go ahead, go ahead, go ahead.
03 14 08 31	LMP	Shoot here.
03 14 08 32	CMP	I'm not sure we should be shooting this - what we're shooting at or 1 point set; I guess you're alright - in this light stuff, I guess you're alright.
03 14 08 46	CDR	Okay, thank you.
03 14 08 49	LMP	Oops!
03 14 13 39	CMP	What time is it, Neil, 88 hours, something like that?
03 14 13 42	CDR	86:13.
03 14 15 54	CDR	Doesn't it look like some of these crater walls had scallops inside like a design in a fan - like feathers.
03 14 16 05	LMP	Seashells.
03 14 16 06	CDR	Yes.
03 14 16 07	LMP	Like seashells - very pretty, very symmetrical.
03 14 17 37	CDR	Take along one of those craters.
03 14 17 57	CDR	I took overlapping pictures of all that
03 14 18 03	LMP	Tomorrow, take - we're going to have to carry a lot of film to take as many pictures as they want.



J			COMPIDENTIAL	
03 14	18 56	CMP	I'll tell you what we ought to do,	
03 14	18 59	LMP	Oh, okay, let me go do that.	
03 14	19 51	LMP	Anybody know when AOS is?	
03 14	20 07	CMP	When is AOS?	
03 14	20 09	LMP	Yes. When is AOS?	
03 14	20 18	LMP	86:38?	
03 14	20 21	CMP	I think it's	
03 14	20 24	LMP	Okay.	
03 14	20 37	CDR	along in here.	
03 14	20 41	IMP	Yes.	
03 14	24 48	CMP	Where the hell is the horizon with the world coming over it? I guess it's behind us, huh?	3
03 14	24 58	CDR	Up there? We should be getting earthshine - earth- rise features - should be coming up pretty soon.	-
03 14	25 10	CMP	Black and white.	
03 14	25 12	CDR	There's a colored one right in there - I didn't think we put it there	
03 14	25 17	CMP	Alright.	
03 14	25 35	CDR	There's this one - where's	
03 14	25 39	CMP	The dark slide I think is right over there in the girth shelf.	
03 14	25 42	CDR	Oh, yes, I got it.	
03 14	26 59	LMP	That's - that's the one.	
03 14	27 41	LMP	Are we going to keep the lens on?	
03 14	27 45	CMP	getting earlier in time. Yes, that's best - better.	



03 14 28 14	CMP	•••
03 14 28 23	CDR	Got a MASTER ALARM coming on here.
03 14 28 48	CMP	Your f:8 is 250 - at infinity?
03 14 28 52	LMP	Yes.
03 14 28 53	CMP	Good deal. Keep working, you got a lot of film.
03 14 29 36	CMP	Well, it's
03 14 29 49	LMP	And I was
03 14 29 52	CMP	Good deal.
03 14 29 54	LMP	•••
03 14 29 56	CMP	Glad to hear it.
03 14 29 59	CDR	Through?
03 14 30 01	IMP	Yes
03 14 30 04	CMP	It's good
03 14 30 06	LMP	Yes, I guess so. Nothing like filming your
03 14 30 22	LMP	this field of view, it's mostly just blues - I keep getting mostly black and blue.
03 14 30 36	CMP	Houston, Apollo 11. Over.
03 14 30 43	CMP	Okay. We just appeared to get a solid lock for the last - oh, about a minute, the TUNE FOR MAX needles have been wandering up and down and the pitch and yaw needles have been wandering around, but it appears to have reacquired by itself solidly now. We're just filling - finishing up our fuel cell purge. Hydrogen on number 3 is the last to go off, and it'll be coming off in just a second.
03 14 31 15	LMP	Huh? Is that right? Really should have looked.
03 14 31 51	CDR	flow?

RATE to HIGH, Neil.

03 14 31 59 CMP

Ρ	age	140
Г	age	140

Day 4

		CONTRACT
03 23 32 3	7 LMP	I'll need to holler across to you to get the mission timers on. Do we want to check and get our two mission timers SYNC'd? What's this one read now? 82:50?
03 23 32 5	1 CDR	51, 52, 53, 54, 55, 56
03 23 32 5	6 LMP	Okay, this one is I second slow down in the LEB.
03 23 33 2	8 LMP	Let's see, these things come in the command module don't they, those umbilicals?
03 23 33 3	4 CMP	•••
03 23 33 4	3 LMP	Well, we don't want them.
03 23 33 5	O CMP	•••
03 23 34 0	1 CDR	Anyway, it compares.
03 23 34 0	4 CMP	•••
03 23 34 1	3 LMP	Well, we couldn't do that without switching - well, you can have them in here all the time.
03 23 34 1	8 CMP	there's no way for me probe and drogue docking
03 23 34 3	2 CDR	No, I can't think that that'd be of significance between them - because why would you ever care to whether you'd hook them up again, if you came back and docked?
03 23 35 2	9 LMP	Here's this LCG check. "Verify stick visible in red or green band."
03 23 35 4	O CDR	Yes. Not as it should be.
03 23 35 4	7 LMP	The red one comes out this far, and the green one's out further than that. The whole thing is only about that long. It's got to be in one or the other or you can't see it.
03 23 36 2	4 CDR	Having any luck there, Michael?
03 23 36 2	7 CMP	•••



03 2	3 36 40	LMP	You don't need to take - you're not taking your scissors over there?
03 2	23 36 43	CDR	No.
03 2	23 36 44	CMP	I've got
03 2	23 36 49	LMP	pad; I'm going to have to take a leak here.
03 2	23 38 50	LMP	Yes, I guess I'd better take that pocket - and the purse. Tell you what - How about putting those tissues in that box that's got that spare camera in it?
03 2	23 39 16	CDR	Okay.
03 2	23 39 17	LMP	It'll be right handy on your side over there. Now where did the tissue box go?
03 2	23 39 39	CDR	You want to see if the computer agrees with that mission timer?
03 2	23 39 42	LMP	I did already.
03 2	23 39 44	CDR	Okay.
03 2	23 41 20	LMP	Can you hand me that purse and the - that bag of mine - and the checklist?
03 2	23.42 06	LMP	And if you'll take me off of suit power.
03 :	23 42 10) CDR	Okay. SUIT POWER is OFF; AUDIO is OFF. Whoops - Sorry.
03 :	23 44 21	CMP	•••
03	23 44 26	5 CDR	Good.
03 :	23 45 07	CDR	About ready for a little help? that.
03	23 46 00) CDR	What's that?
03	23 46 01	+ CMIP	I only have one left.
03	23 46 13	3 CDR	Okay. Oh, let's see, one small - blah.
03	23 47 15	5 CDR	(Humming)



03	23	48	12	CDR	Okay.
03	23	48	58	CDR	You want one?
03	23	48	59	CMP	•••
03	23	49	00	CDR	Yes.
03	23	49	02	CMP	•••
03	23	49	43	CDR	We've got a roll rate in; 0.3-degree roll rate. Now it's taking it out; now it's taking it back out the other way.
03	23	50	34	LMP	Now, let's see.
03	23	50	41	CDR	I'll keep an eye on for you.
03	23	51	04	CDR	on here.
03	23	51	06	LMP	Okay, I'm going on.
03	23	51	80	CDR	Okay.
03	23	53	30	CDR	What's that?
03	23	53	34	IMP	Did you repress, huh?
03	23	54	.24	LMP	How come you don't LM power?
03	23	54	26	CMP	Okay. Stand by. You're on LM power. What?
03	23	54	38	CDR	What did he say?
.03	23	54	39	LMP	•••
03	23	54	41	CMP	Oh, what time is it? It's 95:54.
03	23	55	12	CMP	Now, switch from RATE, HIGH, to RATE, LOW. But that might make it better and maybe a little bit worse.
03	23	55	21	LMP	•••
03	23	55	35	CMP	I guess that's right then, Neil; it rattles across the deadband at a fairly high rate.



03 23 55 44 LMP ...

03 23 55 46 CMP Alright.

03 23 56 31 LMP ..

03 23 56 34 CMP Sure as hell is.

03 23 56 50 CMP I can't get that ...

03 23 56 53 CDR This one - this one? That won't hurt it. ...

03 23 59 09 CMP Stand by for some MASTER ALARMS; I'm purging.





DAY 5

04	00	00	28	LMP	•••
04	00	00	30	CDR	Oh,, Mike.
04	00	00	34	CMP	It's 96 hours even. 96 even and coming up on 40 seconds. Ready -
04	00	00	40	CMP	MARK it.
04	00	00	48	LMP	•••
04	00	00	50	CMP	Okay, 96:01 - 5, 4, 3, 2, 1 -
04	00	01	00	CMP	MARK -
04	00	01	01	CMP	96:01.
04	00	01	03	LMP	3, 4, 5.
04	00	01	06	CMP	Good.
04	00	02	01	CMP	Okay, stand by for more thruster firing here.
ОĄ	00	04	06	CDR	Is this
04	00	04	09	CMP	No, this one's yours. You going to wear this for
04	00	04	11	CDR	•••
04	00	04	12	CMP	Okay, I'm going to camera out of its way.
Oł	00	04	33	LMP	•••
04	00	04	40	CMP	Okay, I wouldn't be surprised all over this goddam stuff.
04	00	05	00	CMP	A three-ring circus. I got a fuel cell purge in progress and trying to set up cameras and brackets, watch an AUTO maneuver, and -
04	00	05	22	CMP	Jesus Christ!



04	00	07	58	CMP	NORMAL, NORMAL.
04	00	09	19	CMP	Another MASTER ALARM coming.
04	00	10	52	CMP	Stand by for MASTER ALARM.
04	00	12	54	CMP	Neil, where's the voice tape recorder, you know?
04	00	12	59	CDR	Might be in the
04	00	13	01	CMP	Okay. Oh, you son of a bitch, you! Gah!
04	00	13	10	CDR	•••
04	00	16	17	CDR	?
04	00	16	18	CMP	Can't get it; it's behind the
04	00	16	27	CDR	Yes.
04	00	16	28	CMP	hard time getting anything down here
04	00	16	37	CDR	Okay.
04	00	16	38	CMP	You got some things up there.
04	00	16	41	CMP	Neil, all this food and stuff up here, you going to take with you, or drink, or eat?
04	00	17	47	CDR	No, I'll take
04	00	17	54	CMP	Okay. Chewing gum, you want any of that?
04	00	18	07	CDR	concerned
04	00	18	12	LMP	•••
04	00	18	19	CMP	Neil, I hate to bother you; could you get my solo book out of R-1 there?
04	00	18	23	CDR	What?
04	00	18	24	CMP	My solo book out of R-1.
04	00	18	28	CDR	Solo book?

· CONFIDENTIAL

04	00]	18 29	CMP	Yes. Look
04	00	18 30	CDR	R-1?
04	00	18 31	. CMP	Yes, it should be in R-1. Big frapping book, with a bunch of updates on the cover. Thank you, that's it. Appreciate it.
04	00 2	20 10	CMP	Neil, do you recall the highest rate you saw during this recent thruster activity? Did you say 0.4 or thereabouts?
04	00 2	20 19	CDR	What?
04	00 2	20 20	CMP	Do you recall the - any kind of body rates that you saw during that thruster activity? Didn't you say something about 0.4? Maybe - remember when the SCS was acting up?
04	00 2	20 30	CDR	Ah
04	00 2	23 02	CMP	Houston, Columbia. Over.
04	00 2	23 08	CC	this is Houston. You can turn on the IMU. Over.
04	00 2	23 20	CMP	Houston, this is Columbia. Over.
04	00 2	23 32	CC	Columbia, this is Houston. How do you read? Over.
04	00 2	23 35	CMP	Houston, Columbia. Reading you loud and clear. How me? Over.
04	00 2	24 00	CMP	Hey, Buzz? How about
04	01 3	30 22	CC	Eagle, Houston. We'd like aft now and forward at AOS. Over.
04	01 3	30 25	LMP	Roger.
04	01 3	31 06	CC	Apollo 11, Houston. 30 seconds to LOS. Both spacecraft looking good going over the hill. Out.
04	01 3	34 43	CMP	Eagle, Columbia.



04 01 34 46	CDR	Go ahead.
04 01 34 47	CMP	Roger. I'm getting ready to preload the probe. I'm going to disable all my roll thrusters. Would you please monitor my roll, your yaw?
04 01 34 54	CDR	Roger.
04 01 36 41	CMP	Eagle, Columbia.
04 01 36 43	CDR	Go ahead.
04 01 36 45	CMP	I got another "Verify capture latches engaged" on my checklist. I've already preloaded the probe; it's sort of silly, but sort of your option whether you want to verify they're engaged or not.
04 01 36 56	LMP	Okay, we got the hatch all latched up now, and we're getting ready for pressure-integrity check; so, why don't you go ahead?
04 01 37 04	CMP	Okay.
04 01 39 57	LM P	Mike, let us know how you're coming up there now and then.
04 01 40 01	CMP	I'm doing just fine. I've cocked eight out of the 12 docking latches, and everything is going nominally.
04 01 40 07	IMP	Okay.
04 01 41 14	CMP	All 12 docking latches are cocked.
04 01 41 17	LMP	Okay.
04 01 41 21	CMP	And I'm ready to button up the hatch.
04 01 46 46	L M P	Hey, Mike. Have you got the - got to the tunnel vent step yet?
04 01 46 52	CMP	I'm just coming to that. What can I do for you?
04 01 46 55	LMP	Well, we're waiting on you.



04 02 05 12 CMP

04	Ol	46	56	CMP	Okay.
04	01	46	59	LMP	We're still ahead of the timeline, so take your time.
04	01	47	03	CMP	Okay.
04	01	47	14	CMP	Okay, I'm ready to go to LM tunnel vent.
04	01	48	13	LMP	You got it all vented now?
04	01	48	17	CMP	Negative, it's a slow process. I'm on VENT, but - it's just going to take a little while here.
04	01	48	22	LMP	Roger. Just give us a call. We're pressing on with some other stuff.
04	01	48	26	CMP	Okay.
04	01	51	39	CMP	How's our attitude holding?
04	01	51	42	CDR	Looks good.
04	01	51	43	CMP	Okay, this - this thing's supposed to take about 8 minutes; we've got about 3 of them gone, so in about another 5 minutes, I should be able to turn my thrusters back on.
04	02	01	03	LMP	Moving in.
04	02	01	04	CDR	How you doing, Mike?
04	02	01	06	CMP	Doing just fine. The - Stand by, I'll give you the DELTA-P reading - 3.0; I need 3.5 before I can turn my thrusters back on.
04	02	01	16	LMP	Okay.
04	02	04	59	CMP	I've got a 3.5 psid now; I'm going to start a maneuver here in a few minutes to depressurize it.
04	02	05	05	LMP	Okay.



How you - how you guys doing?

04 02 15 09 LMP

04 02 15 10 CDR

CONFIDENTIAL

02 05	15	IMP	Okay. We're doing our regulator checks now.
02 05	21	CMP	So I heard.
02 07	21	CMP	I'm starting the maneuver.
02 12	80	LMP	How long you got - to end this maneuver, Mike?
02 12	! 12	CMP	Oh, about another 2 or 3 minutes we should be there - no, less than that.
02 14	02	CMP	We're there; we're at the new attitude.
02 14	07	CDR	Okay, we're going to put our gear down.
02 14	29	LMP	MASTER ARM
02 14	34	CDR	Okay.
02 14	35	LMP	LANDING GEAR DEPLOY, FIRE.
02 14	37	CDR	Here we go, Mike.
02 14	46	LMP	Bam, it's out. Ain't no doubt about that.
02 14	50	CDR	And it's gray.
02 14	52	LMP	Alright. Your ED LOGIC POWER A, CLOSED.
02 14	57	CDR	LOGIC POWER A, CLOSED.
02 15	00	IMP	Alright, fire it again.
02 15	03	CDR	Okay.
02 15	05	LMP	Nothing happened, huh?
02 15	06	CDR	Right.
02 15	07	LMP	Okay, now
02 15	08	CDR	I heard it click.
	02 05 02 07 02 12 02 14 02 14 02 14 02 14 02 14 02 14 02 14 02 15 02 15 02 15	02 05 15 02 07 21 02 12 08 02 12 12 02 14 07 02 14 34 02 14 35 02 14 37 02 14 50 02 14 50 02 14 50 02 14 57 02 15 00 02 15 03 02 15 05 02 15 06 02 15 07	02 05 21 CMP 02 12 08 LMP 02 12 12 CMP 02 14 02 CMP 02 14 07 CDR 02 14 34 CDR 02 14 35 LMP 02 14 37 CDR 02 14 46 LMP 02 14 50 CDR 02 14 57 CDR 02 15 00 LMP 02 15 05 LMP 02 15 06 CDR



Yes, so did I.

That relay, I suppose.

04	02	15	12	LMP	MASTER	ARM.	OFF.
-	~			777-77	LIND THE	ALL UT	OLL

appears as though the antenna would have to be looking through the LM in order to reach the earth. Over.

04 02 24 03	LMP	Roger. Ready to copy.
04 02 24 32	LMP	Roger. IM weight, 33627; CSM weight, 36651; pitch trim, 00470; roll trim, 00589. Over.
04 02 25 02	LMP	Roger. Understand.
04 02 25 12	CMP	Houston, Columbia. Do you read?
04 02 25 29	CMP	Roger. S-BAND VOICE to VOICE. How do you read now?
04 02 25 45	CMP	Houston, Columbia. Over.
04 02 25 53	CMP	Houston, Columbia in DOWN VOICE BACKUP. Do you read?
04 02 26 04	CMP	Affirmative. Columbia in DOWN VOICE BACKUP. How do you read me?
04 02 26 20	LMP	Roger. Eagle's in VOICE mode. How do you read? Over.
04 02 26 34	CMP	Houston, Columbia's in OMNI C, Charlie, DOWN VOICE BACKUP and, when you get a chance, could you look up the coordinates of 130 for me, please? I have conflicting information between my cue card and my flight plan. I'd like to know which coordinates you want me to use.
04 02 27 04	LMP	Houston, Eagle. Completed gear extension okay.
04 02 27 54	CMP	Thank you, Houston.
04 02 29 14	CMP	Yes, I had the coordinates loaded off the cue card which is - for crater 130.
04 02 31 29	CMP	Roger. Thank you.
04 02 33 11	LMP	Roger. We're just sitting around waiting for something to do. We need a state vector, a



REFSMMAT before we can proceed on with the AGS,

and we	e need you	to watch	our DAP	data load,	gimbal
		d throttle			

04 02 33 54	Roger. We'll go ahead with the DAP	
	throttle check since we don't have a	gimbal drive
	test, okay?	

04 02 38 03	LMP	Roger. In accordance with the - page 47, step 1, we had the guidance control in PGNS and MODE CONTROL, PGNS, AUTO; and, of course, the circuit breakers are not in on the thrusters yet, so when we started through the DAP and proceeded on NOUN 46 - and we're looking at NOUN 47 now - why, we got an RCS TCA light, and we've got four out of the eight other bright-colored red flags. I think that this is explained by the fact that we
		are in - PGNS and AUTO and just unable to fire the thrusters. Over.

04 02 39 21 LMP Roge

04 02 40 00	CDR	Houston, Eagle. Are you going to need the high
		gain before you can look at our GDA position indicators?

04	02	40	35	CDR	Ī	can	go	to	a	high	
							φ-				

04 02 40 41	LMP	I can give you HIGH BIT RATE	E on the OMNI's if
		that will help you any.	

04 02 42 21 CMP AUTO optics is pointed just a little bit north of crater 130; pointing north.



04	02.	44	13	LMP	Houston, ragle. We're ready to pressurize the RCS. Over.
04	02	44	50	LMP	Roger.
04	02	44	57	IMP	That's affirmative; the landing gear is out and gray.
04	02	45	53	CMP	Houston, Columbia. I've completed my marks. I've gone ACCEL COMMAND in all three axes to prevent that thruster firing that last time.
04	02	46	47	CMP	Houston, Columbia. As soon as you have the necessary data on the downlink, let me know and I'll proceed.
04	02	46	59	CMP	Stand by, please.
04	02	47	02	CMP	I will.
04	02	47	21	CMP	Roger.
04	02	47	47	LMP	Roger. Looks good.
04	02	47	59	LMP	Ready to copy.
04	02	48	33	LMP	Roger. 224, plus 60267; 225, plus 58148; 226, plus 70312; 227, minus 50031. Over.
04	02	49	16	CMP	Eagle, Columbia. My P22 is complete. I'm continuing this maneuver to AGS CAL attitude.
04	02	49	26	LMP	Roger.
04	02	49	45	LMP	Roger. Columbia, Eagle. Have you about maneuvered there, yet?
04	02	49	52	CMP	Negative.
04	02	49	59	LMP	Houston, Eagle. Are those angles for after the maneuver that Columbia is going to make or are they for right now? Over.
04	02	50	14	CMP	We have about another 120 degrees to go, Buzz.
04	02	51	10	LMP	Houston, Eagle. I believe I've got you on the high-gain antenna now in HIGH BIT RATE. Over.



COMFID	ENTI	AL
-		

						COMPETIAL
	04	02	52	30	CMP	You've got POO and DATA.
	04	02	52	40	LMP	Columbia.
	04	03	29	11	CMP	Columbia, out.
	04	03	29	16	CMP	All Columbia systems looking good.
	04	03	31	42	CMP	It's nice and quiet over here, isn't it?
	04	03	31	56	CMP	Eagle, you read Columbia?
	04	03	31	58	LMP	Roger. Loud and clear.
	04	03	32	03	CMP	Okay, everything's going well. Everything's quiet over on this side.
	04	03	32	07	LMP	You bet.
	04	03	32	09	CMP	Okay. I'm standing by to record your data anytime it's convenient for you; angles coming up in another 2 minutes.
	04	03	32	31	LMP	Okay, I'm ready to go to B DATA now.
	04	03	32	35	CMP	Roger and out.
	04	03	33	00	LMP	Columbia, Eagle. How do you read?
	04	03	33	04	CMP	Read you loud and clear, Buzz.
	04	03	33	06	LMP	Very good.
,	04	03	33	10	CMP	•••
	04	03	34	48	IMP	Mike, are you in AGS CAL attitude now?
	04	03	34	54	CMP	That's affirm. I'm holding you there with the DAP, getting the deadband. When you get ready to do the AGS CAL, I will sort of quiet down the thruster firing and then hope to stop it altogether, but I don't even think that'll get it.
	04	03	35	09	LMP	Okay. Well, I'm just about ready to do that.



just tell me.

Whenever you're ready to let it go free, why

O4 03 35 40 CMP Okay, it looks real quiet now; I'm ready to go right now. O4 03 36 00 CMP Buzz, you copy? O4 03 36 13 LMP Okay, Mike. Thanks. O4 03 36 17 CMP Now, might check me on this, I - it's - I'm ready to go anytime you're ready. O4 03 36 24 LMP Roger. We'll be ready to go in just a minute. O4 03 37 46 LMP Okay, I'm starting my 5-minute rate - right now. O4 03 40 00 CMP As a matter of interest, I appear to be drifting in my roll; I'm holding my pitch and yaw pretty constant, and I'm staying a good 15 degrees late in the program. O4 03 40 17 CMP Looks like a O4 03 40 31 CMP Halfway through it, it looks like I have degrees in roll is about all. O4 03 41 22 LMP Mike, what's your SEP time? O4 03 41 26 CMP A few minutes. O4 03 42 01 CMP GET of the separation burn is 100:39:50 even. O4 03 42 23 CMP I'm surprised they didn't update it by 3 or 4 minutes to, you know, make that DELTA-V be in the same position that they wanted. O4 03 42 33 LMP Yes, I agree.					
Oh 03 36 10 CMP Buzz, you copy? Oh 03 36 13 LMP Okay, Mike. Thanks. Oh 03 36 17 CMP Now, might check me on this, I - it's - I'm ready to go anytime you're ready. Oh 03 36 24 LMP Roger. We'll be ready to go in just a minute. Oh 03 37 46 LMP Okay, I'm starting my 5-minute rate - right now. Oh 03 40 00 CMP As a matter of interest, I appear to be drifting in my roll; I'm holding my pitch and yaw pretty constant, and I'm staying a good 15 degrees late in the program. Oh 03 40 15 LMP Roger. Oh 03 40 31 CMP Halfway through it, it looks like I have degrees in roll is about all. Oh 03 40 39 LMP Yes, those look like good ones right now. Oh 03 41 22 LMP Mike, what's your SEP time? Oh 03 41 26 CMP A few minutes. Oh 03 42 01 CMP I haven't gotten the updates for undocking time; I'm still carrying 100 hours 15 minutes, I guess, Oh 03 42 23 CMP I'm surprised they didn't update it by 3 or 4 minutes to, you know, make that DELTA-V be in the same position that they wanted.	04	03-3	35 40	CMP	
Oh 03 36 13 LMP Okay, Mike. Thanks. Oh 03 36 17 CMP Now, might check me on this, I - it's - I'm ready to go anytime you're ready. Oh 03 36 24 LMP Roger. We'll be ready to go in just a minute. Oh 03 37 46 LMP Okay, I'm starting my 5-minute rate - right now. Oh 03 40 00 CMP As a matter of interest, I appear to be drifting in my roll; I'm holding my pitch and yaw pretty constant, and I'm staying a good 15 degrees late in the program. Oh 03 40 15 LMP Roger. Oh 03 40 17 CMP Looks like a Oh 03 40 31 CMP Halfway through it, it looks like I have degrees in roll is about all. Oh 03 40 39 LMP Yes, those look like good ones right now. Oh 03 41 22 LMP Mike, what's your SEP time? Oh 03 41 26 CMP A few minutes. Oh 03 42 01 CMP I haven't gotten the updates for undocking time; I'm still carrying 100 hours 15 minutes, I guess, Oh 03 42 23 CMP I'm surprised they didn't update it by 3 or 4 minutes to, you know, make that DELTA-V be in the same position that they wanted.	04	03 3	36 00	CMP	Buzz, you copy?
O4 03 36 17 CMP Now, might check me on this, I - it's - I'm ready to go anytime you're ready. O4 03 36 24 IMP Roger. We'll be ready to go in just a minute. O4 03 37 46 IMP Okay, I'm starting my 5-minute rate - right now. O4 03 40 00 CMP As a Matter of interest, I appear to be drifting in my roll; I'm holding my pitch and yaw pretty constant, and I'm staying a good 15 degrees late in the program. O4 03 40 15 IMP Roger. O4 03 40 17 CMP Looks like a O4 03 40 31 CMP Halfway through it, it looks like I have degrees in roll is about all. O4 03 40 39 IMP Yes, those look like good ones right now. O4 03 41 22 IMP Mike, what's your SEP time? O4 03 41 49 CMP GET of the separation burn is 100:39:50 even. O4 03 42 01 CMP I haven't gotten the updates for undocking time; I'm still carrying 100 hours 15 minutes, I guess, O4 03 42 23 CMP I'm surprised they didn't update it by 3 or 4 minutes to, you know, make that DELTA-V be in the same position that they wanted.	04	03 3	36 10	CMP	Buzz, you copy?
ready to go anytime you're ready. 04 03 36 24 IMP Roger. We'll be ready to go in just a minute. 04 03 37 46 IMP Okay, I'm starting my 5-minute rate - right now. 04 03 40 00 CMP As a matter of interest, I appear to be drifting in my roll; I'm holding my pitch and yaw pretty constant, and I'm staying a good 15 degrees late in the program. 04 03 40 15 IMP Roger. 04 03 40 31 CMP Looks like a 04 03 40 31 CMP Halfway through it, it looks like I have degrees in roll is about all. 04 03 40 39 IMP Yes, those look like good ones right now. 04 03 41 22 IMP Mike, what's your SEP time? 04 03 41 26 CMP A few minutes. 04 03 42 01 CMP GET of the separation burn is 100:39:50 even. 04 03 42 23 CMP I'm surprised they didn't update it by 3 or 4 minutes to, you know, make that DELTA-V be in the same position that they wanted.	04	03 3	36 13	LMP	Okay, Mike. Thanks.
Okay, I'm starting my 5-minute rate - right now. Okay, I'm starting my 5-minute rate - right now. As a Matter of interest, I appear to be drifting in my roll; I'm holding my pitch and yaw pretty constant, and I'm staying a good 15 degrees late in the program. Ok 03 40 15 LMP Roger. Ok 03 40 17 CMP Looks like a Ok 03 40 31 CMP Halfway through it, it looks like I have degrees in roll is about all. Ok 03 40 39 LMP Yes, those look like good ones right now. Ok 03 41 22 LMP Mike, what's your SEP time? Ok 03 41 26 CMP A few minutes. Ok 03 42 01 CMP GET of the separation burn is 100:39:50 even. Ok 03 42 23 CMP I haven't gotten the updates for undocking time; I'm still carrying 100 hours 15 minutes, I guess, Ok 03 42 23 CMP I'm surprised they didn't update it by 3 or h minutes to, you know, make that DELTA-V be in the same position that they wanted.	04	03 3	36 17	CMP	
As a matter of interest, I appear to be drifting in my roll; I'm holding my pitch and yaw pretty constant, and I'm staying a good 15 degrees late in the program. O4 03 40 15 LMP Roger. O4 03 40 31 CMP Looks like a O4 03 40 31 CMP Halfway through it, it looks like I have degrees in roll is about all. O4 03 40 39 LMP Yes, those look like good ones right now. O4 03 41 22 LMP Mike, what's your SEP time? O4 03 41 26 CMP A few minutes. O4 03 42 01 CMP GET of the separation burn is 100:39:50 even. O4 03 42 23 CMP I haven't gotten the updates for undocking time; I'm still carrying loo hours 15 minutes, I guess, O4 03 42 23 CMP I'm surprised they didn't update it by 3 or 4 minutes to, you know, make that DELTA-V be in the same position that they wanted.	04	03 3	36 24	LMP	Roger. We'll be ready to go in just a minute.
in my roll; I'm holding my pitch and yaw pretty constant, and I'm staying a good 15 degrees late in the program. O4 03 40 15 LMP Roger. O4 03 40 17 CMP Looks like a O4 03 40 31 CMP Halfway through it, it looks like I have degrees in roll is about all. O4 03 40 39 LMP Yes, those look like good ones right now. O4 03 41 22 LMP Mike, what's your SEP time? O4 03 41 26 CMP A few minutes. O4 03 41 49 CMP GET of the separation burn is 100:39:50 even. O4 03 42 01 CMP I haven't gotten the updates for undocking time; I'm still carrying 100 hours 15 minutes, I guess, O4 03 42 23 CMP I'm surprised they didn't update it by 3 or 4 minutes to, you know, make that DELTA-V be in the same position that they wanted.	04	03 3	37 46	LMP	Okay, I'm starting my 5-minute rate - right now.
O4 03 40 17 CMP Looks like a O4 03 40 31 CMP Halfway through it, it looks like I have degrees in roll is about all. O4 03 40 39 LMP Yes, those look like good ones right now. O4 03 41 22 LMP Mike, what's your SEP time? O4 03 41 26 CMP A few minutes. O4 03 41 49 CMP GET of the separation burn is 100:39:50 even. O4 03 42 01 CMP I haven't gotten the updates for undocking time; I'm still carrying 100 hours 15 minutes, I guess, O4 03 42 23 CMP I'm surprised they didn't update it by 3 or 4 minutes to, you know, make that DELTA-V be in the same position that they wanted.	04	03 1	+0 00	CMP	in my roll; I'm holding my pitch and yaw pretty constant, and I'm staying a good 15 degrees late
O4 03 40 31 CMP Halfway through it, it looks like I have degrees in roll is about all. Yes, those look like good ones right now. Mike, what's your SEP time? A few minutes. A few minutes. GET of the separation burn is 100:39:50 even. I haven't gotten the updates for undocking time; I'm still carrying 100 hours 15 minutes, I guess, I'm surprised they didn't update it by 3 or 4 minutes to, you know, make that DELTA-V be in the same position that they wanted.	04	03 1	40 15	LMP	Roger.
degrees in roll is about all. O4 03 40 39 IMP Yes, those look like good ones right now. O4 03 41 22 IMP Mike, what's your SEP time? O4 03 41 26 CMP A few minutes. O4 03 41 49 CMP GET of the separation burn is 100:39:50 even. O4 03 42 01 CMP I haven't gotten the updates for undocking time; I'm still carrying 100 hours 15 minutes, I guess, O4 03 42 23 CMP I'm surprised they didn't update it by 3 or 4 minutes to, you know, make that DELTA-V be in the same position that they wanted.	04	03 1	40 17	CMP	Looks like a
04 03 41 22 LMP Mike, what's your SEP time? 04 03 41 26 CMP A few minutes. 04 03 41 49 CMP GET of the separation burn is 100:39:50 even. 04 03 42 01 CMP I haven't gotten the updates for undocking time; I'm still carrying 100 hours 15 minutes, I guess, 04 03 42 23 CMP I'm surprised they didn't update it by 3 or 4 minutes to, you know, make that DELTA-V be in the same position that they wanted.	04	03 1	40 31	CMP	
O4 O3 41 26 CMP A few minutes. O4 O3 41 49 CMP GET of the separation burn is 100:39:50 even. O4 O3 42 O1 CMP I haven't gotten the updates for undocking time;	04	03 1	40 39	IMP	Yes, those look like good ones right now.
O4 03 41 49 CMP GET of the separation burn is 100:39:50 even. O4 03 42 01 CMP I haven't gotten the updates for undocking time; I'm still carrying 100 hours 15 minutes, I guess, O4 03 42 23 CMP I'm surprised they didn't update it by 3 or 4 minutes to, you know, make that DELTA-V be in the same position that they wanted.	04	03	41 22	LMP	Mike, what's your SEP time?
O4 03 42 01 CMP I haven't gotten the updates for undocking time; I'm still carrying 100 hours 15 minutes, I guess, O4 03 42 23 CMP I'm surprised they didn't update it by 3 or 4 minutes to, you know, make that DELTA-V be in the same position that they wanted.	04	03	41 26	CMP	A few minutes.
I'm still carrying 100 hours 15 minutes, I guess, O4 03 42 23 CMP I'm surprised they didn't update it by 3 or 4 minutes to, you know, make that DELTA-V be in the same position that they wanted.	04	03	41 49	CMP	GET of the separation burn is 100:39:50 even.
minutes to, you know, make that DELTA-V be in the same position that they wanted.	04	03	42 01	CMP	I haven't gotten the updates for undocking time; I'm still carrying 100 hours 15 minutes, I guess,
04 03 42 33 LMP Yes, I agree.	04	03	42 23	CMP	minutes to, you know, make that DELTA-V be in
	04	03	42 33	LMP	Yes, I agree.





				COMINEMIAN
04	03 42	≥ 38	CMP	So we're about 3 minutes ahead of the printed flight plan; it might be wise to try to SEP about 3 minutes early, and we can give them a GET of SEP that's precise whenever they want it.
04	03 43	3 06	CMP	I have 5 minutes and 15 seconds since we started. Attitude is holding very well.
04	03 43	3 21	LMP	Roger, Mike. Just hold it a little bit longer.
04	03 43	3 25	CMP	No sweat, I can hold it all day. Take your sweet time. How's the Czar over there? He's so quiet.
04	03 43	45	CDR	Just hanging on - and punching.
04	03 43	49	CMP	I didn't know radio I've ever seen a radio. All I can say is, "Beware the revolution."
04	03 46	21	CMP	You cats take it easy on the lunar surface; if I hear you huffing and puffing, I'm going to start bitching at you.
04	03 46	28	LMP	Okay, Mike.
04	03 46	37	CDR	I just pressurized the DPS looks okay, Mike.
04 (03 46	40	CMP	Roger that.
04 (03 49	19	LMP	Hey, Mike, can you see where our radar's pointing now?
04 (03 49	29	CMP	Well, it looks like it's pointed right at my head; that's hard south; so's your radio beacon.
04 (03 49	34	LMP	Okay. It should really - it should be pointing from the - you know, our forward axis? It should be pointing up at 40 degrees and, you know -
04 ()3 49	48	CMP	Okay. We've wandered back over the bellyband now - let me assure that AGS CAL.
04 (3 49	54	LMP	•••
04 0	3 50	19	CMP	How'd the AGS CAL work out?
04 0	3 50	23	LMP	Oh, it danced around a little bit, but seemed to go right back to the original numbers.



					u de la companya del companya de la companya del companya de la co
04	03	50	33	CMP	Okay. I'm going to start a maneuver now to our undocking attitude.
04	03	51	21	CMP	Now the undock attitude and the SEP attitude ought to be the same, so I'm going to go to what they gave me for the updated separation-burn attitude. That's just about 7 degrees off, but it's in your flight plan for the undock attitude.
04	03	51	38	LMP	Okay.
04	03	53	12	CMP	When your rendezvous radar self-test is complete, let me know and I'll check out my transponder.
04	03	53	30	LMP	Excuse me, Mike, what did you say?
04	03	53	33	CMP	I say, when your rendezvous radar self-test is complete, let me know and I'll check out my transponder.
04	03	53	38	LMP	Yes, we're through with that now.
04	03	53	41	CMP	Thank you. I'm maneuvering the
04	03	58	44	CMP	That transponder checked out. I hope they've got a nice, big, strong for you.
04	03	58	49	LMP	Very good.
04	03	59	56	LMP	Hey, Mike, what would you recommend as a good setting on the 16 millimeter?
04	04	00	02	CMP	Well, what they recommend for you is f:8 at 1/250th and put it not on infinity, but on 7 feet, which covers all the way from infinity down to a very short distance to keep it in focus, and 6 frames per second, I guess.
04	04	00	25	LMP	Yes, what you say, f:8 at 1/250th?
04	04	00	28	CMP	Yes, f:8 at 1/250th. And after you get it all set up, check that f-stop again because it slides and slips off with very little twist.
04	04	03	53	CMP	How about using, as an undocking time, 100 hours and 12 minutes? That suit your fancy?





04 04 03 59 CDR That'll be fine.

04 04 04 05 CMP Okay.

04 04 04 11 CDR What have you got for AOS, Mike?

04 04 04 14 CMP I have 100 hours and 16 minutes.

04 04 04 20 CDR Okay.

04 04 10 44 CMP We got just about a minute to go; you guys all set?

04 04 10 48 CDR Yes, I think we're about ready.

04 04 11 47 CDR We're all set when you are, Mike.

04 04 11 51 CMP 15 seconds.

04 04 12 03 CMP Okay, there you go. Beautiful!

04 04 12 06 CDR ...

04 04 12 10 LMP Looks like a good SEP.

04 04 12 19 CMP Looks good to me.

04 04 12 59 CDR Okay. I've killed my rate, Mike, so you drift out to the distance you like and then stop your rate.

04 04 13 13 CDR Starting my yaw.

04 04 13 30 CDR There's sure a better visual in the simulator.

04 04 13 38 CMP Okay. I picked up a little roll; I'm going to get rid of it.

04 04 14 22 CDR Okay with you if I start my pitch, or you think you're not far enough away yet, Mike?

04 04 14 31 CMP I'd prefer you stand by just a couple of seconds, Neil.

04 04 14 34 CDR Okay. I'll wait for when you're ready - when you think you've got your rates killed perfectly.



04	04	14	39	CMP	Okay. I'm still holding
04	04	14	41	CDR	•••
04	04	15	26	CMP	Okay, looks pretty good to me now.
04	04	15	30	CDR	Okay.
04	04	16	34	CMP	Just like in the simulator, you're drifting off to one side and down below a little bit.
04	04	16	39	CDR	Yes.
04	04	17	06	CMP	The gear are looking good; I've seen three of them.
04	04	17	11	CDR	The MESA is not down, right?
04	04	17	14	CMP	Say again.
04	04	17	15	CDR	The MESA's still up?
04	04	17	19	CMP	Yes.
04	04	17	20	CDR	Good.
04	04	17	49	CMP	Now, you're looking good.
04	04	17	59	LMP	Roger. Eagle's undocked. The Eagle has wings. Looking good.
04	04	18	18	CMP	Okay. You've got it, POO and DATA.
04	04	18	39	CDR	You check our tracking light, Mike?
04	04	18	1414	CMP	It came on.
04	04	18	56	CMP	Camera's working beautifully.
04	04	19	00	CDR	Track off?
04	04	19	04	CMP	It's off.
04	04	19	05	CDR	I'm ready to start my yaw maneuver if it suits you, Mike.



اه ده دا		
04 04 20 04	CDR	Does it look like you're going to be able to do this without firing any thrusters, Mike?
04 04 20 11	CMP	I'd have to fire laterally once or twice.
04 04 20 22	CMP	Very small.
04 04 20 26	LMP	Go ahead, Houston. Eagle is ready to copy.
04 04 21 49	LMP	Go ahead.
04 04 21 59	LMP	That's affirmative. Go ahead with the PDI.
04 04 24 46	LMP	Roger. Back to BLOCK and DOI: 101:36:14.07; minus 0075.8, plus all zeros, plus 0009.8; 0057.2, plus 0008.5, 0076.4, 0:30; 000, 293; minus 0075.9, plus all zeros, plus 0009.0; NA. Over.
04 04 25 39	LMP	Okay, PDI pad: 102:33:04.36; 09:50; minus 0002.1; 182, 287, 000; plus 56919. PDI less than 10: 105:12:30.00. PDI abort greater than 10: 103:40:00.00, 107:11:30.00. No PDI plus 12 abort: 102:44:37.00; plus 0122.3, minus all zeros, plus 0188.9; 0152.0, plus 0011.0, 0225.0, 0:46; 000, 190; plus 0118.7, plus 0000.0, plus 0191.1; 103:31:07.00; 105:12:30.00. Over.
04 04 29 00	CMP	Neil, I'm maneuvering in roll.
04 04 29 03	CDR	Roger. I see.
. 04 04 29 08	LMP	Houston, Eagle. Are you copying the fairly large numbers for range and range rate in - VERB 83? And did you - you just give us a state vector that changed one of the two vehicles? Over.
04 04 29 38	LMP	Okay. That explains the difference.
04 04 31 03	CDR	You want him to go to HIGH GAIN, YAW, zero or - say again the numbers.
04 04 31 17	CDR	Okay. YAW, zero; PITCH, minus 20, on the HIGH GAIN. Columbia.
04 04 31 24	CMP	Yes, I copy that, and I'll do it just as soon as I get to it.



04	04	31	27	CDR	Okay, he says he'll do that as soon as he gets around there.
04	04	31	38	CMP	Okay, Neil, I'm all set for the SEP burn, and we're looking good on this phasing.
04	04	31	42	CDR	Okay.
04	04	32	38	CMP	Columbia, read you loud and clear. Houston, how me?
04	05	26	54	LMP	Burn time, 30 seconds.
04	05	28	44	LMP	Okay, state vector looks relatively good
04	05	29	01	CDR	Mike, how do you read?
04	05	29	10	LMP	Columbia, Eagle. How do you read?
04	05	29	12	CMP	Very good. How do you read me?
04	05	29	13	LMP	Very good. If you are ready, give the mark and we'll go to B DATA. Over.
04	05	29	19	CMP	Stand by 1. I'm
04	05	29	22	LMP	Are you?
04	05	29	27	CDR	63.
04	05	29	56	CMP	; they look good.
04	05	29	59	LMP	Okay, let's switch to B DATA now.
04	05	30	02	CMP	Okay.
04	05	30	25	CMP	Eagle, Columbia.
04	05	30	29	LMP	Go ahead.
04	05	30	31	CMP	Columbia's
04	05	37	45	CMP	Eagle, Columbia. How's it going?
04	05	37	47	CDR	Mike, the burn's complete; it was on time - residuals are nulled, and AGS's free.



04 05 37 55 CMP Beautiful.

04 05 42 58 CMP Eagle, Columbia.

04 05 42 59 LMP Go ahead.

04 05 43 02 CMP Roger. I'm ready to go back to VHF RANGING configuration. Be alright?

04 05 43 08 LMP Roger. Let's go now to VHF RANGING.

04 05 43 11 CMP Over and out.

04 05 43 20 CMP Okay.

04 05 43 24 LMP And you got VERB 76 in?

04 05 43 27 CMP Yes, 76 is in ... locked up.

04 05 43 47 CMP And we're ... 7.5 ...

04 05 43 52 LMP Roger. That's just what we got, 7.6.

04 05 43 55 CMP Okay.

04 05 43 59 CDR POO?

04 05 44 10 CDR 8 minutes - -

04 05 44 11 LMP We're in good shape - -

04 05 44 12 CDR -- coming up on 8 minutes.

04 05 44 13 LMP -- for ... --

04 05 44 15 CDR HIGH BIT, 8 minutes.

04 05 44 17 LMP You don't have an 8-minute mark.

04 05 44 18 CDR 67 feet per second. Go ahead with the ...

04 05 44 23 LMP Can't beat that. Okay, through with that?

04 05 44 26 CDR Yes. I like it.

04 05 44 31 LMP Hold on to the ... below.

04	05	44 ·	35	CDR	Okay. And I'll pull the breakers - think we can roll.
04	05	44	51	LMP	Yes.
04	05	45	03	LMP	Got them both?
04	05	45	05	CDR	What?
04	05	45	06	LMP	Got them both?
04	05	45	07	CDR	Yes
04	05	45	34	LMP	Okay, it
04	05	45	42	CDR	Going to load the PDI plus 12, right?
04	05	45	52	LMP	Right.
- 04	05	45	54	CDR	Okay. I'm going to start pitching down to 125.
04	05	46	15	LMP	No PDI plus 12.
04	05	46	34	CMP	I have you right down 65 feet per second.
04	05	46	38	CDR	Sounds good,
04	05	47	03	LMP	Okay, the camera is set. And ought to be ready to do the P52.
04	05	47	13	CDR	Yes.
04	05	47	15	LMP	Not going to be much of a drift check.
04	05	47	23	CDR	It - it torques them late enough to ensure that the drift check.
04	05	47	32	LMP	Sure seems like we're going the wrong way.
014	05	47	42	LMP	How much do we got to go to pick it up?
Οħ	05	47	46	CDR	Got to go - oh, half the moon to go, I guess.
Of	05	48	05	CDR	Coming down already.
Οŗ	05	48	06	LMP	Okay. It's got us 152; it's 151; there's, okay?



04 05 48 44 LMP There's 52.

04 05 48 54 CDR Got 8 minutes ...

04 05 48 59 LMP Now we can let us take - let it take us there.

04 05 49 03 CDR No, wait; don't do that.

04 05 49 05 LMP Why not?

04 05 49 06 CDR I have to roll.

04 05 49 09 LMP Yes, that's right.

04 05 49 11 CDR In 2 more minutes.

04 05 49 32 LMP Well, I did ... attitude.

04 05 49 37 CDR Yes, you'll have to roll over; well, I guess I might as well do that.

04 05 49 45 LMP Where's your watch? Got your stopwatch?

04 05 49 48 CDR Got it in my pocket.

04 05 50 03 LMP Well, the ... us over, huh?

04 05 50 06 CDR ...

04 05 50 16 CDR And, one thing I'd appreciate if you could - see if you could - find the -

04 05 50 30 LMP What?

04 05 50 34 CDR The map.

04 05 50 36 LMP Yes. Which one do you want? I've got - -

04 05 50 37 CDR ...

04 05 50 40 LMP That it? Where do you want it?

04 05 50 52 LMP Trade you that for a piece of gum. There it is.

04 05 50 59 CDR ..

04 05 51 17 CDR When do we have to get these? Alright, go on.

04 05 51 40	LMP	What do you mean by bringing - bringing CSM trash in here?
04 05 51 42	CDR	Well, that's stuff I had left over in my pocket.
04 05 53 30	CDR	You want?
04 05 53 44	CDR	Screen
04 05 53 53	CDR	You in AUTO?
04 05 53 54	LMP	No, I'm not AUTO; I'll be there in just a minute.
04 05 54 09	CDR	312, it likes.
04 05 54 13	LMP	Well, we ought to proceed on that for a while.
04 05 54 18	CDR	Okay.
04 05 54 27	LMP	These clocks you can't move like you can some. Let me try and get that clock set for PDI 33
04 05 54 38	CMP	updates
04 05 54 47	CDR	Yes, we're keeping busy down here.
04 05 54 52	CMP	Okay.
04 05 55 54	LMP	Can't change this thing, once it gets going; like in the middle of a
04 05 56 00	CDR	You can't?
04 05 56 01	LMP	No.
04 05 56 08	CDR	PGNS MODE CONTROL in AUTO.
04 05 56 34	CDR	Okay. Well, I can the radar antenna.
04 05 56 46	LMP	No, that's the wrong circuit - that's
04 05 56 53	CDR	There's the sun in the COAS.
04 05 56 57	LMP	In the COAS?
04 05 56 59	CDR	In the - I mean, in the reticle.



04 05 5 7 02	LMP	Alright, let me - let me do	my rain dance with the
		DSKY here.	

04 05 57 08 CDR Okay.

04 05 57 09 LMP Got it on?

04 05 57 14 CDR Now I need a VERB 76. I'm right on in pitch.

04 05 57 21 LMP You want a VERB 76? Okay, you got it.

04 05 57 33 CDR Hmm.

04 05 57 40 CDR How are you doing - you going to be about ready to mark?

04 05 57 46 LMP Yes.

04 05 57 55 LMP Say, how about you remembering the number that I read to you; don't have to write it down. Roll right just a little.

04 05 58 08 CDR Just about ready to mark.

04 05 58 10 LMP Go ahead.

04 05 58 12 CDR Oh, this cottonpicking - thought I was.

04 05 58 20 LMP Give me a ... check.

04 05 58 29 LMP Ready?

04 05 58 31 CDR Getting close.

04 05 58 33 LMP Okay.

04 05 58 42 CDR Ready?

04 05 58 43 LMP Yes.

04 05 58 45 CDR MARK it.

04 05 58 46 LMP 124 19, 124 19. Well, it should have been - 124 00.

04 05 59 05 CDR Do another one?

04	05	59	06	LMP	Yes.
04	05	59	12	CDR	Okay. I'm about ready.
04	05	59	21	LMP	Tell me when.
04	05	59	31	CDR	Ready -
04	05	59	33	CDR	MARK it.
014	05	59	34	LMP	Okay. 134 17; KEY RELEASE; PROCEED it should have been - 124 01. One more. Getting closer.
04	06	00	18	LMP	Ready whenever you are.
04	06	00	29	CDR	Stand by. How's our roll?
04	06	00	36	LMP	Okay.
04	06	00	43	CDR	MARK it.
04	06	00	44	LMP	13; KEY RELEASE; PROCEED. 4 13 it should have been - closer yet.
04	06	01.	00	CDR	Okay, Mike, we passed the star check. Foxtrot.
04	06	01	04	CMP	Very good
04	06	01	16	CDR	Very good. Okay?
04	06	01	29	LMP	Alright, let's go to - pitch to 180, 285, and zero.
04	06	01	47	CDR	Okay. We'll
04	06	02	11	CDR	Cottonpicker just won't stay - try it!
04	06	02	16	LMP	Well, wait until we lose that descent stage, man.
04	06	02	19	CDR	We'd better take - a - piece of tape; hold that down.
04	06	02	25	LMP	How about if you get the bottom in the - get the bottom underneath this cover? That help?



04 06 02 34	CDR	Well, it - it's still not; I've had it in the	re
		real good couple of times.	

04 06 03 35	LMP	Well, we'll have to tell them about that. I
		don't know when it - when it went out, because
		we didn't get any light that I saw, did you?

04 06 03 45	CDR	I think	it's just a switch.	I	if it doesn't
		trigger	a light -		

04 06 03 51	CDR	Oh, we're	in PULSE,	and we're not	commanding any
		firing -	_		

04 06 04 12 CDR ...

04	06	04	18	LMP	ENGINE STOP button was reset?
04	06	04	24	CDR	ENGINE STOP button is START, but it is going to be now.
04	06	04	31	LMP	Alright. Window bars; THROTTLE CONTROL to AUTO.
04	06	04	39	CDR	Okay. THROTTLE CONTROL to AUTO.
04	06	04	42	LMP	Alright, TTCA
04	06	04	44	CDR	THROTTLE on MINIMUM.
04	06	04	45	LMP	ENABLE - ENABLE - THROTTLE in MINIMUM. Okay, in 35 minutes, we'll get the BAT feeds ON and
04	06	04	56	CDR	That's the wrong time, right?
04	06	04	57	LMP	No, no, no.
04	06	04	59	CDR	? PDI?
014	06	05	00	LMP	It's - oh - about - probably maybe a second, right here, 32. Okay?
Οħ	06	05	5 09	CDR	Yes, it's about a second off.
OF	06	05	5 13	LMP	If it's fast, I'll stop it; if it isn't, why, forget it.
OI	• 06	5 05	5 50	LMP	You want this one over there?
O	+ 06	5 0	5 51	CDR	I need this out. Burn in 46 minutes.
01	+ 06	5 0	5 57	LMP	You want this one?
O)	4 O6	5 00	6 00	CDR	Yes. I don't - think - it'll be helpful, but I'll stick it here and pull it out if I need it.
O ²	4 00	5 0	6 20	LMP ·	Let's see; we haven't got P20 going yet, have we?
0	4 0	6 0	6 23	CDR	No.
0	4 0	6 0	6 24	IMP	Let's do that. Let's get the RENDEZVOUS RADAR circuit breaker in.



look at the DPS.

04	06	06 2	7 (CDR	Okay.	
04	06	06 3	; 4]	MP	IN.	Might look a
04	06	06 5	1 (CDR	What	do you hear?

04 06 07 00 LMP ... glycol pumps.

04 06 07 03 CDR Alright.

04 06 07 10 CDR Look at that. Oh, that must have been - ...

04 06 07 20 LMP Okay, ascent - tank pressure - temperature's up, changed to - I don't know.

04 06 07 28 CDR DPS's good -

04 06 07 30 LMP Look at all that RCS we got.

04 06 07 35 CDR That's more than we've ever had in the simulator, isn't it?

04 06 07 38 LMP Yes.

04 06 07 51 CDR Got your camera rigged?

04 06 07 54 LMP The other circuit breaker? Camera's all set to go. I hope the others just don't fall out. Got them both in?

04 06 08 01 CDR Yes.

04 06 08 17 LMP Well, let's hope he's in mode 2.

O4 06 08 33 LMP Okay, I'm going to get the ASCENT BATS, ON.
BATTERY 5, ON; looks good. BATTERY 6, ON; that's good.

04 06 09 08 CDR Yes, we've lost it.

04 06 09 14 LMP Well, did it go to mode 2? That's where I want it to go.

04 06 09 22 CDR No - I can't tell.

04 06 09 26 LMP Yes, it's going to mode 2. Hasn't it?

04 06 09 33

CDR



·				
04 06 09 34	LMP	Yes.	There we are.	Beautiful.
04 06 09 38	CDR	Go to	AUTO TRACK?	

Yes.

04 06 09 39 LMP No, not yet - wait until the light goes out. Did that thing want to - Hey, I didn't know that could do that. You don't hear that, huh? (Laughter)

04 06 10 01 LMP Hear that, too, huh?

04 06 10 06 CDR Sounds like wind whipping around the trees.

04 06 10 16 LMP Okay, AUTO TRACK.

04 06 10 32 LMP Okay, we ready to go to P63?

04 06 10 36 CDR Yes.

04 06 11 07 LMP Okay, get a - get a - Need to compare a T time.
09:50. That's right.

04 06 11 25 CDR See that Big Dipper there?

04 06 11 27 LMP That's a big out of plane, but I don't know which way it is.

04 06 11 33 CDR I believe minus - but they were expecting it.

04 06 11 36 LMP Okay, four -

04 06 11 38 CDR That's within 7 ... seconds. Okay?

04 06 11 53 LMP Okay. These should not be in AUTO, right?

04 06 11 57 CDR Yes. Remember that one.

04 06 12 13 LMP 180, 287, 0. Here goes.

04 06 12 46 CMP Give me - -

04 06 12 47 CDR You'll get them before we will.

04 06 12 50 CMP Ready to give them a status report? DOI?



гaų	ge II	2		CONFIDENTIAL	Day
04	06 1	.2 54	LMP	Well, I hope it's on the right page.	
04	06 1	.3 24	LMP	Okay, I'm going to get DESCENT QUANTITY, ON, ON.	••
04	06 1	4 19	CDR	Okay, you want to give it - Okay, we've lost In AUTO now.	it
04	06 1	4 42	LMP	RANGE RATE.	
04	06 1	4 59	CDR	How about that?	
04	06 3	0 47	CDR	VERB 77 and a VERB 62.	
04	06 3:	1 04	LMP	Okay, sequence camera coming on.	
04	06 3:	1 22	CDR	Should be a little	
04	06 3:	1 43	LMP	Roger. I think I've got you on high gain now	<i>Ţ</i> .
04	06 3	L 47	CDR	Okay. Hear anything about that?	
04	06 32	2 02	CDR	Say again the angles, though.	
04	06 32	2 04	LMP	I'll set them in to use them before we yaw around.	
04	06 32	2 15	LMP	Copy.	
04 (06 32	19	CDR	Okay. What else is left to do here?	
04 (06 32	22	LMP	ENGINE ARM, DESCENT. 40 seconds.	
04 (06 32	30	CDR	Is your camera running?	
04 (06 32	31	LMP	Camera's running.	
04 0	6 32	42	LMP	Okay,	
04 0	6 32	46	CDR	Okay, the OVERRIDE at 5 seconds.	
04 0	6 32	54	CDR	DESCENT, ARMED.	
04 0	6 32	58	LMP	ALTITUDE lights, ON? proceed?	

04 06 33 02 CDR Proceed. 1, 0 -

04 06 33 07	CDR	IGNITION. 10 percent.
04 06 33 14	LMP	Just about on time.
04 06 33 18	CDR	You got the OVERRIDES ON?
04 06 33 21	LMP	OVERRIDE is ON. 24. FLASH. THROTTLE, up.
04 06 33 34	CDR	Good. Okay.
04 06 33 42	LMP	PGNS holding.
04 06 33 59	LMP	Okay, we're reading your relay to us, Mike? I'll leave it in SLEW. Relay it to us. See if they got me now; I got good signal strength on SLEW.
04 06 34 21	LMP	Okay, rate of descent looks good.
04 06 34 27	LMP	Roger. Copy.
04 06 34 44	LMP	Copy.
04 06 34 49	CDR	Okay. Coming up on 2 minutes; going good. AGS's good?
04 06 34 57	LMP	AGS and PGNS agree very closely.
04 06 34 59	CDR	RCS is good; no flag. DPS pressure is good. 1 minute.
04 06 35 11	L M P	30 feet per second. Light's on. Altitude's a little high.
04 06 35 21	CDR	Okay, we want a 10. Let's get - You want to get rid of this radar?
04 06 35 30	LMP	Yes
04 06 35 31	CDR	To SLEW?
04 06 35 32	LMP	SLEW.
04 06 35 43	LMP	Houston, I'm getting a little fluctuation in the - AC voltage now. Just the meter, maybe, huh?
04 06 36 03	CDR	Okay, we went by the 3-minute point early. A little off.



04	06	36	11	LMP	Rate of descent looks real good. Altitude - right about on.
04	06	36	16	CDR	Our position checks downrange show us to be a little off. AGS - AGS is showing about 2-feet-per-second greater rate of descent.
04	06	36	34	CDR	MARK.
04	06	36	35	CDR	Show us to be about - Stand by. Maybe have to stop that.
04	06	36	41	LMP	Altitude rate looks right down the groove.
04	06	36	44	CDR	Roger. About 2 seconds off - rolling over.
04	06	36	54	CDR	Okay, now watch that signal strength because -
04	06	36	58	LMP	Yes, I think it's going to drop.
04	06	37	01	CDR	Boy, I tell you, this is much harder to do than it was -
04	06	37	09	LMP	Keep it going.
04	06	37	16	LMP	Houston, before we leave you, the ED BATS are GO at 4 minutes.
04	06	37	28	LMP	Roger.
04	06	37	44	CDR	How you look over there? Okay?
04	06	38	02	LMP	Okay. You got good lockon.
04	06	38	05	CDR	We got a lockon?
04	06	38	06	LMP	Yes. Altitude light's out.
04	06	38	08	CDR	Okay.
04	06 :	38	12	LMP ·	DELTA-H is minus 2900. We got the earth right out our front window.
04	06	38	20	CDR	Sure enough.





04	06	38 22	LMP	Houston, you're looking at our DELTA-H. Program alarm.
04	06	38 29	CDR	1202; 1202.
04	06	38 40	CDR	What is it?
04	06	38 42	LMP	That's in core
04	06	38 46	CDR	Give us a reading on the 1202 program alarm.
04	06	38 57	LMP	Roger. 330. Okay, looks like about 820. Roger. Copy. 6 foot
04	06	39 12	LMP	Same alarm and it appears to come up when we have a 16 68 up.
04	06	39 19	CDR	Were we - were - was it coming down?
04	06	39 22	LMP	Yes, it's coming down beautifully.
04	06	39 26	CDR	Roger; it looks good now.
04	06	39 32	LMP	THROTTLE, DOWN.
04	06	39 33	CDR	THROTTLE, DOWN, on time.
04	06	39 35	LMP	You can feel it in here when the throttle's down; better than the simulator.
04	06	39 46	LMP	AGS and PGNS look real close.
04	06	39 48	CDR	Okay. No flags. RCS is GO; DPS is GO; pressure is - okay.
04	06	40 11	LMP	Okay, I'm still on SLEW, so we may tend to lose as we gradually pitch over; let me try AUTO again now, and see what happens. Okay, looks like it's holding.
04	06	40 25	CDR	Okay. 07:30 coming up. Should be
04	06	40 36	LMP	•••
04	06	40 45	CDR	And I have the window. I have that - view - out the window - Going to



CONFIDENTIAL

04	06	40	56	CDR	Coming up	on	8	minutes.
----	----	----	----	-----	-----------	----	---	----------

04 06 43 05 CDR Okay.

04	06 43	06	LMP	700, 21 down, 33 degrees.
04	06 43	80	CDR	Pretty rocky area.
04	06 43	10	LMP	600 feet, down to 19; 540 feet, down to 30, down to 15.
04	06 43	24	CDR	Okay.
04	06 43	25	LMP	Okay, 400 feet, down to 9, 58 forward.
04	06 43	29	CDR	•••
04	06 43	31	LMP	350 feet, down at 4 - 330 - 6-1/2 down. We're pegged on velocity.
04	06 43	44	LMP	300 feet down, 3-1/2, 47 forward. Coming up - 1 a minute, 1-1/2 down. Moving out.
04	06 43	55	LMP	270.
04	06 43	57	CDR	Okay, how's the fuel?
04	06 43	59	IMP	Wait just a minute.
04	06 44	00	CDR	Okay, Ed, this looks like a good area here.
04	06 44	03	LMP	I got the shadow out there. 250, down at 2-1/2, 19 forward.
04	06 44	11	LMP	Altitude velocity light, 3-1/2 down, 220 feet; 13 forward, 11 forward, coming down nicely. 200 feet
04	06 44	23	CDR	
04	06 44	25	LMP	5-1/2 down, 5-1/2 down.
04	06 44	27	CDR	I got to get
04	06 44	30	LMP	160 feet, 6-1/2 down - 5-1/2 down, 9 forward. Still looks good. 120 feet.
04	06 44	43	LMP	100 feet, 3-1/2 down, 9 forward. 5 percent
04	06 41	50	CDR	Okay.

04 06 44 53	LMP	Okay, 75 feet. And it's looking good; down a half. 6 forward; light's on. 6 - 60 feet down, 2-1/2, 2 forward, 2 forward.
04 06 45 13	LMP	Looks good. 40 feet down, 2-1/2. Picking up some dust. 30 feet, 2-1/2 down - straight down; 4 forward, 4 forward, drifting to the right a little.
04 06 45 26	LMP	20 feet, down a half; drifting forward just a little bit. Good. Okay.
04 06 45 41	CDR	SHUTDOWN.
04 06 45 42	LMP	Okay. ENGINE STOP; ACA out of DETENT.
04 06 45 43	CDR	Out of DETENT.
04 06 45 45	LMP	AUTO MODE CONTROL, both AUTO; DESCENT ENGINE COMMAND OVERRIDE, OFF; ENGINE ARM, OFF; 413 is in.
04 06 45 52	CDR	ENGINE ARM is OFF.
04 06 45 58	CDR	Houston - Tranquility Base here. THE EAGLE HAS LANDED.
04 06 46 14	CDR	Thank you.
04 06 46 17	CDR	Okay. Let's go on. Okay, we're going to be busy for a minute.
04 06 46 23	LMP	Alright, MASTER ARM, ON. Take care of the descent vent.
04 06 46 25	CDR	MASTER ARM coming OFF.
04 06 46 27	LMP	I'll get the pressure vent.
04 06 46 28	CDR	Okay.
04 06 46 36	LMP	Very smooth touchdown.
04 06 46 49	CDR	I didn't hear that vent going
04 06 46 51	LMP	oxidizer.



04	06	46	55	CDR	vent.
04	06	48	12	CMP .	Houston, how do you read Columbia on the high gain?
04	80	32	56	LMP	Okay, Houston. On DESCENT 1, the fuel and oxidizer are reading 10 psi; on DESCENT 2, fuel is reading 10 psi; oxidizer, 11 psi.
04	08	34	02	CDR	Okay, going back to OFF.
04	80	34	40	CDR	is OPEN. Yes,
04	80	34	46	LMP	Alright, we need the -
04	80	34	52	LMP	Houston, Tranquility Base is ready to go through the powerdown and terminate the simulated countdown.
04	80	35	80	CDR	Hope he is, too.
04	80	35	10	LMP	OPEN.
04	08	35	13	CDR	Okay, the operations HEATER circuit breaker is OPEN.
04	08	35	21	LMP	Roger. It's in progress. Anytime, take your helmet off.
04	80	35	45	LMP	Roger. Couldn't have had better treatment from all of you back there.
04	80	40	55	CMP	Houston, Columbia. Copy NOUN 49?
04	08	41	02	CMP	Roger.
04	80	41	44	CMP	Yes, stand by 1, Charlie, for the next
04	80	41	56	CMP ·	Well, the area looks smooth, but I was unable to see them. I just picked out a distinguishable crater nearby and marked on it.
04	80	42	12	CMP	It looks like a nice area, though.
04	08	42	46	CMP	Houston, Columbia. I say again: I did not see them. AUTO optics pointed at a spot very close to the coordinates which you gave me, so I picked



COV JEAL	SEKITLA	\ I
CONFIE	*[[N 1]*	₹ L-•

out a tiny crater in that area and marked on it, so that I'll be able to have repeatable data, but I was still unable to see them.

04 10 36 14 CMP

Houston, Columbia. I'm coming up on my time for the first pass when I may be able to see the LM. Do you have any topographical cue that might help me out here on - AUTO optics is tracking between two craters. One of them, as the LM sees it, would be long at 11 o'clock; the other would be short and behind him at 5 o'clock. They're great big old craters - depressions.

04 10 38 40 CMP

Roger, Houston. Columbia ... up. I kept my eyes glued to the sextant that time, hoping I'd get a flash of reflected light off the IM, but I wasn't able to see any of my scan areas that you suggested.

04 10 39 17 CMP

It's going past now, Bruce, but I scanned that area that you are talking about very closely, and no, I did not see them.

04 10 40 26 CMP

Go ahead.

04 10 40 57 CMP

Stand by 1.

04 10 49 03 CMP

Houston, Columbia. Over.

04 10 49 21 CMP

Houston, Columbia. Over.

04 10 50 09 CMP

Houston, Columbia. Over.

04 10 53 21 CMP

Okay.

04 11 05 13 CMP

Houston, Columbia on the high gain.

04 11 05 23 CMP

Read you loud and clear, Bruce. What's new?

04 11 05 39 CMP

Ready to copy.

04 13 19 44 CMP

Columbia.

04 14 08 54 CMP

Houston, Columbia on the high gain. Over.

04 14 09 01 CMP

I'm reading you loud and clear. How's it going?

04 15 18 29 CMP

Columbia. Roger.



04 15 18 49	CMP	Negative that.
04 16 05 58	CMP	Houston, Columbia on How do you read?
04 16 06 10	CMP	Roger; Columbia OMNI Charlie. How do you read?
04 16 06 34	CMP	Hallelujah.
04 16 06 57	CMP	Roger, understand. You want a option 1 - P52, option 1?
04 16 09 09	CMP	P52.
04 16 14 51	CMP	Roger, Houston. Columbia's reading you.
04 16 15 20	CMP	Roger. Stand by.
04 16 15 46	CMP	Ready to copy.
04 16 17 37	CMP	Houston, Columbia.
04 16 18 07	CMP	Negative, Bruce. Just give me your latitude - longitude over 2, altitude, and the grid squares. Never mind the other; you're broken up.
04 16 18 28	CMP	Well, that is, if you have the new information; otherwise, I'll just use the old numbers.
04 16 18 37	CMP	Okay.
04 16 22 17	CMP	Houston, Columbia. You got the new coordinates?
04 16 22 31	CMP	Roger. Have you got the new coordinates for me?
04 16 23 13	CMP -	Roger. Thank you.
04 16 23 43	CMP	Okay.
04 16 23 56	CMP	Okay. I read back plus 00692, plus 11713, and minus 00144. And you have a grid square for me?
04 16 24 36	CMP	Kilo 0.9 and 6.3. Thank you. One of these grid squares is about as much as you can scan on a single pass.
04 16 25 38	CMP	Roger.

04	16	25	51	CMP	Okay.
----	----	----	----	-----	-------

04 16 35 10 CMP Roger. How's the fuel coming?

04 16 35 29 CMP Roger. Well, I'll continue this maneuver then to roll 82, pitch 218, yaw zero, if that's okay with you, and do a P52 in that attitude. And that'll be a ...

DAY 6

05 03 08 00	CDR	Thank you kindly, Jim.
05 03 08 06	CDR	Glad to have all you big roomful of people looking over our shoulder.
05 03 55 17	CMP	Houston, Columbia on OMNI D, Delta. Over.
05 03 55 33	CMP	Go ahead.
05 04 16 24	LMP	BAT 2 and 4 coming OFF.
05 04 16 29	CDR	Okay, OFF.
05 04 16 43	LMP	DEAD FACE, barber pole. Okay, on 11, DESCENT ECA and DESCENT ECA CONTROL circuit breakers, OPEN. Just the descent.
05 04 16 54	CDR	DESCENT ECA and DESCENT ECA CONTROL, OPEN.
05 04 16 58	LMP	Right. Okay, let's and check the APS card.
05 04 17 03	CDR	Okay.
05 04 17 04	LMP	STABILIZATION CONTROL circuit breakers, all CLOSED.
05 04 17 08	CDR	All except APS - no,
05 04 17 15	LMP	RATE SCALE, 25.
05 04 17 17	CDR	25.
05 04 17 18	LMP	ATT/TRANSLATION, 4 JETS.
05 04 17 19	CDR	4 JETS.
05 04 17 21	LMP	BALANCE COUPLE, ON,
05 04 17 22	CDR.	BALANCE COUPLE, ON.
05 04 17 23	LMP	TTCA, JETS.
05 04 17 24	CDR	Check.
05 04 17 32	LMP	DEADBAND, MINIMUM.



05 04 17 33 CDR MIN.

05 04 17 34 LMP ATT CONTROL, MODE CONTROL.

05 04 17 37 CDR Okay.

05 04 17 38 LMP MODE CONTROL, AUTO.

05 04 17 41 CDR Both AUTO, AUTO.

05 04 17 47 LMP Okay, I'm standing by for 2 minutes to - for the guidance steering in the AGS.

05 04 18 03 CDR ... ON, right?

05 04 18 04 LMP Right.

05 04 18 27 CDR Roger.

05 04 19 24 LMP Got 26.9 ...

05 04 20 03 LMP Roger. Guidance steering in the AGS.

05 04 20 56 LMP Okay, MASTER ARM, ON?

05 04 20 59 CDR MASTER ARM is ON.

05 04 21 14 CDR At 5 seconds, I'm going to get ABORT STAGE and ENGINE ARM. When I get it, proceed.

05 04 21 18 LMP Right.

05 04 21 20 CDR ...

05 04 21 26 LMP ...?

05 04 21 27 CDR Yes.

05 04 21 28 LMP Okay.

05 04 21 31 CDR DSKY blanks.

05 04 21 42 LMP Got that ascent card?

05 04 21 44 CDR This one? Place to put it?

05 04 21 50	LMP	Yes. 9, 8, 7, 6, 5 - ABORT STAGE; ENGINE ARM,
		ASCENT - Proceed.
05 04 22 01	CDR	We're off; look at that stuff go all over the place.
05 04 22 05	LMP	Look at that shadow. Beautiful! 26 - 36 feet per second up
05 04 22 10	CDR	The Eagle is
05 04 22 11	LMP	Be advised of the pitchover
05 04 22 12	CDR	pitching over. BALANCE COUPLE, OFF.
05 04 22 16	LMP	BALANCE COUPLE, OFF. Very quiet ride. There's that sticking out now.
05 04 22 25	CDR	See if you can see the - Cat's Paw.
05 04 22 35	CDR	It's all the way out in front of us in that -
05 04 22 46	LMP	Roger. Can't see it.
05 04 22 52	CDR	Do you see the Cat's Paw?
05 04 22 53	LMP	No.
05 04 23 03	LMP	This might be it.
05 04 23 08	CDR	Roger. Yes, I think it is.
05 04 23 18	LMP	It's a very quiet ride, just a little bit of slow wallowing back and forth - not very much thruster activity.
05 04 23 35	LMP	700, 150 up; beautiful. 9000. PGNS and AGS agree within a foot per second.
05 04 23 58	CDR	Pressures are good.
05 04 24 03	LMP	2 minutes the time; 170 is beautiful, 14 000.
05 04 24 12	LMP	Within a foot per second again, AGS to PGNS.
05 04 24 30	LMP	S-band looks like it's holding good - 1500, 182.



05 04 25 05 CDR Roger.

05 04 25 15 LMP Right on H-dot. Coming up here - -

05 04 25 19 CDR Looks like the velocity is sort of - -

05 04 25 20 LMP -- this is H-DOT MAX now.

05 04 25 21 CDR -- ... right here. Okay.

05 04 25 31 CDR Going right down - going right down U.S. 1.

05 04 26 02 CDR T minus 4 minutes - ... a little fast - we got altitude rate - -

05 04 26 11 LMP Now we got - got Sabine off to our right, now.

05 04 26 28 CDR Coming up on Schmidt here pretty soon, huh?

05 04 26 32 LMP 02:40 to go.

05 04 26 52 CDR Everything's fine.

05 04 26 54 LMP Okay, there's Ritter out there. See him, there it is, right there - and there's Schmidt. Man, that's impressive looking, isn't it?

05 04 27 03 CDR I can't see it. Oh, yes, now I can just get a glimpse.

05 04 27 09 LMP 5 minutes, 33 - G&N, 54 -

05 04 27 15 CDR Looking good here. It's a spectacular ride.

05 04 27 39 LMP ... off to the right.

05 04 27 46 CDR 6 minutes.

05 04 28 00 CDR Looks like ... off a little here.

05 04 28 07 LMP Roger. Good agreement in DELTA-V to go in both AGS and PGNS.

05 04 28 30 CDR ... three ...

05 04 28 33 LMP Alright, 800 to go.

05 04 31 12 LMP

CONFIDENTIAL

05	04	28	36	CDR	Okay.
05	04	28	40	LMP	700 to go. Okay, now open up the main shutoff.
05	04	28	54	LMP	ASCENT FEED's, CLOSED, pressure's holding good; CROSS FEED, ON.
05	04	28	59	CDR	350 to go, right?
05	04	29	00	LMP	350 to go. Stand by on the ENGINE ARM.
05	04	29	11	CDR	Okay, I'm getting ready for ARM, OFF.
05	04	29	13	LMP	Ready?
05	04	29	14	CDR	ARM, OFF.
05	04	29	15	LMP	OFF. 50 -
05	04	29	16	CDR/LMP	SHUTDOWN.
05	04	29	21	LMP	We got 5337.3 and 32.8 feet per second, 60 666.
05	04	29	33	CDR	up?
05	04	29	34	LMP	And we got - we got our residuals.
05	04	29	39	CDR	Okay - take those out, right?
05	04	29	43	LMP	Yes, take -
05	04	29	51	CDR	•••
05	04	30	12	L M P	We're working on it.
05	04	30	39	CDR	I can't check that - residual.
05	04	30	42	LMP	That's good.
05	04	30	52	LMP	Okay, that sounds a little - little on the high side.
				~~~	
05	04	30	57	CDR	Okay.



The AGS has 9.5 - 46.6.

		CONTINUE
05 04 31 25	CDR	Okay.
05 04 31 33	CDR	•••
05 04 31 51	LMP	Roger.
05 04 32 16	LMP	You want to try?
05 04 32 20	CDR	Yes.
05 04 32 23	L <b>M</b> P	Circuit breakers in - or do you want to go to align?
05 04 32 28	CDR	Maybe we'd better get an alignment
05 04 32 31	LMP	Okay
05 04 32 40	CDR	Yes.
05 04 32 52	CDR	Roger, Houston. The Eagle is back in orbit, having left Tranquility Base and leaving behind a replica from our Apollo 11 patch and the olive branch.
05 04 33 24	CDR	We had a lot of help down there.
05 04 33 27	LMP	We're going to have to have our rendezvous radar circuit breakers in anyway to get onto your link.
05 04 33 30	CDR	Yes.
05 04 33 45	LMP	Okay.
05 04 34 05	CDR	Okay.
05 04 34 09	LMP	INVERTER 2, INVERTER 1, circuit breaker open?
05 04 34 11	CDR	I got INVERTER 1.
05 04 34 28	LMP	Close the AOT LAMP circuit breaker -
05 04 34 44	CDR	Going to TRACK here.
05 04 34 50	LMP	Yes.
05 04 34 52	CDR	That right?

05 04 34 53	LMP	Right.
05 04 35 19	CDR	You know, I didn't see a lot of dust in the cock- pit, did you?
05 04 35 22	LMP	No, there was a fair amount. What did you get, 283?
05 04 35 31	CDR	Yes.
05 05 06 58	LMP	•••
05 05 07 08	CDR	Okay.
05 05 07 39	CDR	No. We'll wait until CDH.
05 05 08 17	CDR	Okay, thank you.
05 05 08 37	CDR	Okay.
05 05 09 31	CDR	No, I didn't; go ahead, Mike.
05 05 09 39	CDR	I think we are now, finally, and I think I have you in sight.
05 05 09 57	CDR	We have 51 5.
05 05 10 19	CDR	Well, the ground's got 51 5, and we got 51 5. Yes. First time we've ever agreed on anything.
05 05 10 41	LMP	Want these first?
05 05 10 43	CDR	Not yet.
05 05 10 45	IMP	I don't know why.
05 05 11 17	L <b>M</b> P	I had to turn my S-band off so I could hear him - my S-band switch on the audio panel. Woo-woo!
05 05 11 31	CDR	Yes, that works good.
05 05 11 51	LMP	Not at this point, no.
05 05 12 42	CDR	Okay.
05 05 13 11	LMP	Hey, Mike, how do you read me?



05	05	13	24	LMP	Okay, let's go to B DATA on your command.
05	05	13	59	CMP	Eagle, Columbia.
05	05	14	06	LMP	Loud and clear.
05	05	14	10	LMP	Affirmative; we're at the burn attitude, too.
05	05	15	10	CMP	Eagle, Columbia. When you get a chance, could you give me the - the CSI P76 pad and your NOUN 84 and your NOUN 33?
05	05	15	21	LMP	Yes, we'll do that in a minute.
05	05	15	25	CMP	Alright.
05	05	15	50	LMP	Okay, Mike, you want the burn time and the NOUN 81; is that right?
05	05	16	00	LMP	Okay, the burn time is 125:19:34.7, and the burn is 51.5, zero, and zero.
05	05	16	16	CMP	Okay, I understand. Plus 51.5, zeros, and zeros, and you're using 125:19:34.70. Thank you kindly.
05	05	18	45	CMP	I'm in maneuver attitude, all set to burn if necessary. I've got about 45 miutes to T 45 seconds to T. ig
05	05	18	51	LMP	Okay.
05	05	19	46	LMP	We're burning, Mike.
05	05	21	36	ĹMP	Burn complete, Mike.
05	05	21	39	CMP	Good show.
05	05	22	59	LMP	Okay, Mike, our CDH time is 126:17:45.58. Over.
05	05	23	12	CMP .	Roger; copy. CDH, 126:17:45.58.
05	05	23	21	LMP	Affirmative.
05	05	28	33	CMP	Eagle, Columbia. I have you in an orbit 49.5 by 46.1.
05	05	28	43	LMP	Okay, thank you.



05	05	29	09	CMP	Eagle, Columbia. I'd like to go back to VHF RANGING configuration, please, on your mark.
05	05	29	15	LMP	Roger. On my mark -
05	05	29	17	LMP	MARK, VHF RANGING.
05	05	30	37	IMP	•••
05	05	30	40	CDR	Well, which way did I go?
05	05	30	42	LMP	out of plane.
05	05	30	45	CDR	What?
05	05	30	46	LMP	Did you hear that?
05	05	30	57	LMP	Why you don't hear these 3 - 3500-pound rocket engines when you're sitting on them, I'll never know.
05	05	31	03	CDR	Yes.
05	05	31	80	LMP	structure somehow.
05	05	31	31	LMP	3.5, Neil.
05	05	32	44	LMP	Woo-woos is on VHF B -
05	05	32	48	CDR	B?
05	05	32	50	I <b>M</b> P	Not on A.
05	05	32	58	CDR	(Laughter) That's your story, huh?
05	05	33	25	CDR	That's rugged country.
05	05	34	15	LMP	Yes, that perigee we're on
05	05	34	20	CDR	alright, isn't it?
05	05	34	31	LMP	I got 4 feet forward and I got back 7
05	05	34	38	CDR .	Boy, this water separator sure isn't working worth a durn. Maybe we ought to try the other one water. Oh boy, this thing is just really spitting it.

- 050	<b>-</b> /-			COMBERNIAL
05 0	5 34 !	53	LMP	I sure do; it's been on - yes, we do - it's been on all the time.
05 0	5 35 (	06	CDR	We should see the tracking light now - That's it - Doesn't look but it's not - turned off.
05 0	5 35 3	16	LMP	Okay, let's try and get a Y-dot, or an R-dot, at 30 seconds.
05 0	5 35 3	21	CDR	It'll be the first time we've ever done it.
05 0	5 35	30	LMP	No, let me get COMM.
05 0	5 35	48	<b>LM</b> P	We're really going to be crying.
05 0	5 35	50	CDR	[Simulated crying]
05 0	5 35	54	CDR	My - top thruster over here has got a lot of brown holes in it - in the exit nozzle.
05 0	5 36	05	CDR	See it?
05 0	5 36	06	LMP	Yes.
05 0	5 36	13	LMP	You know, these thrusters aren't used much over here. Well, maybe or something.
05 0	5 36	31	CDR	See it?
05 0	5 36	34	LMP	No.
05 0	5 36	46	LMP	When we get the sun behind us, we might be able to.
05 0	5 37	04	LMP	Hey, I got to recycle. Then after
05 0	5 37	28	LMP	It's all over me.
05 0	5 37	38	LMP	Coming out of that vent back of my neck, isn't it? That where it's coming out?
05 0	5 38	1414	LMP	Give us the CSI state vector - navigation dif- ference - no updating CSI
05 0	5 39	02	LMP	Through AGS.
05 0	5 39	21	LMP	<i>y</i> ·

05	05	39	45	LMP	Thinking about it.
05	05	39	51	CDR	You going to come up with a solution for us?
05	05	40	33	CDR	Range rate?
05	05	40	35	LMP	Range rate.
05	05	40	45	LMP	A lot of trouble having our up.
05	05	41	08	LMP	Range/range rate is
05	05	41	23	LMP	Yaw, damn it!
05	05	42	24	CMP	•••
05	05	42	28	CMP	is up.
05	05	42	30	LMP	125:47:45.58.
05	05	42	42	CMP	•••
05	05	43	17	LMP	feet per second.
05	05	43	19	CDR	Both tanks were pressurized, weren't they?
05	05	43	21	LMP	Yes.
05	05	43	22	CDR	Sure shook them up. I remember that Gene said theirs didn't drop a bit - remember that - when they pressurized? Don't think theirs dropped at all.
05	05	44	37	LMP	Okay.
05	05	44	43	CDR	We're getting minus 2.9.
05	05	44	48	LMP	Going AGS all the way, huh?
05	05	44	50	CDR	Yes, forget it.
05	05	44	54	IMP	Get more tracking if we forget.
05	05	45	01	CDR	No, we'll just - we'll just wait until CDH.
05	05	46	19	CDR	You got a lot of film left in there?



Page	194
------	-----

05 05 46 23 LMP

## CONFIDENTIAL .

Day 6

05 05 46 26	CDR	You could run it some here. Oh, you just - you want to leave some for docking, huh?
		want to reave some for docking, nuit:

05 05 46 50 CDR ... Got that cockpit all cleaned up so that we got places for all our trash, Mike?

05 05 47 02 CMP ...

05 05 47 21 CDR Yes, we got them all over us - look like chimney sweeps.

05 05 47 36 CDR You bet you. Nice to get home.

About half.

05 05 48 06 LMP ... up tracking -

05 05 48 22 LMP Got that?

05 05 48 24 CDR What do you need?

05 05 48 27 LMP That right-angle bracket, the right-angle bracket, need that -

05 05 48 44 CDR It's not over here. Well, that's a good day not to throw in some failures. See if we can run the nominal one time.

05 05 52 58 LMP co₂.

05 05 53 12 CDR I don't think so, Mike, we got to - ...

05 05 53 24 LMP ... want to go to that - ...

05 05 53 26 CMP Stand by for ...

05 05 53 32 CDR Right, that's what we've got.

05 05 53 39 LMP ...

05 07 02 31 CMP Coming up on 1 minute to T. Neil, how's it looking?

05 07 02 36 CDR Pretty good.

05 07 02 41 LMP That last out of plane was in the AGS, not the radar.

05 07 02 45	CMP	Alright.
05 07 03 05	LMP	•••
05 07 03 07	CDR	Okay.
05 07 03 47	CDR	Ready to burn?
05 07 03 48	LMP	Okay.
05 07 03 50	CDR	We're burning.
05 07 04 32	CDR	Okay, that's it.
05 07 04 34	CMP	Burn complete?
05 07 04 35	CDR	Burn's complete. Did you read? Burn's complete.
05 07 04 40	CMP	Thank you.
05 07 04 43	CC	Eagle, Houston. Aft OMNI, LOW BIT RATE, and we'll see you at 127 plus 51.
05 07 05 07	LMP	Okay, 5, huh?
05 07 06 10	CDR	Well - say when Oh, wait a minute.
05 07 06 50	LMP	Chart at 26/7 forward for -
05 07 06 55	CDR	Pretty reasonable.
05 07 06 59	LMP	AGS had these residuals after its completion after the burn.
05 07 07 39	CDR	I can't see you, Michael.
05 07 07 44	CMP	moving in at
05 07 07 50	CDR	Okay. I got good radar; I just can't see you.
05 07 08 03	CMP	•••
05 07 08 49	LMP	Do you think that pressure dropped?
05 07 08 51	CDR	Yes.

## CONFIDENTIAL

Pag	;e :	196			CONFIDENTIAL	Day 6
05	07	08	54	LMP	It doesn't show up in the books. I don' any reason why we don't take them all back. that we've got	t see All
05	07	09	00	CDR	All got data.	
05	07	09	02	LMP	We all got something	
05	07	10	20	LMP	Okay, you try getting it?	
05	07	10	25	CDR	No, I haven't been; do you want me to?	
05	07	10	27	LMP	No, I got to keep the chart.	
05	07	10	58	CDR	can take this update for them.	
05	07	12	00	LMP	On the track about, huh?	
05	07	12	21	LMP	Boy, my shoulders sure hurt.	
05	07	12	23	CDR	Mine are, too.	•
05	07	12	26	LMP	Last night I couldn't get this far from the	• • •
05	07	12	30	CDR	I was the same way.	
05	07	13	00	LMP	Use all the green tape, did you?	
05	07	14	31	CDR	I got it in sight now, Mike.	
05	07	14	34	CMP	••••	
05	07	15	33	LMP	•••	
05	07	15	39	CDR	Okay.	
05	07	16	08	SC	(Yawn)	
05 (	07	16	12	CMP	•••	
05 (	07	16	18	LMP	Yes, so do we.	
05 (	07	16	19	CDR	A hundred and what?	
05 (	07	16	33	CMP	•••	
05 (	07	16	37	LMP	Okay, NOUN 81, minus 0, plus 0.4, plus 0.9.	
0,5 (	07	16	49	CMP	And now, plus 0.4, plus 0.9	,

05	07	16	58	LMP	And 15 minutes after TPI, I've got
05	07	17	03	CMP	•••
05	07	17	35	CDR	M-1.
05	07	17	36	LMP	•••
05	07	17	53	LMP	your burn's a little late.
05	07	18	04	CDR	be burning
05	07	18	12	LMP	Okay, the on? There it is.
05	07	18	28	LMP.	Neil, I guarantee you that the burn is precise, okay?
05	07	18	31	CDR	•••
05	07	18	33	IMP	Good.
05	07	18	39	CMP	good burn
05	07	18	43	CDR	No, it's not going to be late. Maybe 5 seconds.
05	07	19	17	CDR	Burn complete.
05	07	19	19	CMP	Thank you.
05	07	20	13	CDR	Well, it's all over but the docking.
05	07	20	26	CDR	Check the start out there.
05	07	20	32	LMP	Okay.
05	07	20	41	CDR	•••
05	07	20	51	LMP	You still got him?
05	07	20	55	CDR	Yes. I probably won't when the sun gets in my telescope.
05	07	21	06	LMP	hold the
05	07	21	11	CMP	Now I can't see
05	07	21	13	CDR	The what?



05	07	21	14	LMP	Won't	hold	the		
----	----	----	----	-----	-------	------	-----	--	--

05 07 22 58	CDR	Okay, Mike, if there's some data bags around there
		- I may have one or two in my temporary stowage -
		why, we may want them in addition to the other
		regular bags, so we can put some of this data back
		in it.

05	07	23	12	CMP	Tn	the	data	bags?
$\mathbf{v}$	$\sim$ 1			OIT	111	une	uaua	naka:

05 07 23 16	CDR	Yes,	there	are	a	couple	of	different	LM	bags	that
		I le:	ft in [.]	there	e .						•

^{05 07 23 45} CDR Could be.



05 07 23 47	CMP	Alright.
05 07 24 13	CMP	Okay, have a plastic one and a
05 07 24 23	CMP	Bring the back.
05 07 24 40	CDR	I think we'll make it (laughter).
05 07 24 44	LMP	Don't tell that to poor, though (laughter).
05 07 24 47	CMP	•••
05 07 24 56	CDR	We'll see you at
05 07 25 02	CDR	Okay.
05 07 25 31	CDR	One of those two bright spots is bound to be Mike.
05 07 25 36	LMP	How about picking the closest one?
05 07 25 44	CDR	Good idea.
05 07 26 17	LMP	this light?
05 07 26 21	CDR	Is that alright?
05 07 26 37	CDR	Okay, at 49 000 feet, we're supposed to be 65 feet per second - our little old chart says. And our LOS rate's supposed to be about 0.1; it's about point
05 07 26 51	CMP	•••
05 07 26 55	LMP	Okay.
05 07 27 08	CMP	•••
05 07 27 16	CDR	Right - that's
05 07 27 26	LMP	12 on here, right?
05 07 27 29	CDR	Not exactly.
05 07 27 30	LMP	Not exactly?
05 07 27 32	CDR	You're a little less. You're 10 seconds less in About that



					— <del>——</del>
05	07	28	23	CDR	Look's like you're making a high on us, Michael.
05	07	28	27	CMP	Yes,
05	07	29	26	CMP	let me move in just a
05	07	29	31	CDR	No, we aren't that - confident.
05	07	30	80	CDR	?
05	07	30	12	LMP	We've got about 54.
05	07	30	47	CDR	You got to?
05	07	30	49	LMP	Huh?
05	07	30	50	CDR	The?
05	07	30	51	LMP	Yes
05	07	31.	05	CDR	Let's try this midcourse out.
05	07	31	80	LMP	Right. Okay, it's
05	07	31	37	LMP	•••
05	07	31	40	CDR	Is that right, I hope?
05	07	31	42	LMP	Yes.
05	07	31	59	CDR	It should be 70.
05	07	32	25	LMP	Okay, I can see the shape of your vehicle now, Mike.
05	07	32	42	CDR	Oh, yes - got your high gain in sight; your track-ing light - whole vehicle shows. I see that you're pointed at me. Now, you're turning a little bit - great.
05	07	33	39	CMP	•••
05	07	33	49	CMP	Are you burning yet?
05	07	33 :	50	CDR	We're burning.
05	07	33 !	51	CMP	•••



05	07	34	15	LMP	Good enough.
05	07	34	21	CDR	Seems like when you get down to around 110, you just keep chasing him. You put it in - stick it in one axis, and it goes through - out of another, especially when stays about the same.
05	07	34	30	LMP	If it's, it's definite.
05	07	34	43	LMP	Okay, now, let's see; we want to change the DAP - that what we want to do?
05	07	34	48	CDR	Yes.
05	07	34	49	CMP	I need a P76 now, Buzz.
05	07	34	54	LMP	Okay, you got the time for the burn; NOUN 81 was plus 0.1, plus 1.2, plus 0.5.
05	07	35	05	CMP	•••
05	07	35	23	LMP	plus
05	07	35	38	CDR	Okay 45 -
05	07	36	14	CDR	8.2 miles, 40 feet per second.
05	07	36	26	IMP	You can have your place now.
05	07	36	49	CMP	•••
05	07	36	52	CDR	Okay.
05	07	37	01	LMP	Can you see our tracking light, now?
05	07	37	04	CMP	but you're in between my sextant and my COAS.
05	07	38	33	L <b>M</b> P	Where'd you put the?
05	07	38	35	CDR	My what?
05	07	38	36	LMP	Your for
05	07	38	39	CDR	It's in the bottom over
05	07	39	30	CMP	pick me up
05	07	39	33	CDR	I got you.

05	07	39	34	CMP	Okay.	Don't	 other	spacecraft.
					•		 0 01101	ppaccet are.

05 07 41 43 CDR Yes, I guess it'll take us another - 6 minutes or something like that.



05	07	41	47	LMP	Yes.
----	----	----	----	-----	------



05	07	46	43	CMP	That's good. What are you in?
05	07	47	05	LMP	Hope we're not going to get a pitch straight down.
05	07	47	16	CDR	We've got a - pitchdown and then a yaw to do -
05	07	47	55	CMP	•••
05	07	47	59	CDR	Looks good.
05	07	49	06	CMP	I'm sure you're going to get, I'll tell you that.
05	07	49	11	CDR	It flies good, though.
05	07	49	16	CMP	?
05	07	49	50	CDR	Okay, now, if I pitch over, I'm going to be look-ing right into the sun.
05	07	50	00	CMP	•••
05	07	50	09	L <b>M</b> P	Hope you know how to roll.
05	07	50	11	CMP	Yes, I do. I
05	07	50	23	LMP	You want to end up with that window - opposite his right window so you don't want to roll right. Right?
05	07	50	32	CDR	Yes.
05	07	50	34	LMP	The only troulbe is, it's towards - towards 90, isn't it?
05	07	50	56	IMP	You could - you -
05	07	50	58	CDR	If I roll 120 - it'll roll left
05	07	51	06	LMP	90, huh? 60?
05	07	51	21	CDR	Well, why don't I start to roll
05	07	51	24	LMP	Yes, I think if you roll up 60 -



05	07	51	29	CDR	I'll be looking into his left window when I pitch up.
05	07	51	32	LMP	I don't think so. If you did it right now you'd
05	07	51	36	CMP	I got the earth coming up already; it's fantastic!
05	07	51	40	CDR	Okay, you got me.
05	07	52	00	CC	Eagle and Columbia, Houston. Standing by.
05	07	52	05	CDR	Roger; we're stationkeeping.
05	07	52	80	CC .	Roger.
05	07	52	24	LMP	Pitch up pass right up just a little, you got a better view - bottom side move back.
05	07	52	45	CMP	that's right.
05	07	53	. 80	CDR	Okay. I'm getting about into the right attitude, I think
05	07	53	18	LMP	Yes.
05	07	53	21	CDR	That roll's pretty far; I don't know just how much - so that's - Oh, it's going to go BLOCK!
05	07	53	28	LMP	That's it - going to AGS?
05	07	53	32	CDR	Yes, ATT DEADBAND.
05	07	54	11	CDR	Okay, Mike, I'll get - try to get in position here, and then you got it.
05	07	54	18	CMP	Okay.
05	07	54	37	CDR	How does the roll attitude look?
05	07	54	41	CMP	•••
05	07	54	47	CDR	Let's see how the DSKY thinks it looks.
05	07	54	52	CMP	Have you stopped rolling yet?



	•				CONTROLLATION
05	07	54	54	CDR	I'll stop. Matter of fact, I can stop right here, if you like that.
05	07	54	59	CMP	Need a little bit more. That's the way; keep it going. Need a little more That's the way, keep going - go a little bit more - go ahead - go ahead - okay, stop. Okay, I got it now.
05	07	55	27	LMP	You got the in?
05	07	55	36	CDR	Yes. Right there. Okay, 1 -
05	07	55	55	LMP	Well, we might need to at least have a platform
05	07	56	01	CDR	Yes.
05	07	56	27	CMP	Okay, now, Neil, when you feel us contact, you're going to turn seconds, is that right?
05	07	56	33	LMP	That's right.
05	07	56	34	CMP	Okay, Buzz.
05	07	57	12	LMP	We got a platform to make.
05	07	57	13	CDR	Okay.
05	07	5 <b>7</b>	32	CDR	I'm not going to do a thing, Mike; I'm just letting her hold in ATTITUDE HOLD.
05	07	57	38	GWB	Okay.
05	07	<b>57</b> !	<b>5</b> 5	CDR	I think we ought to be at 4 JETS for this, AGS.
05	07	58	04	LMP	HOLD.
05	07	<b>5</b> 8 :	13	CDR	•••
05	07	58	42	CDR	He's about 15 feet out now.
05	07	58	45	LMP	Okay, I'd better try out the radar.
05	07	58 5	52	CDR	Don't you want to beef up that radar?
05	07	58 :	59	LMP	Yes.



(	05	07	59	00	CDR	Good.
!	05	07	59	06	CDR	Ready to pull the circuit breakers?
ı	05	07	59	08	LMP	Okay. You ready?
1	05	07	59	10	CDR	Yes.
ı	05	07	59	12	LMP	They're pulled.
(	05	07	59	14	CDR	He's 10 feet. About 5 feet, I guess.
(	05	07	59	23	CDR	Looks good, Mike.
	05	07	59	35	LMP	Okay, they're pulled.
	05	07	59	39	CDR	Pull it out.
	05	07	59	40	LMP	Okay. Circuit breakers
	05	09	04	08	LMP	Now, here are a couple of bags - and I think it's self-explanatory what goes in them.
	05	09	04	14	CDR	Yes.
	05	09	04	18	LMP	water.
	05	09	04	41	LMP	Now, where are those things?
	05	09	04	44	CDR	They're at the over
	05	09	04	55	LMP	Maybe I could slide out of here
	05	09	05	20	LMP	Hey, Michael, you all tied up there?
	05	09	05	25	CMIP	•••

#### 05 09 05 52 CMP

LMP

05 09 05 27

You intend to keep ...?

lot of weight; now, watch it.

05 09 05 57 CDR

Yes.

05 09 06 14 LMP

That's all your input, are you sure?

Get ready for those million-dollar boxes.

05 09 06 17 CMP

Yes.



05 09 06 18 LMP Okay.

05 09 06 32 LMP Use what?

05 09 06 34 CDR Use lithium hydroxide.

05 09 07 06 CDR That thing still doesn't fit. No, they didn't

fix it.

05 09 07 10 LMP Huh?

05 09 07 11 CDR They didn't fix it. I had thought somebody had

mentioned it, at least.

05 09 07 19 LMP ...

05 09 07 20 CDR What?

05 09 07 21 LMP

05 09 07 24 CDR Get some tape.

05 09 07 26 LMP Yes.

05 09 07 29 CDR Still got some here?

05 09 07 30 LMP Yes.

05 09 07 31 CMP .

05 09 07 35 CDR Okay.

05 09 08 54 CDR Do you want to vacuum off any of those - those

... spills or anything?

05 09 09 07 LMP Well, that's ...

05 09 09 22 CDR Oh, the tape, I guess.

05 09 09 25 LMP Want tape?

05 09 09 26 CDR Yes, please.

05 09 09 27 LMP Here you are.

05 09 10 35 LMP About how many pictures did you take with - the

closeup camera?



05 09 13 26 CMP

05	09	10 39	CDR	I don't know; 30 maybe, 40?
05	09	10 56	<b>LM</b> P	I hope I took the thing apart correctly.
05	09	11 03	CDR	Push the cutter bar down first?
05	09	11 05	LMP	Yes.
05	09	11 07	CDR	It's all right, then.
05	09	11 29	CDR	How are you doing?
05	09	11 32	CMP	Can't hear you.
05	09	11 33	CDR	(Laughter) Well, that stuff can't tell; think of Bobby
05	09	11 42	LMP	Say, you did get a couple of hard ones in there, didn't you?
05	09	11 46	CDR	Yes.
05	09	12 15	LMP	I guess we leave this here or do you want to take it up?
05	09	12 19	CDR	I'd leave that here.
05	09	12 22	IMP	That might be a little hard to explain.
05	09	12 24	CDR	Yes.
05	09	12 42	CMP	Hey, Neil?
05	09	12 43	CDR	Yes?
05	09	12 44	CMP	•••
05	09	12 53	CDR	Okay.
05	09	12 54	CMP	get rid of this
05	09	12 58	CDR	Okay. If you want to have a look at what the moon looks like, you can open that up and look. Don't open the bag, though.



					COMBENIAL
05	09	13	29	CDR	You'd never have guessed, huh? (Laughter)
05	09	14	00	CDR	What did you do with that checklist?
05	09	14	03	LMP	It's back yonder.
05	09	14	05	CDR	What?
05	09	14	07	LMP	It's behind the hatch.
05	09	14	17	CMP	What was that bag?
05	09	14	20	CDR	Contingency sample.
05	09	14	23	CMP	Rock?
05	09	14 :	25	CDR	Yes, there's some rocks in it, too. You can feel them, but you can't see them; they're covered with that - graphite.
05	09	14	39	CMP	compared to -
05	09	14	45	CDR	Looks like powdered graphite to me.
05	09	14	46	LMP	Say, you got a screwdriver, Mike?
05	09	14	48	CMP	Yes.
05	09	14 5	50	LMP	Yes?
05	09	14 5	51	CMP	Yes, I guess I have; just a second.
05	09	14 9	53	CDR	You know, that - that one's just a bunch of trash that we want to take back - LM parts, odds and ends, and it won't stay closed by itself; we'll have to figure something out for it.
05	09	15	16	LMP	Ouch! Alright, here's your checklist.
05	09	16 3	36	LMP	You vacuum all this stuff?

Which?

Gloves, lunar stuff?

05 09 16 41 CDR

05 09 16 42 LMP

05 09 16 46 CDR

					•
05	09	17	05	LMP	Okay. It looks to me like - what we're going to do is vacuum you out and get you out of here. I'll - throw the switches down there.
05	09	17	16	CDR	How about the data bag?
05	09	17	18	LMP	No, I need this bag.
05	09	17	20	CDR	Well, I've got one here. I'll go try to get some more - when I go over. Okay?
05	09	17	26	LMP	Okay. Give me the vacuum tube.
05	09	17	38	CDR	Let me get my back to you first.
05	09	19	02	LMP	Need a PPK.
05	09	19	05	CDR	Huh? I guess they're in here. PPK's?
05	09	19	20	LMP	I guess they're over here.
05	09	19	51	CDR	, you know? (Laughter)
05	09	19	54	LMP	Get your circuit breakers pushed, AUDIO control circuit breakers?
05	09	20	06	CMP	•••
05	09	21	13	CMP	How are you doing?
05	09	21	16	LMP	It's filthy.
05	09	21	18	CMP	Does all this stuff come in here?
05	09	22	09	CDR	Well, I guess that ought to do it.
05	09	22	20	LMP	Okay.
05	09	26	13	CDR	•••
05	09	26	14	LMP	Yes.
05	09	26	15	CDR	•••
05	09	26	17	LMP	Just a minute.
05	09	26	36	IMP	Say, I need some of those data books.

Page	212

Day 6

05 09 27 59	LMP	Where	did	you	put	the	book?	Where d	did you	put	the
		first	one'	? Ir	he:	re?	Okay.		_	-	

05 09 28 28 CDR ...

05 09 28 33 LMP No, we can leave those two here. No, I don't want either of those two. No, I think the others might be -

05 09 28 55 CDR ... we leave these bags here.

05 09 28 59 LMP Okay.

05 09 29 18 LMP Hey, have you been over it, Mike?

05 09 29 21 CMP ... really ...

05 09 29 31 LMP How about calling them and asking them for - if those angles are still good? Right at lock-lock with them?

05 09 29 43 CMP ... last time ...

05 09 29 47 LMP Oh, okay. I'm sorry.

05 11 00 26 CC ...

05 11 00 34 LMP It's not, but I'll get it off.

05 11 00 36 CDR Okay.

05 11 00 41 CC Roger. We were seeing - believe it or not, we were seeing some funnies on the Eagle's rendez-vous radar - -

05 11 00 48 LMP What do you do with it?

05 11 00 49 CC -- and that was the only theory that we had - it looked like it was a good one.

05 11 00 52 LMP . Hey - what do you do with it?

05 11 00 54 CMP Just turn it down to off.

05 11 00 56 LMP This goes off - -

05 11 00 57 CMP No, no, no, no, that's not the one - it's this switch right next to that IMU - -

05	11	01	00	LMP	Oh.
----	----	----	----	-----	-----

05 11 01 01 CMP -- Buzz. Okay, that one, just turn it to - turn it to position 1 - extreme left; that one. There you go. Thank you.

05 11 01 18 LMP I thought you were going to be doing VHF RANGING on the darn thing because we had it set up for - VHF ...

05 11 01 24 CMP I don't know where ... other than that.

05 11 01 31 LMP That was to - -

O5 11 01 35 CMP You ought to check the flight plan, it doesn't mention the (laughter) probe or the drogue. It says I remove my hatch, and then I notify you that you're clear to open your hatch.

05 11 01 49 CMP Huh?

05 11 01 58 LMP Oh, no.

05 11 01 59 CMP So, that's just the contingency.

05 11 02 04 LMP No, negative.

05 11 02 06 CMP That's the contingency.

05 11 02 08 LMP We move the drogue there. ...

05 11 02 11 CMP We've got to reach down and grab that extension handle and all that good stuff.

05 11 02 26 IMP That was alright, we understand.

05 11 02 47 CDR Yes.

05 11 03 09 CMP Damn! My ears hurt from wearing this thing.

05 11 03 15 LMP How are the earpieces - inside ...

05 11 03 22 CMP ...

05 11 03 24 LMP ...

05 11 03 26 CMP Yes, I hate those damn ...



Take 514	(	CONFIDENTIAL Day 6
05 11 03 28	IMP	Yes, they're not
05 11 03 32	CDR	Yes. I believe - Did you hear any noise during - you didn't hear any noise during descent, did you?
05 11 03 38	CMP	•••
05 11 03 39	CDR	How about during lift-off?
05 11 03 41	CMP	•••
05 11 03 46	CMP	How was lift-off? How did lift-off feel?
05 11 03 48	LMP	Well, there was a little - little blast - then we started moving; then we could see all those
05 11 03 56	CMP	were you very stable; I mean, you just sort of floated up or was there a bunch of rattling around?
05 11.04 01	LMP	The floor came up to meet you. I think it multiplied g by it was about - at lift-off - maybe - half a g or two-thirds of a g.
05 11 04 25	CMP	Well, you know, - well, just looking at that one sample, it was - I'm surprised you didn't have a lot more dust. Now you saw dust during descent, I think, around 40 feet, something like that, 30 feet maybe.
05 11 04 38	<b>im</b> P	Yes it was
05 11 04 43	CMP	But it's pattern is such that it sprays out horizontally, and it doesn't really come up and engulf you, huh?
05 11 04 48	LMP	All the stuff looks like very light tan and gray, you know, that's - that's the color of it. When you get right up there to it, when you see it, why that isn't the color at all.
05 11 05 01	CMP	Dark - battleship gray, isn't it?
05 11 05 05	LMP	Maybe not - I don't know
05 11 05 08	CMP	Well, what kind of





-				
05 1	1 05 (	09	LMP	what stuck to the spacecraft, I think you can see afterwards
05 1	1 05	12	CMP	What do you think it is from the - geology stand- point, is it basalt dust?
05 1	1 05	19	CDR	•••
05 1	1 05	21	CMP	Well, do the rocks - do the rocks all look the same? They're different - good, great; I'm glad to hear it.
05 1	1 05	28	LMP	There's really a tremendous -
05 1	1 05	42	LMP	Little sparkly stuff; quite a bit of it all over.
05 1	1 05	46	CMP	I'll be damned; I'm glad - I'm glad it wasn't just
05 1	1 05	48	MS	•••
05 1	1 05	50	LMP	Yes, is that right?
05 1	1 05	59	CMP	Luckily, you were able to get a little bit of everything. I mean, were the rocks - I mean, how did you - did you go around and - just pick up rocks, put them in - in
05 1	.1 06	08	LMP	We were kind of rushed, if that's what you mean.
05 1	1 06	15	CMP	Yes.
05 1	.1 06	24	CDR _.	•••
05 1	.1 06	25	CMP	Great, great. Yes, it's - beautiful. Man, that's beautiful. It doesn't make a dip whether and all that, I mean you know, they mapped the area and all that
05 1	.1 ọ6	38	LMP	Eventually, it does
05 1	.1 06	40	CMP	Huh?
05 1	.1 06	41	LMP .	Well, eventually, it does - it shows the you can see those

Page	216
rage	210

Day 6

05 11 06 54 CME	That's great; fants	astic! That'll keep those geolo-
	gists jumping for ;	years.

05 11 08 32 CDR	I guess the main thing on this stowage is to make
	sure it's reasonable for the g's we'll get during
	TEI and sometime on the way home we can get every-
	thing all squared away for

05 11 08 46	CMP	No, I'm in no rush. Go ahead - go ahead and get
		everything all packed away; I hate to have - a
		couple of suits out. If you want to air it for
		a while, go ahead and get the hose to it, and -
		I'm in no rush. I'll take this thing off after
		you guys are done there.

•	15	77	00	20	CDR		
- (	רו	11	U	ンロ	UDR		

05	11	09	30	CMP	Yes.	Ιs	that	right?	•
----	----	----	----	-----	------	----	------	--------	---

05 11 09 44	CMP You	finally got	: it level,	huh? Wha	t was that t	hing
	that	you said	it was supp	osed to be	concave but	it
	พคร	conver?				

^{05 11 09 50} LMP ...

^{05 11 10 01} IMP ... looking down there ... sure looked like it was convex ... Neil walked back a little later and it was right smack in the middle ... - -



^{05 11 09 53} CMP Yes, yes.

05 1	1 10	29	CMP	But there's all different kinds of rocks, huh, or at least several different kinds? Well, how
05 <b>1</b>	10	32	LMP	
05 ]	11 10	41	CMP	Well, did - when you look - when you're walking around or just looking out the window of the LM, did it appear very homogeneous? Everything sort of the same color and all, or did it look?
05	11 10	56	LMP	•••
05	11 10	58	CMP	It's that dark battleship gray like?
05	11 11	01	LMP	When you looked down sun, it's very tan, very tan.
05	11 11	03	CDR	•••
05	11 <b>1</b> 1	14	CMP	When you looked down sun, it looks almost white, just a reflection from the sun.
05	11 11	21	LMP	Well, as it goes out while on earth it gets in the atmosphere
05	11 11	27	CMP	Yes.
05	11 11	28	LMP	`that might be indicative of why
05	11 11	51	CMP .	Yes.
05	11 12	03	CMP	Neil, when you get a hand, would you push that little goddam valve down to DUMP? Never mind, never mind.
05	11 12	14	CDR	be sure and get the right one
05	11 12	20	CMP	It's the lower valve on the lower panel - lower left; that guy right there. Yes, that guy right there; put him down to DUMP. Dump's easy, fine; set the clock.
05	11 13	80 8	CDR	•••
05	11 13	3 10	LMP	Here's one.
05	11 13	3 12	CMP	for the hoses? Well, check the ends of the

					TO THE PARTY OF TH
05	11	13	22	CMP	Well, why don't you leave the vacuum cleaner; I think you just got now the other one
05	11	13	29	LMP	No, this one's got
05	11	13	31	CDR	Okay. Now the one I got is for my hose over here which doesn't have -
05	1.1	13	55	CMP	How big are the rocks that you just scurried around and picked up with the tongs? Good gravy! Beautiful! Just crack those guys open and get a - you know, virgin interior of them in a vacuum, and they'll have a ball
05	11	14	19	CMP	Hey, the Velcro - the Velcro around them sort of
05	11	14	35	CMP	Huh?
05	11	14	<b>3</b> 7	CDR	I said, this is my field geology
05	11	14	40	CMP	Right.
05	11	14	49	CDR	•••
05	11	15 :	10	CMP	We could move - we could move that bag - it's no big thing, we can move the bag. Don't worry about it; we're going to leave it this way for TEI, right? Might as well.
05	11	15 2	28	CDR	•••
05	11 :	15 :	32	CMP	Good day, I don't know. It's - I tell you, it's not a bad way to live, with that couch in there - I sort of - oh, yes, I agree; we can put two up and one down
05	11 :	15 5	53	LMP	•••
05	11 :	16 (	80	CMP	Yes, we could put the couch up now if you want to do that.
05	11 :	16 :	14	LMP	Okay.
05	11 :	16 ]	15	CMP	Yes. Maybe it - maybe it would make more sense to put the couch up now. Why don't you let me wrestle with the couch before we do anything more to this dawn poor Lushaned has?



to this damn poor L-shaped bag?

05 11 16 26	LMP	•••
05 11 16 29	CMP	Alright. And we're - we're LOS here for a while anyway. 131 -
05 11 16 54	CMP	Here's about where we are, Yes, this is the handiest little thing you've ever seen goes right in the helmet side, won't come out, and you can grab hold of anything you want, and there it is, it won't
05 11 17 08	LMP	(Laughter)
05 11 17 42	SC	(Yawn)
05 11 20 23	CMP	all this little stuff
05 11 21 42	LMP	is this optional - sort of? Huh?
05 11 21 54	CMP	No, optional
05 11 22 11	CMP	No, no, this is - used for the intervalometer?
05 11 22 17	LMP	•••
05 11 24 27	CDR	might have some layers on the wall of that crater. It just occurred to me that - that's got to be the result of of some sort
05 11 28 02	CDR	is looking good.
05 11 28 05	LMP	Think so.
05 11 28 12	CDR	A little more.
05 11 28 26	CMP	You got to do what, Neil?
05 11 29 27	CDR	I don't think it's harder to than it is - at orbital speeds There just isn't any way really of altitude - or the size of this thing.
05 11 29 59	CMP	We're in INERTIAL, aren't we?
05 11 30 10	CDR	No, you want to go to INERTIAL?
05 11 34 35	CMP	I wonder if Neil has made any preparations?



Page :	220	CONFIDE
--------	-----	---------

Day 6

05 11 35 29 CI	R What's	your	altitude?
----------------	----------	------	-----------

05 11 35 34 CMP ...

05 11 35 52 CDR I guess we could put - ... to ...

05 11 37 25 LMP Hey, Neil, I think this - this does have something

05 11 37 30 CDR Alright.

05 11 37 35 LMP ... Now it's on the other side. No, down, down

05 11 39 18 LMP What did you have on ...?

05 11 39 24 CMP No, that side. Yes, it was down to 3. He called 30 seconds at one time.

05 11 39 32 LMP Yes, ...

O5 11 39 38 CMP Yes, he called 60 seconds; then I heard him call 30 seconds.

05 11 40 15 CMP Yes.

05 11 40 16 LMP ... I got it, thank you.

05 11 40 21 CMP Well, it's held under that forward-velocity unit.

05 11 40 46 CMP How's that?

05 11 41 05 CMP With the ..., I don't see how you can -

05 11 41 19 CDR Leaving on your ... in here?

05 11 41 26 CMP I think - you had that same pair on all the time.

05 11 41 57 CDR Is that the ... - sitting there?

05 11 42 05 CMP Yes, here it is.

05 11 42 06 CDR Let me put it down here. Bring it on down. Over here. Put them all in one place.

05 11 42 30 CDR You ready for your underwear? Mike - you ready for your underwear? You ready for your underwear?



05 13 00 09 CDR

Day 6		CONFIDENCE	Page 221
05 11 42 43	CMP	Just a minute; yes.	
05 11 42 54	LMP	put our - LCG.	
05 11 42 59	CDR	Yes.	
05 11 43 10	CMP	Somehow we'll figure a way to	
05 11 45 22	CDR	2 feet per second.	
05 11 45 46	LMP	You didn't maintain that 3-1/2 feet per a down there.	second
05 11 45 51	CDR	(Laughing)	
05 11 45 56	LMP	Well, I hope - I hope they have the data just what we did have at contact when the photographs all the film we got.	
05 11 46 14	CDR	Yes.	•
05 11 46 19	LMP	Well, I really couldn't put the no pithat I'm sure of it, but my light came or hit.	
05 11 47 18	CDR	Yes, that's sure - the way that thing was - the way that thing was working and stay on all the way down - Gees, it was a beauthing.	yed locked
05 11 47 44	CDR	You mean you didn't?	1
05 11 47 53	IMP	Getting all the damn alarms.	
05 11 48 06	LMP	Boy, I thought for a while there that sor those might get a little I'd a program alarm in time for a out of the	reset the
05 12 59 10	CMP	Will that one do?	
05 12 59 48	LMP	Are you staying in this inertial attitude just leave it in REACQ then; it works just a charm.	
05 12 59 55	CMP	Yes, that's right.	

#### CONFIDENTIAL

How about that?

Page 222		CONFIDENTIAL	Day 6
05 13 00 55	CDR	Beautiful.	
05 13 00 59	CMP	405 and 404 - What's the matter with it?	(Laughter)
05 13 01 02	<b>LM</b> P	403 I think we	
05 13 01 09	CMP	alignment, oops, I got 404 again.	
05 13 01 55	CMP	How about that, wise asses! Huh?	
05 13 01 58	LMP	You had a - you had to work though, didn'	t you?
05 13 03 08	CMP	0 ₂ fuel cell's	
05 13 03 17	CDR	This is not dumping.	
05 13 03 19	CMP	I figured that.	
05 13 03 25	CDR	Did you try the other line?	٠
05 13 03 26	CMP	Well - no, I haven't tried a whole number alternatives. In fact, number 1 is not do My guess would be that it's something to this connection in the UCD or something 1 When you try to dump your regular uri It's so goddam smelly, I hate to grab dick around with it, but I guess I got to	umping. do with ike that. ne bag, it and
05 13 03 47	CDR	Not entirely. I think I'd rather stick a	round
05 13 04 40	CDR	•••	
05 13 05 36	LMP	How long does it take to warm up this thi 3 hours?	ng?
05 13 05 38	CMP	•••	•
05 13 05 46	CDR	What state vector is in the LM slot? The	LM?
05 13 05 54	LMP	minus a few feet per second	
05 13 05 59	CDR	Well, we got something in the LM slot	
05 13 06 03	CMP	Well, that's just an old vectors, because did VERB 66, I don't think, after	e I never



05 13 06 32	LMP	We got 22 feet per second. Almost have to be LM - previous to the SEP burn.
05 13 10 11	CDR	Well, when it gets to be light, we got to
05 13 10 19	LMP	Well, we probably ought to TPI.
05 13 10 27	CMP	Yes, the maneuver right amount of
05 13 11 24	CDR	give me a waste bag
05 13 11 31	CMP	Yes, just a lot there.
05 13 12 17	CMP	It was back here.
05 13 12 19	LMP	Yes.
05 13 13 03	CMP	Who took the roll of tape?
05 13 13 08	CDR	Isn't it in its place? Closet?
05 13 13 10	CMP	No, no, it's not in there. It doesn't have that closet anymore. The last I saw it, it was up on the MDC. I gave it - I handed it to one of you guys to -
05 13 13 17	LMP	Yes, I stuck it someplace.
05 13 13 25	CMP	Let's invent a new home for it because that old home is full of that smelly old urine bag.
05 13 13 34	CDR	The floodlight isn't - hasn't even made the bottom of the package warm yet, fellows.
05 13 13 39	<b>LM</b> P	Well, when it goes up there, we'll have to put it up here.
05 13 17 10	CMP	I got the tape - right underneath your couch. Okay?
05 13 17 19	LMP	Alright.
05 13 17 25	CMP	Okay, we need a new home for the tape. Anybody got any good suggestions?
05 13 17 36	CMP	Okay?
05 13 17 39	L <b>M</b> P	Alright.



05 13 33 37	CMP	That was quite a wild gyration for docking.
05 13 33 40	LMP	It was.
05 13 33 42	CMP	Son-of-a-bitching
05 13 33 43	LMP	You did a pretty good
05 13 33 49	CMP	If I'd known how it was going to develop, I wouldn't have gone as far with the bottle as I did. I was in the habit of it, you know, as soon as contact is made, I look at it. It looks okay, I fire the bottle right away.
05 13 33 56	CDR	•••
05 13 33 57	CMP	No, I would.
05 13 33 58	CDR	•••
05 13 33 59	CMP	No, no.
05 13 34 00	CDR	•••
05 13 34 01	CMP	No sooner than I fired that goddamned bottle, than wow; and away we went.
05 13 34 10	LMP	•••
05 13 34 32	CDR	No - they're way down so, I don't know - just
05 13 34 34	CMP	Then, when I fired the bottle, and then, just about all that came since the thing started, I went back to CMC, AUTO, bothering me. And just about that time all those, my God, those flashes I thought they were I thought we were
05 13 35 10	CDR	I mean later on all those
05 13 37 06	LMP	Look at this.
05 13 37 08	CDR	Yes.
05 13 37 09	LMP	Figured nobody could see where we were
05 13 38 08	CMP	Hey, did we decide the back?



		COMBETTIAL
05 13 38 38	CMP	No, the data should go to the log The only good thing there you can say about it is
05 13 38 55	LMP	you guys love them
05 13 39 51	CMP	All that probe and drogue and claptrap works; all that EVA transfer, you can forget about that and all those crazy procedures for taking that probe apart.
05 13 40 12	LMP	At least, we can forget them until the debriefing.
05 13 40 14	CMP	Yes (laughter).
05 13 40 55	LMP	•••
05 13 41 23	CMP	This thing make a great
05 13 42 04	CDR	Picked up the CSM problem.
05 13 42 38	CMP	I've never thought about it.
05 13 42 50	CDR	?
05 13 42 51	CMP	No.
05 13 42 54	LMP	All at once.
05 13 43 19	CDR	None of them.
05 13 44 31	CDR	Yes.
05 13 44 44	CDR	long time.
05 13 44 51	CMP	It's?
05 13 45 34	CDR	You got something?
05 13 45 38	CMP	Yes. Yes, sir. Purring across the deep. Okay.

- 05 14 57 22 CDR
  - Yes. We can get VERB 64 before we come over the hill and see what looks good.

- 05 14 57 28 LMP Okay. LOS.
- 05 14 57 30 CDR Okay. I'm ready to proceed now.

Look at that.



05	14	57	34	LMP	Do	it.
~/		<i></i>	J-7		DO	+0.

^{05 14 58 27} LMP Neil, the handle -

05 14 58 29	CDR	I have it right here.	That durn near has a roll
		in it - it -	

^{05 14 58 38} CMP I'll bet you ... likes this.

05 14 58 42	CDR	No. I don't care about any - Well, if it's annoy-
		ing - let me - I can get it if it is star
		check I don't care about

05 15 00 00	LMP	What's	that	pad	say	about	horizon	on	the	100-degree

^{05 15 00 05} CMP 2 minutes prior, 100-degree line.

#### O5 15 00 25 CDR They're not - they're not parallel? Can you see in the one-eye position?

^{05 15 00 19} CMP Yes, I got double line on the 30, so I can use that as a head position ... look down between them.

Page 228	CONFIDENTIAL	Day 6
05 15 00 30 C	What I'm saying is, on the 30 degree, I panes of glass	have bot
05 15 00 34 14	Yes.	
05 15 00 36 C	and if you line those up then, then eye in the right position for all the o	is your thers?
05 15 00 39 L	Yes.	
05 15 00 40 CI	Okay.	

Day 6

gree, I have both

05 15 00 41 CDR What's the shaft and trunnion number?

05 15 00 45 CMP 1511.

05 15 00 47 CDR What? 1511?

05 15 00 52 CMP 151 - -

05 15 00 54 CDR 1511.

05 15 00 55 CMP We're a long way from being there, Neil; we're rolling over at a very slow rate.

05 15 00 58 CDR Okay.

05 15 01 00 CMP You want an extra ... - we got a lot of gas - -

05 15 01 01 CDR No, no, no.

05 15 01 02 CMP Be happy to zip on around.

05 15 02 16 CMP This thing is taking forever to get around here; we've got 20 minutes to Tig. I think I'll speed it up a bit, if you don't mind.

05 15 02 24 CDR Hey, you got - 1, 0.1, point 1 you mean?

05 15 02 29 CMP Yes.

05 15 02 44 CMP You know, if you hit this hand controller like you do in the simulator, MINIMUM IMPULSE, just bang it, it'll bang over and bang back, and it'll fire two opposing pulses, and you get nothing. You know that?

05	15	02	53	CDR	(Laughter) Yes.
05	15	05	18	CMP	Oh, shit yaw out 14 degrees. Why in the hell didn't I do that? Read that number wrong.
05	15	05	29	CDR	Yes, it should have been 1.4 degrees yaw.
05	15	05	37	LMP	That "1" gets moved over so far.
05	15	05	40	CMP	Yes, the goddam "l" in this computer, you know - trunnion angle, it's there; DELTA-V, it's there; angles, it's there. It's probably over here for something although I can't think for what, but there, there, there, and there, of course - there is four places.
05	5 15	05	55	LMP	Okay, we're there, Neil; by the time you can get down there and get your eyeball out the window
05	5 15	05	59	CDR	Hey, what did you do with those numbers again?
05	5 15	06	01	CMP	Oh, we'll crank them in the computer.
05	5 15	06	03	CDR	Oh, I got them.
05	5 15	06	80	CMP	Questioning the accuracy of the computer?
05	5 15	06	14	CDR	•••
0	5 15	06	23	CMP	Okay, you satisfied with that?
0	5 15	06	24	LMP	ENTER.
0	5 15	06	27	CMP	Give me the numbers.
0	5 15	06	29	CDR	1519, CMC OPTICS ZERO, OFF. VERB 41, NOUN 91.
0	5 15	06	37	CMP	You mean after I went to all this work of crank- ing those numbers in you're going to drive back to zero?
0	5 15	06	43	LMP	We got PROGRAM ALARM and an OPERATOR ERROR.
0	5 15	06	46	MS	(Laughter)
0	5 15	06	47	CMP	Christ. Give me the numbers, 1519 and what?



05 15	06 54	IMP	It won't pass with that number.
05 15	06 58	CDR	1511 - 357.
05 15	07 01	CMP	357, okay.
05 15	07 15	CMP	357 and 1511. There's supposed to be a star there.
05 15	07 26	CDR	That's right, if you put them in - in the right order. That 151.1 is shaft.
05 15	07 36	CMP	Yes. I got a star in the - in the sextant.
05 15	07 38	CDR	Good, it passes. Let's press on.
05 15	07 41	CMP	I'm not suré it's Gienah.
05 15	07 43	CDR	Good. There'll be no way of telling - You got 16 minutes until T. Did it pass?
05 15	07 51	CMP	OPTICS ZERO
05 15	07 52	CDR	OPTICS ZERO and MANUAL. The mode is manual already, isn't it? Okay?
05 15	07 59	LMP	Alright. VERB 37, ENTER; 40, ENTER. Okay.
05 15	08 08	CDR	Okay, BMAG MODE, three, to RATE 2.
05 15	08 13	CMP	BMAG MODE, three, to RATE 2.
05 15	08 15	CDR	SPACECRAFT CONTROL, CMC, AUTO.
05 15	08 19	CMP	CMC, AUTO.
05 15	08 23	CDR	Proceed.
05 15	08 25	CMP	I'll proceed with this
05 15	08 27	LMP	Huh? Don't you like this one? Alright.
05 15	08 33	CMP	Let's not proceed.
05 15	08 35	LMP	Alright. Stand by. Align spacecraft in roll.

Already there.

GDC align.

05 15 08 41 CDR

05 15 08 44	CMP	Okay, that's a good one. One - stand by 1, and I'll get that.
05 15 09 33	CMP	Okay. GDC aligned.
05 15 09 39	LMP	Circuit breakers: STABILIZATION CONTROL, panel 8, CLOSED.
05 15 09 41	CDR	STABILIZATION CONTROL circuit breakers are CLOSED.
05 15 09 52	LMP	Okay. SPS circuit breakers - eight of them, CLOSED. Twelve of them closed.
05 15 09 57	CDR	SPS, 12 of them closed - 2, 4, 6, 8, 10, 12, CLOSED. Okay?
05 15 10 15	CMP	•••
05 15 10 20	CDR	Say again.
05 15 10 22	CMP	I lost my clip.
05 15 10 24	LMP	ATT DEADBAND, MINIMUM.
05 15 10 26	CMP	ATT DEADBAND, MINIMUM.
05 15 10 27	LMP	RATE, LOW.
05 15 10 28	CMP	RATE, LOW.
05 15 10 29	LMP	LIMIT CYCLE, ON.
05 15 10 30	CMP	Okay.
05 15 10 32	LMP	MAN ATT, three - RATE COMMAND.
05 15 10 34	CMP .	MANUAL ATTITUDE, three, to RATE COMMAND. They are.
05 15 10 41	LMP	BMAG MO - BMAG MODE, three, to RATE 2.
05 15 10 46	CMIP	BMAG MODE, three, to RATE 2.
05 15 10 51	LMP	ROTATIONAL CONTROL POWER, DIRECT, two of them, OFF.
05 15 10 53	CMP	Okay; OFF, OFF.

05 15 13 43 CMP

# CONFIDENTIAL

		·
05 15 10 55	LMP	SCS TVC, two, to RATE COMMAND.
05 15 10 59	CMP	RATE COMMAND, RATE COMMAND.
05 15 11 02	LMP	TVC GIMBAL DRIVE, PITCH and YAW, to AUTO.
05 15 11 05	CMP	AUTO, AUTO.
05 15 11 09	LMP	What's the time?
05 15 11 11	CMP	We have 12 minutes to go.
05 15 11 54	CMP	Got the HELIUM VALVES, AUTO and barber pole?
05 15 11 58	LMP	I'll get those.
05 15 12 00	CMP	Okay. I was just wondering if they were on - not questioning your checklist, just out of curiosity.
05 15 12 29	LMP	You going to pitch up after the burn?
05 15 12 33	CMP	Sounds like a good idea; let's look at the moon after the burn. That'll give us high gain, right?
05 15 12 41	LMP	Check.
05 15 12 52	CDR	Okay, 10 minutes until T ig.
05 15 12 55	CMP	Alright.
05 15 13 10	CDR	It's hot in here, isn't it?
05 15 13 17	LMP	boiling any water.
05 15 13 21	CDR	You do it all?
05 15 13 22	LMP .	No. It's not too hot, it's 65.
05 15 13 31	CMP	Those temperatures are deceptive. I don't know where they measure it, but the cold point is -
05 15 13 36	CDR	Okay. Sunrise, now 10 minutes prior to T _{ig} ; I should have the horizon on the 10-degree line, huh?



No, 10 degrees - 2 minutes.

05	15	13	45	CDR	2 minutes; that's more like it, there.
05	15	14	00	CMP	this COAS as far as steering and everything goes, it's hopeless.
05	15	14	09	CDR	•••
05	15	14	12	CMP	I'm graphically reminded of it at this moment. Yes. I see a horizon. It looks like we are going forward (laughter).
05	15	14	26	CDR	Shades of Gemini.
05	15	14	29	CMP	It is most important that we be going forward (laughter).
05	15	14	40	CMP	There's only one really bad mistake you can make there.
05	15	14	50	LMP	Shades of Gemini retrofire, are you sure we're - (laughter) - No, let's see - the motors point this way and the gases escape that way, therefore imparting a thrust that-a-way.
05	15	15	03	CDR	Yes, horizon looks good.
05	15	15	06	LMP	Okay, we got $8-1/2$ to $T_{ig}$ .
05	15	15	28	CMP	Somewhere along the line, I think I'll trim this maneuver just for the hell of it. Would this be a good time to do it, Buzz, at 8 minutes prior? You don't care when I do it, do you?
05	15	15	35	LMP	No, it probably would be after we - when the gimbals are out.
05	15	15	38	CMP ·	Oh, yes, alright. Okay.
05	15	15	47	CDR	Beautiful looking horizon, it's hard to describe.
05	15	15	50	LMP	We can see it if we look through that thing you have.
05	15	15	53	CMP	Where's?
05	15	15	55	IMP	Here or here? God, it has an eerie look to it. It's not a horizon, it's just a band.



05	15	16	03	CMP	You won't be able to see it, Neil,
05	15	16	07	CDR	Which way?
05	15	16	09	CMP	This way. Plus X
05	15	16	14	CDR	It was really eerie when it first came
05	15	16	17	LMP	You got to look through the part of the window that isn't -
05	<b>15</b>	16	20	CDR	Yes. And the way the terminator is, you don't see the whole moon at all, you just see a
05	15	16	24	CMP	I know, I was looking at it upside down for a while.
05	15	16	27	CDR	Yes, and then that scares you, because that says you're going retrograde, right? Well, let's see, if it's upside down, you're going backwards.
05	15	16	33	IMP	Yes.
05	15	16	40	CDR	Okay, it looks good, I'll tell you.
05	15	16	44	CMP	Alright, we're coming up on bus tie time; we've got a little over 6:50 until Tig.
05	15	17	05	CDR	Ready for the bus ties.
05	15	17	07	ÇMP	Yes, sir. Whenever you are; it's about 6 minutes.
05	15	17	10	CDR	ON, verified.
05	15	17	15	CMP	Okay.
05	15	17	16	CDR .	, ON and a half.
05	15	17	22	CMP	Alright.
05	15	17	26	CDR	Okay. TVC SERVO POWER 1 to AC1.
05	15	17	30	CMP	1 to AC1.
05	15	17	32	CDR	2 to AC2.
05	15	17	33	CMP	2 to AC2.



05	15	17	34	CDR	TRANSLATIONAL	CONTROL	POWER,	ON.
----	----	----	----	-----	---------------	---------	--------	-----

05 15 17 36 CMP ON.

05 15 17 38 CDR ROTATION CONTROL POWER, NORMAL, number 2, AC.

05 15 17 41 CMP AC.

05 15 17 44 CDR Arm ROTATION CONTROLLER, number 2.

05 15 17 46 CMP ARMED. So far, so good.

05 15 17 59 CDR Okay. When do you want the gimbal motors on?

05 15 18 01 CMP Oh, at about 5-1/2 minutes.

05 15 18 04 CDR Okay, that's right now.

05 15 18 05 CMP Right now?

05 15 18 06 CDR Yes.

05 15 18 07 CMP Okay.

05 15 18 08 CDR Here comes PITCH 1, ready?

05 15 18 09 CMP No.

05 15 18 10 CDR Wait a minute. Okay. Go.

05 15 18 11. CMP PITCH 1.

05 15 18 12 CDR PITCH 1 -

05 15 18 13 CDR MARK it.

05 15 18 15 CMP . Got it.

05 15 18 16 CDR YAW 1 -

05 15 18 17 CDR MARK it.

05 15 18 18 CMP Got it.

05 15 18 19 CDR Okay. TRANSLATION CONTROLLER, clockwise.

05 15 18 22 CMP Clockwise.

05	15	18	24	CDR	Verify	no	MTVC.

^{05 15 19 24} CMP Yes.



•		
05 15 19 27	LMP	Alright we're coming up on out to your right.
05 15 19 30	CMP	Okay.
05 15 19 33	CDR	Okay, verify MTVC.
05 15 19 36	CMP	Verified.
05 15 19 37	CDR	TRANSLATION CONTROLLER, NEUTRAL.
05 15 19 38	CMP	NEUTRAL.
05 15 19 39	CDR	GPI return to zero, zero.
05 15 19 40	CMP	It does.
05 15 19 41	CDR	ROT CONTROL POWER, NORMAL, number 2, to AC/DC.
05 15 19 44	CMP	AC/DC.
05 15 19 45	CDR	SPACECRAFT CONTROL, CMC.
05 15 19 47	CMP	CMC.
05 15 19 48	LMP	Trim.
05 15 19 49	CMP	We did.
05 15 19 51	CDR	Okay. BMAG MODE, three, to ATT 1/RATE 2.
05 15 19 53	CMP	ATT 1/RATE 2.
05 15 19 55	LMP	ENTER.
05 15 19 56	CMP	ENTER.
05 15 19 58	CDR	Verify CMC.
05 15 19 59	CMP	CMC verified; AUTO verified.
05 15 20 00	LMP	Proceed.
05 15 20 02	CDR	Okay, for the GIMBAL DRIVE. Up, down, zero. Up, down, zero. Okay, standing by for P-AX, OFF, and



the Y-AX, OFF -

Page 238	CONFIDENTIAL Day 6
05 15 20 19 CDR	MARK it.
05 15 20 21 CDR	Good trim.
05 15 20 23 LMP	ROTATIONAL CONTROL POWER, DIRECT, two, MAIN A/MAIN B.
05 15 20 26 CMP	MAIN A/MAIN B.
05 15 20 28 LMP	SPS HELIUM VALVES, two of them, verified AUTO; LIMIT CYCLE, OFF.
05 15 20 34 CMP	Okay, LIMIT CYCLE's OFF.
05 15 20 36 LMP	FDAI SCALE, 50/15.
05 15 20 38 CMP	50/15.
05 15 20 42 LMP	Okay, wait for 2 minutes for DELTA-V THRUST A.
05 15 20 46 CDR	2 minutes to get our horizon check at 10 degrees.
05 15 20 48 LMP	Yes, and - sneaking up on there, looks pretty darn good. Looks like we're darn near right.
05 15 21 10 CDR	Just about midnight in Houston town.
05 15 21 15 CMP	Yes.
05 15 21 16 LMP ·	Okay, coming up on 2 minutes, and this damn horizon check is going to be, would you believe, perfect?
05 15 21 23 CDR	I hope so.
05 15 21 24 LMP	Fantastic. First time we ever got a perfect horizon check. Spent too many hours in the simulator looking for an unreal horizon. Alright, horizon check passes.
05 15 21 37 CMP	Beautiful.
05 15 21 38 LMP	2 minutes
05 15 21 39 CDR	DELTA-V THRUST A
05 15 21 40 CMP	NORMAL.



05	15	21	41	CDR	 - DElaty-A	-	-

		,
05 15 23 23	CMP	Okay. Stand by
05 15 23 24	CDR	valve?
05 15 23 25	CMP	stand by for ullage. Ullage.
05 15 23 28	<b>LM</b> P	Got the ullage.
05 15 23 42	MS	5, 4, 3, 2 -
05 15 23 44	CMP	Burn! A good one. Nice
05 15 23 45	IMP	I got two balls
05 15 23 46	CMP	okay, here comes the other two
05 15 23 47	LMP	barber pole, gray, the other two are on good.
05 15 23 51	CMP	Man, that feels like g, doesn't it?
05 15 23 56	IMP	I caught up - I caught up for a short while, but
05 15 24 03	CMP	pressures are good. Busy in steering, but it's holding right in there.
05 15 24 13	LMP	How is it, Mike?
05 15 24 19	CMP	It's really busy in roll, but it's holding in its deadband. Looks like it's holding instead of plus or minus 5, more like plus or minus 8 - It's possible that we have a roll-thruster problem, but if we have, it's taking it out. No point in worrying about it. Okay, coming up on 1 minute -
05 15 24 44	CMP	MARK it -
05 15 24 45	CMP	1 minute. Chamber pressure's holding right on 100.
05 15 24 46	IMP	time looks good.
05 15 24 48	CMP	Gimbals look good; total attitude looks good. Rates are damped out - a little bit. Still a little busy, light
05 15 25 01	CDR	still ahead.



05	15	25	80	CDR	Should	Ι	be	going	?

05 15 25 11 CMP Follow the needle; follow the needle ... Take it off. Okay. Looking good.

05 15 25 21 LMP This was ... - -

05. 15 25 22 MS ...

05 15 25 24 CMP How's that nitrogen pressure? Okay?

05 15 25 25 CDR Yes.

05 15 25 26 CMP Good.

05 15 25 36 CDR ... pressures are GO.

05 15 25 42 CMP 2 minutes -

05 15 25 43 CMP MARK it -

05 15 25 45 CMP Hits the end of that roll deadband, it really comes crisply back.

O5 15 25 55 CMP Okay, chamber pressure's falling off a little bit; now it's going back up; chamber pressure's oscillating just a tad.

05 15 26 04 CDR 10 seconds left, ... - -

05 15 26 05 CMP We don't care about the chamber pressure, ... watch yourself for - brace yourself - Standing by for ENGINE, OFF.

05 15 26 11 CDR It should be shutdown now.

05 15 26 15 CMP Okay?

05 15 26 16 CDR SHUTDOWN. 4 -

05 15 26 18 LMP ... going to gray and barber pole.

05 15 26 21 CMP Okay?

05 15 26 22 LMP Okay.

05 15 26 23 CMP Let's look at what we got. DELTA-V THRUST A and B are OFF - -



05 15 26 26 LMP A and B are OFF.

05 15 26 27 CMP -- SPS valves, CLOSED?

05 15 26 29 LMP Okay.

05 15 26 30 CMP Stand by for the GIMBAL MOTORS.

05 15 26 31 LMP Okay.

05 15 26 32 LMP PITCH 1, OFF -

05 15 26 34 LMP YAW 1, OFF.

05 15 26 38 CMP Got it.

05 15 26 39 LMP PITCH 2, OFF.

05 15 26 41 CMP Got it.

05 15 26 42 LMP YAW 2, OFF.

05 15 26 44 CMP Got it. TVC SERVO POWER 1 and 2 are OFF?

05 15 26 47 LMP OFF, OFF.

05 15 26 50 CMP MAIN BUS TIE's coming ON - okay.

05 15 26 55 LMP Proceed.

05 15 26 59 CMP Beautiful.

05 15 27 02 CDR X and - 0.2.

05 15 27 06 CMP X and Z, 0.2 -

05 15 27 07 CDR X and Z, good.

05 15 27 08 CMP F. Okay, and Z is down. Okay, then - you want to record those - five balls - -

05 15 27 23 LMP Let me record them - -

05 15 27 24 CMP - five balls, plus 0.0, and I call it 0.8, it was hanging on 0.7 for a while, and it was zeroed and down. I'd give them - it was 0.1 down - plus 0.1. Now it's on zero, shit. Can't read those residuals; they dance all over the place.

					3
05	15	27	40	CDR	Okay, the residuals were 0.1, 3.9, and point
05	15	27	46	LMP	Beautiful burn; SPS, I love you; you are a jewel! Whoosh!
05	15	27	53	CDR	Alright - EMS FUNCTION, OFF.
05 [.]	15	27	54	CMP	EMS FUNCTION
05	15	27	55	CDR	EMS MODE to STANDBY.
05	15	27	57	CMP	STANDBY.
05	15	27	58	CDR	BMAG MODE, three, to RATE 2. DEADBAND, MAX
05	15	28	01	CMP	Three to RATE 2; DEADBAND, MAX
05	15	28	02	LMP	OFF, OFF
05	15	28	03	CDR	Got the burn time to be about 02:30. You in BIT RATE LOW?
05	15	28	08	LMP	02:30 or 02:31
05	15	28	15	CMP	Okay. Let's go. ROTATIONAL CONTROL POWER, DIRECT, two of them, OFF?
05	15	28	23	LMP	OFF, OFF. Good show.
05	15	28	31	CMP	We want to pitch over, I guess. Don't know if it matters much which way.
05	15	28	40	CDR	Oh, probably - up will be the best
05	15	28	44	LMP	Pitch up.
05	15	28	46	CDR	to keep the moon in sight.
05	15	28	49	CMP	Alright, is that ROTATIONAL CONTROL POWER, DIRECT, two of them, OFF?
05	15	28	52	CDR	Yes, I do.
05	15	28	53	CMP	Circuit breakers - SPS PITCH 1, PITCH 2, YAW 1, YAW 2, OPEN?
05	15	28	56	CDR	They're open.



05	15	28	58	CMP	Proceed.
----	----	----	----	-----	----------

^{05 15 29 41} CDR Well, it says change spacecraft weight.


^{05 15 29 52} CDR ...


^{05 15 29 53} CMP ... service module RCS - -

^{05 15 29 55} LMP I've done that. Done that.


^{05 15 29 57} CDR VERB 83.

05 15 29 58	СМР	RCS monitors checked - (Laughter) Okay, here comes Buzz's baby - VERB 83 - de-dum-de-dum-de-dum. Operator error (laughter).
05 15 30 08	LMP	you don't know how to do it.
05 15 30 09	CMP	(Laughter)
05 15 30 13	LMP	Look at that, would you? Look at that.
05 15 30 14	CMP	Isn't that beautiful?
05 15 30 15	CDR	Pretty good.
05 15 30 16	CMP	A thing of beauty is a joy forever.
05 15 30 22	LMP	Alright, now call the VERB 89 in and see which way that
05 15 30 25	CMP	Oh, come on, you're not serious.
05 15 30 45	LMP	know to find out which way the is
05 15 30 49	CMP	Okay.
05 15 30 50	LMP	you were wrong
05 15 31 07	CMP	Okay, we got to visually acquire moon, take pictures, and then you got a P52 to do.
05 15 31 15	CDR	some unknown reason
05 15 31 17	LMP	We haven't got any damned program ready to call up It's the only way you can do it. Supposed to do a VERB 66 and then put numbers apogee and then look at altitude and altitude rate
05 15 31 34	CDR	What are you doing, Mike? What you taking pictures of -
05 15 31 40	CMP	Oh, I don't know. Wasting film, I guess.
05 15 31 43	CDR	You can take some pretty good pictures out of the hatch, here.





05	15	31	L 46	CMP	You're right. This crapping thing set on f:4 or 5.6; that's probably about right.
05	15	31	- 57	LMP	Here's a ring that came from somewhere; I wonder where (singing).
05	15	32	04	CDR	You want to take pictures over here? Go ahead, why don't you just set up that
05	15	32	07	CMP	I'll check window 3.
05	15	32	10	CDR	set up that tape and let it do its thing; it's still got a long way to go for
05	15	32	15	LMP	Alright, now, do we want black and white, color, 250, or 80? I've got all options over here.
05	15	32	19	CDR	Oh, we'll probably want - How many cameras you got?
05	15	32	21	LMP	Let me have a camera. How many cameras?
05	15	32	23	CMP	Well, only one camera, but I've got lenses.
05	15	32	28	LMP	You're a poor
05	15	32	29	CDR	Well, let's take some color, and -
05	15	32	38	CMP	Want the 80, right? On this one?
05	15	32	46	LMP	Yes, I think you want to get
05	15	32	49	CMP	Let me know when I'm in a - in a good attitude to stop this pitch. How about right now?
05	15	32	54	CDR	Stop. What are you doing?
05	15	32	56	CMP	I'm rolling.
05	15	32	58	LMP	What for? What do you want to roll for?
05	15	33	02	CMP	I was off in roll; I'm taking it back to where I should have been. This is a pretty good attitude right here, looks to me -
05	15	33	14	IMP	Alright, I've seen enough of VERB 83, Mike
05	15	33	16	CMP	Here you go.





05 3	L5 3	3 20	LMP	unless you want to call a VERB 89.
05 ]	15 3	3 24	CMP	Not me; I'd rather take pictures.
05 :	15 3	33 32	CDR	What time is AOS?
05 :	15 3	33 35	LMP	Haven't the foggiest.
05	15 3	33 36	CMP	It's 135:34.
05 :	15 3	33 40	CDR	That's right now.
05	15 3	33 42	LMP	Give me a VERB 51.
05	15 3	33 55	CDR	Anybody got any choice greetings they want to make to Houston?
05	15 3	33 58	CMP	No, I - the best burn I've ever seen in my life, I'll tell you. I guess you guys have seen two good ones today.
05	15 3	34 09	LMP	Oh, a couple.
05	15 3	34 11	CMP	Yes, more than two. AOS.
05	15 3	34 34	LMP	Yes, we sure as hell have.
05	15 3	34 38	CDR	Get the burn status.
05	15 3	34 41	LMP	Hey, I hope somebody's getting the picture of the earth coming up.
05	15 :	34 44	CMP	Not quite pitched far enough. Well, maybe I can get it out
05	15	34 53	CDR	I can get around to here.
05	15 :	34 54	CMP	your window.
05	15	34 57	CDR	Upside down; turn the camera upside down; then it'll look right.
	05 1 05 1 05 1 05 05 1 05 05 05 05 05 05 05 05 05 05	05 15 3 05 15 3	05       15       33       24         05       15       33       32         05       15       33       36         05       15       33       40         05       15       33       42         05       15       33       55         05       15       34       09         05       15       34       34         05       15       34       34         05       15       34       34         05       15       34       41         05       15       34       41         05       15       34       53         05       15       34       54         05       15       34       54         05       15       34       54         05       15       34       54	05 15 33 24 CMP 05 15 33 32 CDR 05 15 33 35 IMP 05 15 33 36 CMP 05 15 33 40 CDR 05 15 33 42 IMP 05 15 33 55 CDR 05 15 34 09 IMP 05 15 34 11 CMP 05 15 34 34 IMP 05 15 34 38 CDR 05 15 34 41 IMP 05 15 34 41 CMP 05 15 34 53 CDR 05 15 34 54 CMP

# # #

